Market Operations Report

Rana Mukerji

SENIOR VICE PRESIDENT - MARKET STRUCTURES, NYISO

Business Issues Committee Meeting

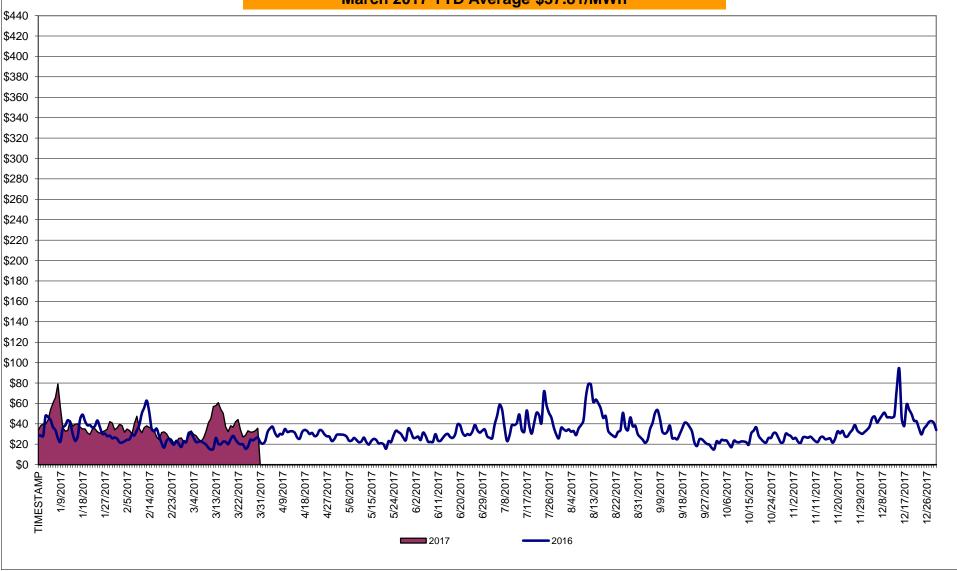
April 12, 2017, Rensselear, NY



Market Performance Highlights March 2017

- LBMP for March is \$34.97/MWh; higher than \$30.95/MWh in February 2017 and \$20.66/MWh in March 2016.
 - Day Ahead and Real Time Load Weighted LBMPs are higher compared to February.
- March 2017 average year-to-date monthly cost of \$37.81/MWh is a 23% increase from \$30.68/MWh in March 2016.
- Average daily sendout is 419 GWh/day in March; higher than 418 GWh/day in February 2017 and 397 GWh/day in March 2016.
- Natural gas prices were higher and distillate prices were lower compared to the previous month.
 - Natural Gas (Transco Z6 NY) was \$3.49/MMBtu, up from \$2.83/MMBtu in February.
 - · Monthly average was driven up by five days of cold weather in March
 - Natural gas prices are up 169.4% year-over-year.
 - Jet Kerosene Gulf Coast was \$10.69/MMBtu, down from \$11.48/MMBtu in February.
 - Ultra Low Sulfur No.2 Diesel NY Harbor was \$10.90/MMBtu, down from \$11.63/MMBtu in February.
 - Distillate prices are up 31% year-over-year.
- Uplift per MWh is higher compared to the previous month.
 - Uplift (not including NYISO cost of operations) is (\$0.46)/MWh; higher than (\$0.54)/MWh in February.
 - Local Reliability Share is \$0.21/MWh, higher than \$0.13/MWh in February.
 - Statewide Share is (\$0.67)/MWh, unchanged from (\$0.67)/MWh in February.
 - TSA \$ per NYC MWh is \$0.00/MWh.
 - Total uplift costs (Schedule 1 components including NYISO Cost of Operations) are higher than February.

Daily NYISO Average Cost/MWh (Energy & Ancillary Services)* 2016 Annual Average \$34.28/MWh March 2016 YTD Average \$30.68/MWh March 2017 YTD Average \$37.81/MWh

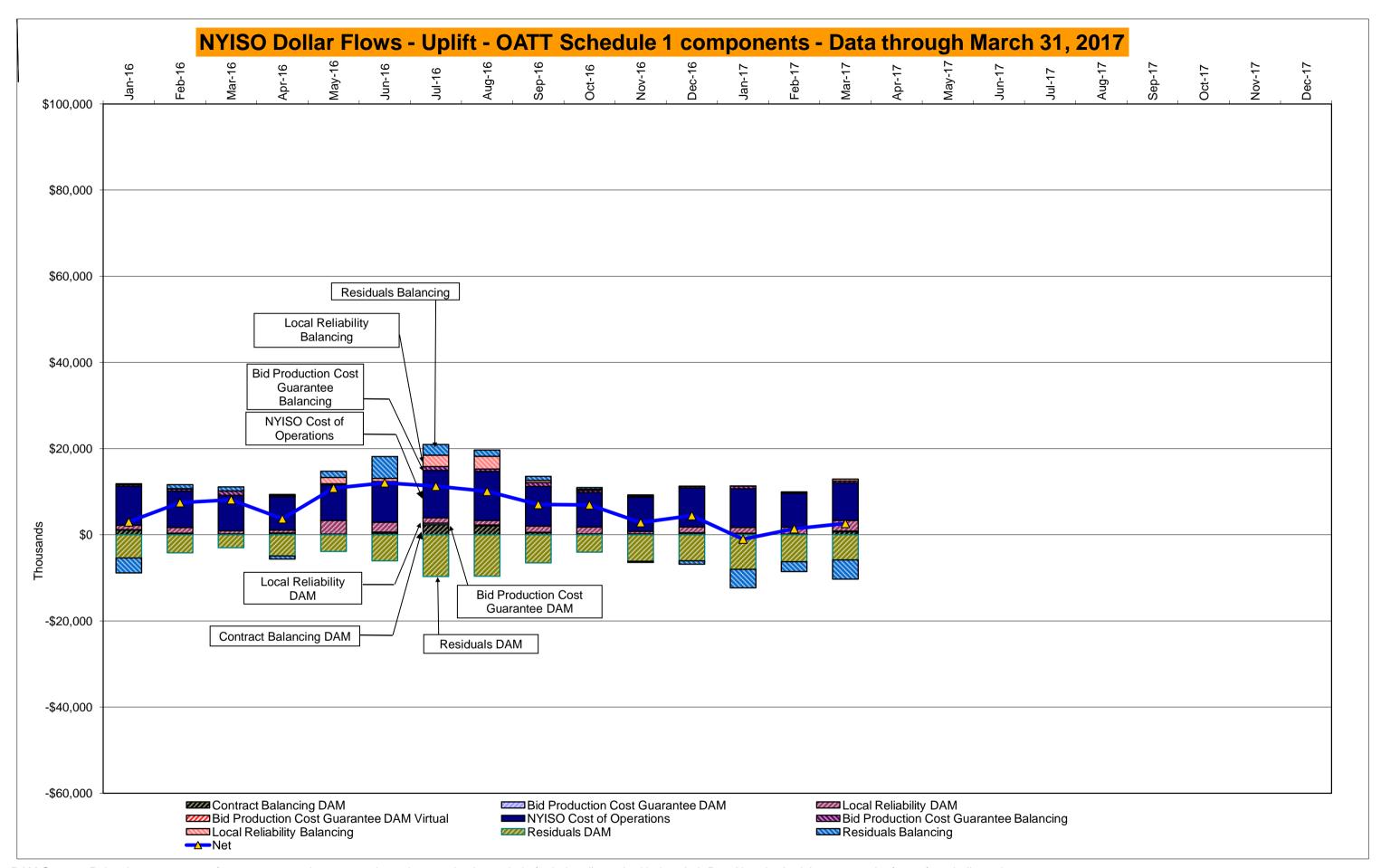


^{*} Excludes ICAP payments.

NYISO Average Cost/MWh (Energy and Ancillary Services) * from the LBMP Customer point of view

2017	January	<u>February</u>	<u>March</u>	April	<u>May</u>	<u>June</u>	luky	<u>August</u>	<u>September</u>	<u>October</u>	November	December
LBMP	<u>January</u> 40.07	30.95	34.97	<u>April</u>	iviay	Julie	<u>July</u>	August	September	<u>October</u>	November	December
NTAC	0.66	1.11	0.86									
Reserve	0.70	0.67	0.30									
Regulation	0.70	0.07	0.74									
NYISO Cost of Operations	0.65	0.12	0.13									
FERC Fee Recovery	0.09	0.03	0.03									
Uplift	(0.73)	(0.54)	(0.46)									
Uplift: Local Reliability Share	0.10	0.13	0.40)									
Uplift: Statewide Share	(0.83)	(0.67)	(0.67)									
Voltage Support and Black Start	0.37	0.37	0.38									
<u> </u>												
Avg Monthly Cost	41.96	33.44	37.38									
Avg YTD Cost	41.96	38.02	37.81									
TSA \$ per NYC MWh	0.00	0.00	0.00									
2016	<u>January</u>	February	<u>March</u>	<u>April</u>	<u>May</u>	<u>June</u>	<u>July</u>	<u>August</u>	<u>September</u>	<u>October</u>	November	<u>December</u>
LBMP	34.29	28.71	20.66	27.96	23.31	27.35	40.01	42.99	30.89	22.33	26.31	43.90
NTAC	0.59	0.78	0.62	1.14	1.10	0.93	0.78	0.54	0.55	0.86	0.79	0.97
Reserve	0.77	0.73	0.73	0.87	0.71	0.59	0.67	0.68	0.69	0.77	0.68	0.63
Regulation	0.12	0.12	0.12	0.12	0.11	0.12	0.10	0.10	0.10	0.15	0.13	0.17
NYISO Cost of Operations	0.64	0.65	0.65	0.64	0.65	0.66	0.65	0.65	0.64	0.64	0.64	0.64
FERC Fee Recovery	0.09	0.10	0.11	0.10	0.09	0.09	0.07	0.06	0.08	0.10	0.10	0.08
Uplift	(0.43)	(0.07)	(0.03)	(0.34)	0.19	0.20	(0.26)	(0.63)	(0.15)	(0.09)	(0.42)	(0.33)
Uplift: Local Reliability Share	0.09	0.11	0.06	0.07	0.35	0.21	0.23	0.22	0.14	0.15	0.07	0.10
Uplift: Statewide Share	(0.52)	(0.18)	(0.09)	(0.41)	(0.16)	(0.01)	(0.49)	(0.86)	(0.29)	(0.24)	(0.49)	(0.43)
Voltage Support and Black Start _	0.35	0.36	0.36	0.35	0.36	0.36	0.36	0.36	0.36	0.36	0.36	0.35
Avg Monthly Cost	36.42	31.37	23.23	30.84	26.52	30.29	42.40	44.75	33.16	25.12	28.61	46.42
Avg YTD Cost	36.42	34.02	30.68	30.71	29.85	29.93	32.32	34.43	34.31	33.54	33.16	34.28
TSA \$ per NYC MWh	0.00	0.00	0.05	0.00	0.00	0.02	0.84	1.64	0.00	0.00	0.00	0.00
2015	<u>January</u>	February	<u>March</u>	<u>April</u>	<u>May</u>	<u>June</u>	<u>July</u>	<u>August</u>	September	<u>October</u>	November	<u>December</u>
LBMP	59.61	114.37	52.09	28.36	32.98	28.20	34.77	33.09	34.40	30.05	24.83	20.91
NTAC	0.32	0.35	0.41	0.64	0.56	0.80	0.54	0.60	0.63	0.53	0.68	1.05
Reserve	0.27	0.37	0.56	0.36	0.38	0.24	0.27	0.20	0.28	0.28	0.47	0.60
Regulation	0.10	0.18	0.11	0.12	0.10	0.13	0.12	0.12	0.10	0.12	0.13	0.13
NYISO Cost of Operations	0.70	0.70	0.70	0.70	0.70	0.70	0.70	0.70	0.70	0.69	0.70	0.69
Uplift	(0.48)	(1.08)	(0.68)	(0.15)	0.26	0.33	0.04	0.03	(0.15)	0.10	0.44	(0.07)
Uplift: Local Reliability Share	0.25	0.33	0.13	0.27	0.30	0.37	0.35	0.36	0.22	0.33	0.20	0.12
Uplift: Statewide Share	(0.73)	(1.41)	(0.81)	(0.42)	(0.05)	(0.04)	(0.30)	(0.33)	(0.37)	(0.23)	0.25	(0.18)
Voltage Support and Black Start _	0.39	0.39	0.39	0.39	0.39	0.39	0.39	0.39	0.39	0.39	0.39	0.38
Avg Monthly Cost	60.91	115.27	53.58	30.41	35.37	30.79	36.84	35.14	36.35	32.18	27.64	23.71
Avg YTD Cost	60.91	87.74	76.64	66.82	60.96	56.02	52.77	50.20	48.59	47.17	45.66	44.10
TSA \$ per NYC MWh	0.00	0.00	0.00	0.00	0.17	0.50	0.07	0.06	0.01	0.00	0.00	0.00

^{*} Excludes ICAP payments. Market Mitigation and Analysis Prepared: 4/7/2017 10:28 AM



DAM Contract Balancing amounts are for payments made to generating units to make them whole for being dispatched below their Day-Ahead schedule, as a result of out-of-merit dispatches.

DAM Bid Production Cost Guarantees for Virtual Transactions are included in the chart and are shown from the inception of Virtual Transactions. These values are small and cannot be identified on the chart.

DAM residuals consist of both energy and loss revenue collections and payments. By design, there is a net over collection of revenues due to the difference between the marginal losses paid to generation and the average losses charged to loads.

NYISO Markets Transactions

Day Ahead Market MWh
DAM LSE Internal LSIMP Energy Sales
DAM External TCLEMP Energy Sales
DAM Bilateral - Inport Non-LBM Market Bilaterals 5% 5% 5% 5% 5% 5% 5% 5
DAM Bilateral - EponyNon-LBMP Market Bilaterals 5% 5% 7% 2% 2% 2% 2% 2% 2% 2
DAM Bilaterial - Lyhener Through Bilaterials 2% 2% 2% 2% 2% 2% 2% 2
Palancing Energy LSE Internal LBMP Energy Sales 256 448 4030 630 630 630 630 648 630 630 648 630 630 648 630 630 648 630 630 648 630 630 648 648 630 648
Balancing Energy Market IMWh
Balancing Energy LSE Internal LBMP Energy Sales
Balancing Energy External To LBMP Energy Sales 64% 39% 44% 44% 84% 12% 84% 12% 84% 12% 84% 12% 84% 12% 84% 12% 84% 12% 84% 12% 84% 12% 84% 12% 84% 12% 84% 12% 84% 12% 84% 12% 84% 12%
Balancing Energy Bilateral - Intornal Bilaterials 15% 8% 12% 12% 12% 13% 12% 13% 12% 13% 12% 13% 1
Balancing Energy Bilateral - Export/Non-LBMP Market Bilaterals 10% 4% 0% 13% 1
Balancing Energy Bilateral - Wheel Through Bilaterals 10% 7% 5.5% 1.3
Balancing Energy Bilateral - Wheel Through Bilaterals 33% 34% 36
Tensactions Summary
LBMP
LBMP
Import Bilaterals
Export Bilaterals 2% 2% 2% 2% 2% 2% 2% 2
Export Bilaterals 2% 2% 2% 2% 2% 2% 2% 2
Wheels Through 2%
Day Ahead Market 101.8% 103.3% 103.8% 3.3% 3.474,812 3.474,812 4.18 4.19 4.18 4.19 5.18
Day Ahead Market 101.8% 103.3% 103.8%
Balancing Energy + -1.8% -3.3% -3.8% Total MWH 13,878,571 12,157,922 13,474,812 Average Daily Energy Sendout/Month GWh 431 418 419 Alia 418 Alia
Total MWH Average Daily Energy Sendout/Month GWh
Average Daily Energy Sendout/Month GWh
Day Ahead Market MWh
Day Ahead Market MWh 14,760,915 13,614,754 13,413,781 12,496,141 12,959,886 14,095,904 16,950,819 17,413,898 14,563,318 13,014,354 12,770,775 14,245,185 DAM LSE Internal LBMP Energy Sales 54% 55% 55% 57% 58% 60% 64% 63% 60% 56% 58% DAM External TC LBMP Energy Sales 4% 2% 1% 5% 2% 1% 1% 3% 3% 2% 2% 3% DAM Bilateral - Internal Bilaterals 34% 34% 35% 28% 31% 30% 28% 27% 30% 33% 32% 32% 31% DAM Bilateral - Importl/Non-LBMP Market Bilaterals 5% 5% 5% 6% 5% 5% 4% 4% 5% 5% 5% DAM Bilateral - Wheel Through Bilaterals 2% 2% 2% 2% 2% 2% 2% 2% 2% 2% 2% 2% 2% 2% 2% 2%
Day Ahead Market MWh 14,760,915 13,614,754 13,413,781 12,496,141 12,959,886 14,050,904 16,950,819 17,413,898 14,563,318 13,014,354 12,770,775 14,245,185 DAM LSE Internal LBMP Energy Sales 54% 55% 55% 57% 58% 60% 64% 63% 60% 56% 58% DAM External TC LBMP Energy Sales 4% 2% 1% 5% 2% 1% 1% 3% 3% 2% 2% 3% DAM Bilateral - Internal Bilaterals 34% 34% 35% 28% 31% 30% 28% 27% 30% 33% 32% 32% 31% DAM Bilateral - Importl/Non-LBMP Market Bilaterals 5% 5% 5% 6% 5% 5% 4% 4% 5% 5% 5% DAM Bilateral - Wheel Through Bilaterals 2% 2% 2% 2% 2% 2% 2% 2% 2% 2% 2% 2% 2% 2% 2% 2%
DAM LSE Internal LBMP Energy Sales 54% 55% 55% 57% 58% 60% 64% 63% 60% 56% 56% 58% DAM External TC LBMP Energy Sales 4% 2% 1% 5% 2% 1% 1% 3% 3% 2% 2% 3% DAM Bilateral - Internal Bilaterals 34% 34% 35% 28% 31% 30% 28% 27% 30% 33% 32% 31% DAM Bilateral - Importl/Non-LBMP Market Bilaterals 5% 5% 5% 6% 5% 5% 4% 4% 5% 5% 5% DAM Bilateral - Export/Non-LBMP Market Bilaterals 2% 1% 2% 2% 2% 2% 1% 1% 1% 2%
DAM External TC LBMP Energy Sales 4% 2% 1% 5% 2% 1% 1% 3% 3% 2% 2% 3% DAM Bilateral - Internal Bilaterals 34% 34% 35% 28% 31% 30% 28% 27% 30% 33% 32% 31% DAM Bilateral - ImportI/Non-LBMP Market Bilaterals 5% 5% 5% 6% 5% 5% 4% 4% 5% 5% 5% DAM Bilateral - Export/Non-LBMP Market Bilaterals 2% 1% 2% 2% 2% 2% 1% 1% 1% 2% 2% 2% DAM Bilateral - Wheel Through Bilaterals 2% <t< td=""></t<>
DAM Bilateral - Internal Bilaterals 34% 34% 35% 28% 31% 30% 28% 27% 30% 33% 32% 31% DAM Bilateral - ImportI/Non-LBMP Market Bilaterals 5% 5% 5% 6% 5% 5% 4% 4% 4% 5% 5% 5% DAM Bilateral - Export/Non-LBMP Market Bilaterals 2% 1% 2% 2% 2% 2% 1% 1% 1% 2% 2% DAM Bilateral - Wheel Through Bilaterals 2% 24,316 -250,802 <t< td=""></t<>
DAM Bilateral - Internal Bilaterals 34% 34% 35% 28% 31% 30% 28% 27% 30% 33% 32% 31% DAM Bilateral - ImportI/Non-LBMP Market Bilaterals 5% 5% 5% 6% 5% 5% 4% 4% 4% 5% 5% 5% DAM Bilateral - Export/Non-LBMP Market Bilaterals 2% 1% 2% 2% 2% 2% 1% 1% 1% 2% 2% DAM Bilateral - Wheel Through Bilaterals 2%
DAM Bilateral - Export/Non-LBMP Market Bilaterals 2% 1% 2% 2% 2% 2% 2% 1% 1% 1% 1% 2% 2% 2% DAM Bilateral - Wheel Through Bilaterals 2%<
DAM Bilateral - Export/Non-LBMP Market Bilaterals 2% 1% 2% 2% 2% 2% 1% 1% 1% 1% 2% 2% 2% DAM Bilateral - Wheel Through Bilaterals 2% 3% 2% Balancing Energy Market MWh -522,919 -580,900 -741,701 -303,313 -180,848 -143,015 -86,025 224,316 -250,802 -477,109 -394,575 -127,836 Balancing Energy LSE Internal LBMP Energy Sales -125% -114% -118% -76% -147% -203% -347% 42% -139% -111% -102% -269%
DAM Bilateral - Wheel Through Bilaterals 2% 24,316 -250,802 -477,109 -394,575 -127,836 Balancing Energy LSE Internal LBMP Energy Sales -125% -114% -118% -76% -147% -203% -347% 42% -139% -111% -102% -269%
Balancing Energy Market MWh -522,919 -580,900 -741,701 -303,313 -180,848 -143,015 -86,025 224,316 -250,802 -477,109 -394,575 -127,836 Balancing Energy LSE Internal LBMP Energy Sales -125% -114% -118% -76% -147% -203% -347% 42% -139% -111% -102% -269%
Balancing Energy LSE Internal LBMP Energy Sales -125% -114% -118% -76% -147% -203% -347% 42% -139% -111% -102% -269%
· · ·
Balancing Energy Bilateral - Internal Bilaterals 19% 9% 4% 8% 27% 47% 62% 28% 18% 6% 9% 65%
Balancing Energy Bilateral - Importi/Non-LBMP Market Bilaterals 0% 0% 0% 0% 0% 0% 0% 0% 0% 0% 0% 0% 0%
Balancing Energy Bilateral - Export/Non-LBMP Market Bilaterals 6% 5% 3% 5% 7% 10% 15% 5% 5% 4% 6% 27%
Balancing Energy Bilateral - Export Non-EBMF Market Bilaterals -12% -3% -3% -3% -3% -3% -3% -3% -3% -3% -3
LVANAAALANA NIIMMAVI
Transactions Summary
LBMP 56% 56% 54% 62% 59% 61% 65% 66% 62% 57% 57% 60%
LBMP 56% 56% 54% 62% 59% 61% 65% 66% 62% 57% 57% 60% Internal Bilaterals 36% 36% 37% 29% 32% 31% 28% 27% 30% 35% 34% 32%
LBMP 56% 56% 54% 62% 59% 61% 65% 66% 62% 57% 57% 60% Internal Bilaterals 36% 36% 37% 29% 32% 31% 28% 27% 30% 35% 34% 32% Import Bilaterals 5% 5% 6% 5% 5% 4% 4% 5% 5% 6% 5%
LBMP 56% 56% 54% 62% 59% 61% 65% 66% 62% 57% 57% 60% Internal Bilaterals 36% 36% 37% 29% 32% 31% 28% 27% 30% 35% 34% 32% Import Bilaterals 5% 5% 6% 5% 5% 4% 4% 5% 5% 6% 5% Export Bilaterals 2% 2% 2% 2% 1% 1% 1% 1% 2% 2% 2%
LBMP 56% 56% 56% 54% 62% 59% 61% 65% 66% 62% 57% 57% 60% Internal Bilaterals 36% 36% 37% 29% 32% 31% 28% 27% 30% 35% 34% 32% Import Bilaterals 5% 5% 6% 6% 5% 5% 4% 4% 5% 5% 6% 5% Export Bilaterals 2% 2% 2% 2% 2% 1% 1% 1% 2% 2% 2% Wheels Through 1% 1% 1% 1% 1% 1% 2% 2% 2% 2% 1% 1% 1% 2% 2% 2% 2% 1% 1% 1% 2% 2% 2% 2% 1% 1% 1% 2% 2% 2% 2% 1% 1% 1% 2% 2% 2% 2% 1% 1% 1
LBMP 56% 56% 56% 54% 62% 59% 61% 65% 66% 62% 57% 57% 60% Internal Bilaterals 36% 36% 37% 29% 32% 31% 28% 27% 30% 35% 34% 32% Import Bilaterals 5% 5% 6% 6% 5% 5% 4% 4% 5% 5% 6% 5% Export Bilaterals 2% 2% 2% 2% 2% 1% 1% 1% 2% 2% Wheels Through 1% 1% 1% 1% 1% 1% 2% 2% 2% 1% 1% 2% 1% 2% 2% 1% 1% 2% 1% 2% 2% 2% 2% 1% 1% 2% 1% 2% 2% 1% 1% 1% 2% 2% 2% 2% 1% 1% 1% 2% 2% 2
LBMP 56% 56% 56% 54% 62% 59% 61% 65% 66% 62% 57% 57% 60% Internal Bilaterals 36% 36% 37% 29% 32% 31% 28% 27% 30% 35% 34% 32% Import Bilaterals 5% 5% 6% 6% 5% 5% 4% 4% 5% 5% 6% 5% Export Bilaterals 2% 2% 2% 2% 2% 1% 1% 1% 1% 2% 2% 2% Wheels Through 1% 1% 1% 1% 1% 1% 2% 2% 2% 2% 1% 1% 1% 2% 2% 2% 2% 1% 1% 1% 2% 2% 2% 2% 1% 1% 1% 2% 2% 2% 1% 1% 1% 2% 2% 2% 2% 1% 1% 1
LBMP 56% 56% 56% 54% 62% 59% 61% 65% 66% 62% 57% 57% 60% Internal Bilaterals 36% 36% 36% 37% 29% 32% 31% 28% 27% 30% 35% 34% 32% Import Bilaterals 5% 5% 6% 6% 5% 5% 4% 4% 5% 5% 6% 5% Export Bilaterals 2% 2% 2% 2% 1% 1% 1% 1% 2% 2% 2% Wheels Through 1% 1% 1% 1% 1% 1% 1% 2% 2% 2% 1% 1% 1% 2% 2% 2% 1% 1% 1% 2% 2% 2% 1% 1% 1% 2% 2% 2% 1% 1% 1% 1% 2% 2% 2% 1% 1% 1% 2%
LBMP 56% 56% 56% 54% 62% 59% 61% 65% 66% 62% 57% 57% 60% Internal Bilaterals 36% 36% 37% 29% 32% 31% 28% 27% 30% 35% 34% 32% Import Bilaterals 5% 5% 6% 6% 5% 5% 4% 4% 5% 5% 6% 5% Export Bilaterals 2% 2% 2% 2% 2% 1% 1% 1% 1% 2% 2% 2% Wheels Through 1% 1% 1% 1% 1% 1% 2% 2% 2% 2% 1% 1% 1% 2% 2% 2% 2% 1% 1% 1% 2% 2% 2% 2% 1% 1% 1% 2% 2% 2% 1% 1% 1% 2% 2% 2% 2% 1% 1% 1

⁺ Balancing Energy: Load(MW) purchased at Real Time LBMP.

Notes: Percent totals may not equal 100% due to rounding.
Virtual Transactions are not reflected in this chart.

^{*} The signs for the detail section intuitively reflect the direction of power flow eliminating the use of double negatives when Balancing Energy is negative.

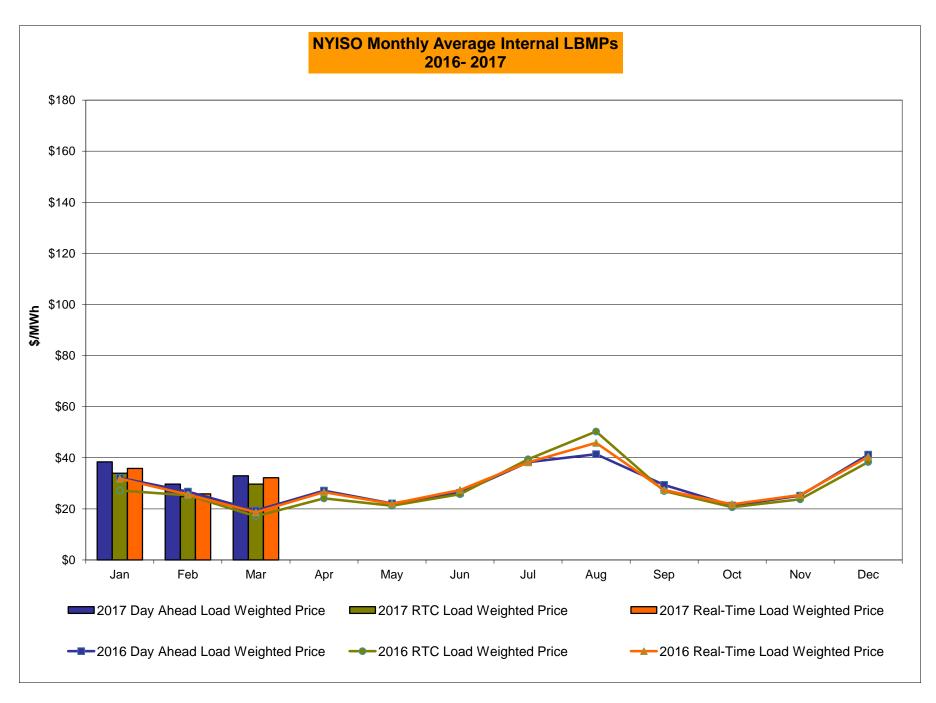
NYISO Markets 2017 Energy Statistics

	<u>January</u>	<u>February</u>	<u>March</u>	<u>April</u>	<u>May</u>	<u>June</u>	<u>July</u>	August September	October November December
DAY AHEAD LBMP									
Price *	\$37.22	\$28.84	\$32.04						
Standard Deviation	\$13.20	\$7.97	\$11.95						
Load Weighted Price **	\$38.42	\$29.66	\$32.96						
RTC LBMP									
Price *	\$32.87	\$24.09	\$28.86						
Standard Deviation	\$14.57	\$9.52	\$13.70						
Load Weighted Price **	\$33.96	\$24.81	\$29.67						
REAL TIME LBMP									
Price *	\$34.61	\$25.14	\$31.21						
Standard Deviation	\$18.20	\$14.21	\$25.02						
Load Weighted Price **	\$35.80	\$25.84	\$32.21						
Average Daily Energy Sendout/Month GWh	431	418	419						

NYISO Markets 2016 Energy Statistics

DAY AHEAD LBMP	<u>January</u>	<u>February</u>	March	<u>April</u>	May	<u>June</u>	<u>July</u>	August S	<u>September</u>	October	November [<u>December</u>
Price *	\$31.01	\$25.76	\$18.63	\$26.39	\$21.07	\$24.83	\$35.24	\$38.25	\$27.15	\$20.37	\$24.35	\$39.83
Standard Deviation Load Weighted Price **	\$10.86 \$32.13	\$12.46 \$26.75	\$6.99 \$19.37	\$6.95 \$27.14	\$7.04 \$22.12	\$9.21 \$26.30	\$18.37 \$38.29	\$20.59 \$41.41	\$13.55 \$29.38	\$7.48 \$21.29	\$7.32 \$25.15	\$15.08 \$41.22
RTC LBMP	·		·	•	•	·		•	·	·	•	·
Price *	\$26.12	\$24.10	\$16.41	\$23.41	\$19.96	\$24.29	\$36.22	\$45.03	\$24.70	\$19.76	\$23.02	\$37.08
Standard Deviation Load Weighted Price **	\$16.06 \$27.16	\$17.89 \$25.29	\$11.32 \$17.11	\$9.09 \$24.10	\$11.44 \$21.23	\$16.58 \$25.73	\$38.04 \$39.42	\$70.57 \$50.28	\$17.46 \$26.97	\$8.96 \$20.64	\$9.49 \$23.73	\$16.72 \$38.35
G	Ψ27.10	Ψ20.20	Ψιν.ιι	Ψ24.10	Ψ21.20	Ψ20.70	ψ00.42	ψ00.20	Ψ20.01	Ψ20.04	Ψ20.70	ψου.σο
REAL TIME LBMP Price *	\$30.15	\$24.28	\$17.84	\$25.71	\$20.67	\$25.87	\$34.40	\$40.87	\$24.90	\$20.91	\$24.72	\$39.00
Standard Deviation	\$60.09	\$18.19	\$15.06	\$16.59	\$12.84	\$19.27	\$38.56	\$52.85	\$20.70	\$12.15	\$12.71	\$20.92
Load Weighted Price **	\$31.80	\$25.61	\$18.64	\$26.57	\$21.99	\$27.39	\$38.20	\$45.82	\$27.38	\$21.81	\$25.45	\$40.42
Average Daily Energy Sendout/Month GWh	439	436	397	385	397	456	532	548	458	391	398	433

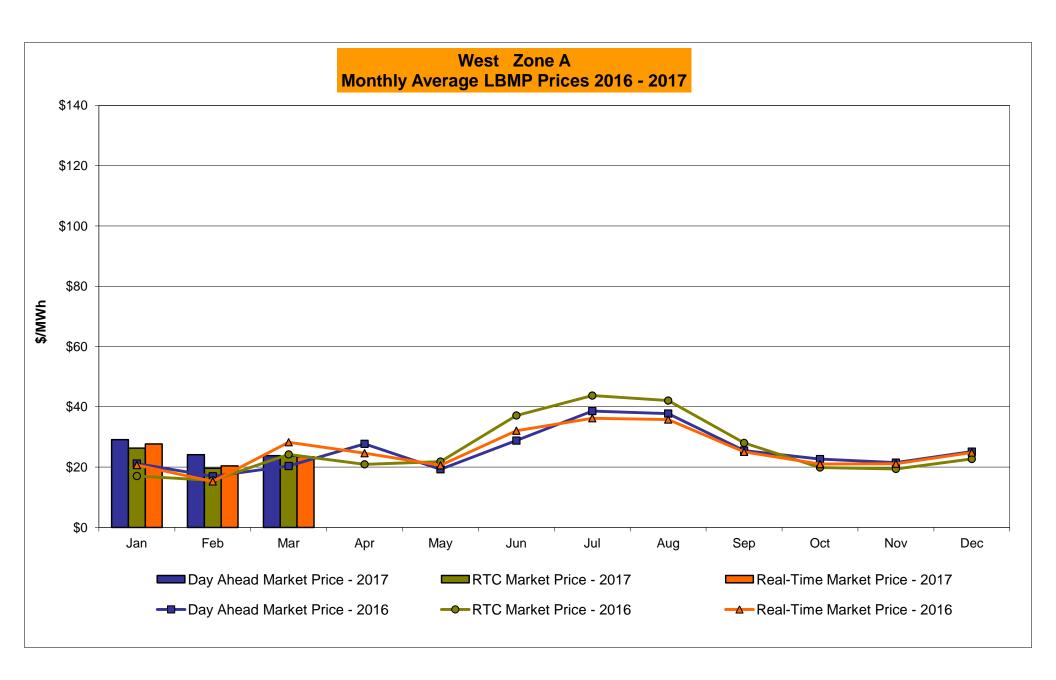
^{*} Average zonal load weighted prices.
** Average zonal load weighted prices, load weighted in each hour.

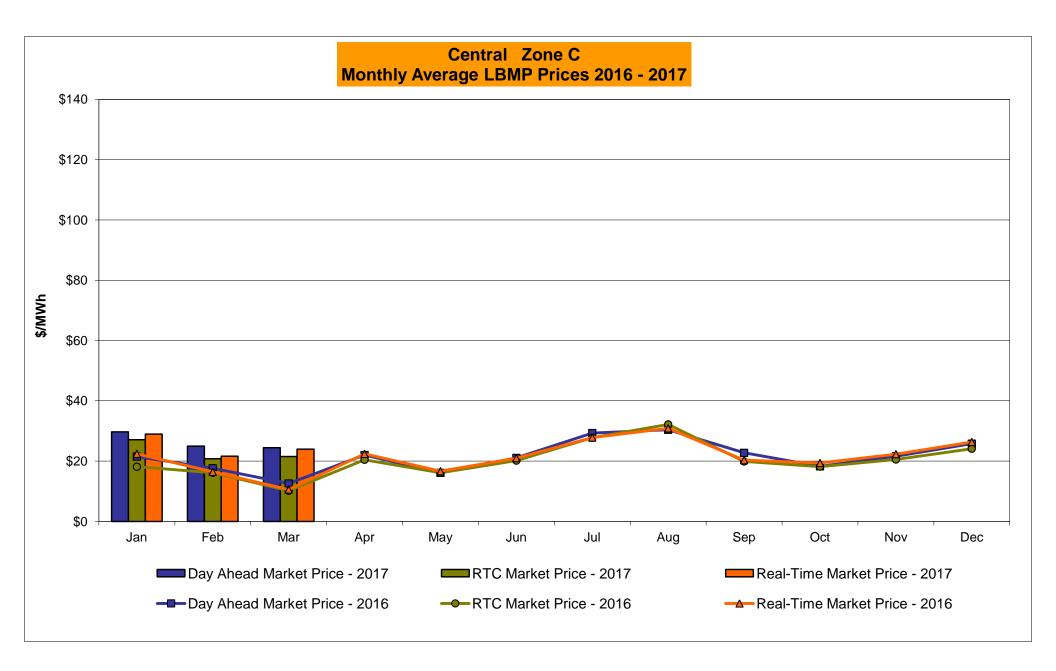


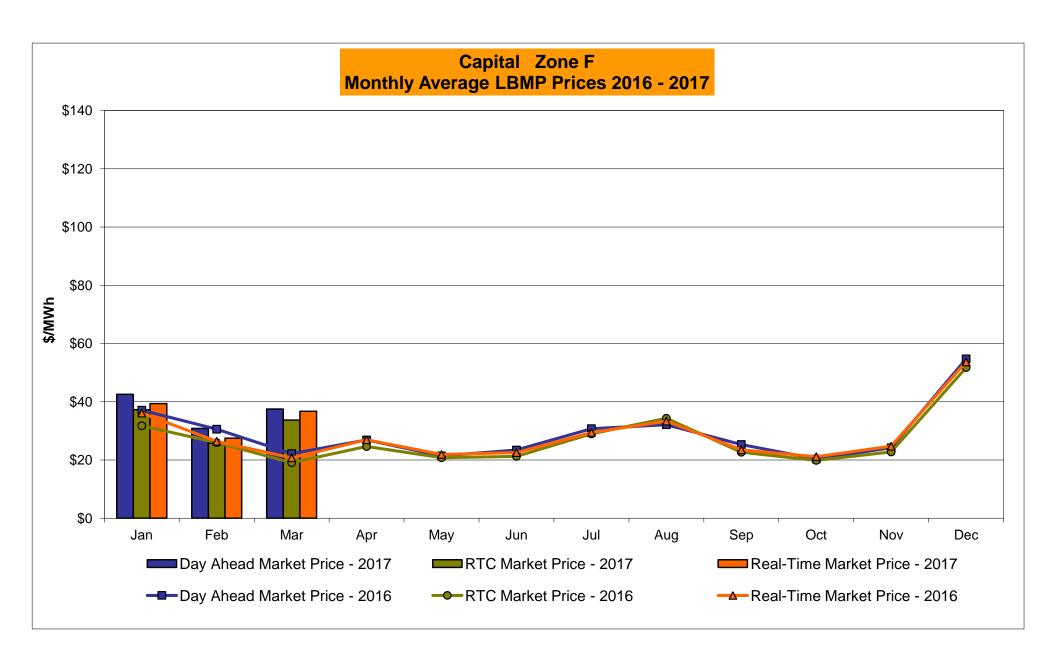
March 2017 Zonal LBMP Statistics for NYISO (\$/MWh)

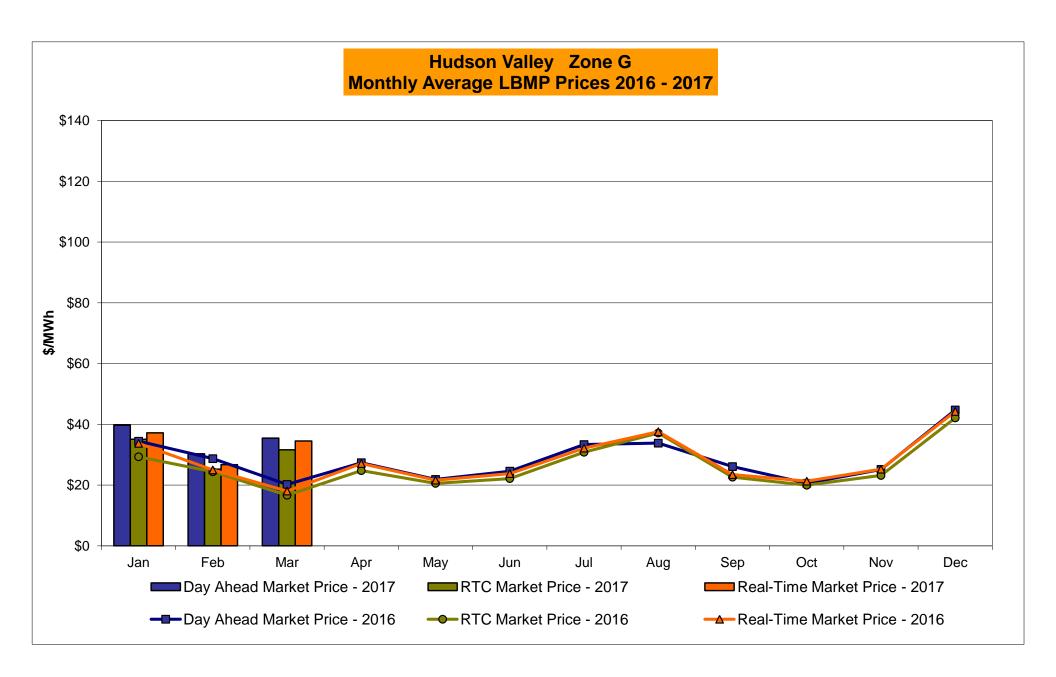
	WEST	GENESEE	NORTH	CENTRAL	MOHAWK VALLEY	CAPITAL	HUDSON VALLEY	MILLWOOD	DUNWOODIE	NEW YORK CITY	LONG ISLAND
	Zone A	Zone B	Zone D	Zone C	Zone E	Zone F	Zone G	Zone H	Zone I	Zone J	Zone K
DAY AHEAD LBMP											
Unweighted Price *	23.80	23.32	17.83	24.47	24.65	37.52	35.43	35.73	35.65	36.04	38.34
Standard Deviation	8.68	8.72	8.42	8.95	9.10	15.92	14.10	14.23	14.14	14.23	15.30
RTC LBMP											
Unweighted Price *	23.61	20.55	16.10	21.55	21.90	33.72	31.60	31.88	31.76	32.39	33.91
Standard Deviation	35.04	13.75	18.40	13.94	14.04	16.89	14.89	15.07	14.98	14.86	16.35
REAL TIME LBMP											
Unweighted Price *	23.46	22.96	16.68	23.95	24.37	36.71	34.52	34.80	34.68	35.48	36.59
Standard Deviation	24.71	24.55	36.44	25.08	25.49	27.15	26.38	26.58	26.45	26.67	27.10
		HADDO	HVDBO			CDOSS					
	ONTARIO	HYDRO	HYDRO		NEW	CROSS	NODTUDODT				
	ONTARIO	QUEBEC	QUEBEC	P.IM	NEW	SOUND	NORTHPORT-	NEPTLINE	I INDEN VET	HUDSON	Dennison
	ONTARIO IESO	QUEBEC		РЈМ	NEW ENGLAND	SOUND CABLE	NORWALK	NEPTUNE Controllable	LINDEN VFT	HUDSON	Dennison Controllable
		QUEBEC	QUEBEC	PJM <u>Zone P</u>		SOUND		NEPTUNE Controllable Line	LINDEN VFT Controllable Line	HUDSON Controllable Line	Dennison Controllable Line
DAY AHEAD LBMP	IESO	QUEBEC (Wheel) (QUEBEC (Import/Export)		ENGLAND	SOUND CABLE Controllable	NORWALK Controllable	Controllable	<u>Controllable</u>	<u>Controllable</u>	Controllable
DAY AHEAD LBMP Unweighted Price *	IESO	QUEBEC (Wheel) (QUEBEC (Import/Export)		ENGLAND	SOUND CABLE Controllable	NORWALK Controllable	Controllable	<u>Controllable</u>	<u>Controllable</u>	Controllable
	IESO Zone O	QUEBEC (Wheel) (Zone M	QUEBEC (Import/Export) Zone M	Zone P	ENGLAND Zone N	SOUND CABLE Controllable Line	NORWALK Controllable Line	Controllable Line	Controllable Line	Controllable Line	Controllable Line
Unweighted Price *	Zone O 22.92	QUEBEC (Wheel) (Zone M 18.06	QUEBEC (Import/Export) Zone M 18.06	Zone P 29.35	ENGLAND Zone N 36.50	SOUND CABLE Controllable Line	NORWALK Controllable Line 37.45	Controllable Line 37.58	Controllable Line 35.83	Controllable Line 35.85	Controllable Line 17.77
Unweighted Price * Standard Deviation	Zone O 22.92	QUEBEC (Wheel) (Zone M 18.06	QUEBEC (Import/Export) Zone M 18.06	Zone P 29.35	ENGLAND Zone N 36.50	SOUND CABLE Controllable Line	NORWALK Controllable Line 37.45	Controllable Line 37.58	Controllable Line 35.83	Controllable Line 35.85	Controllable Line 17.77
Unweighted Price * Standard Deviation RTC LBMP	Zone O 22.92 8.15	QUEBEC (Wheel) (Zone M 18.06 8.81	QUEBEC (Import/Export) Zone M 18.06 8.81	Zone P 29.35 10.82	Zone N 36.50 14.99	SOUND CABLE Controllable Line 37.92 15.15	NORWALK Controllable Line 37.45 14.97	Controllable Line 37.58 14.98	Controllable Line 35.83 14.05	Controllable Line 35.85 14.11	Controllable Line 17.77 8.03
Unweighted Price * Standard Deviation RTC LBMP Unweighted Price * Standard Deviation REAL TIME LBMP	22.92 8.15	QUEBEC (Wheel) (Zone M 18.06 8.81	QUEBEC (Import/Export) Zone M 18.06 8.81	Zone P 29.35 10.82	ENGLAND Zone N 36.50 14.99	SOUND CABLE Controllable Line 37.92 15.15	NORWALK Controllable Line 37.45 14.97	27.58 14.98	25.83 14.05	25.85 14.11 32.43	Controllable Line 17.77 8.03
Unweighted Price * Standard Deviation RTC LBMP Unweighted Price * Standard Deviation	22.92 8.15	QUEBEC (Wheel) (Zone M 18.06 8.81	QUEBEC (Import/Export) Zone M 18.06 8.81	Zone P 29.35 10.82	ENGLAND Zone N 36.50 14.99	SOUND CABLE Controllable Line 37.92 15.15	NORWALK Controllable Line 37.45 14.97	27.58 14.98	25.83 14.05	25.85 14.11 32.43	Controllable Line 17.77 8.03

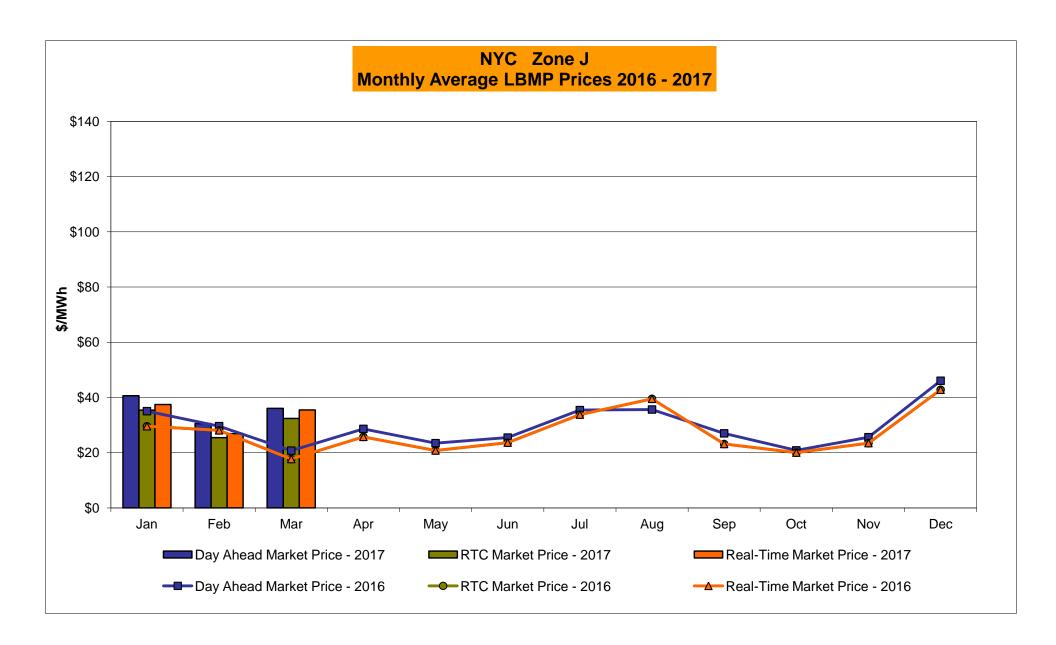
^{*} Straight LBMP averages

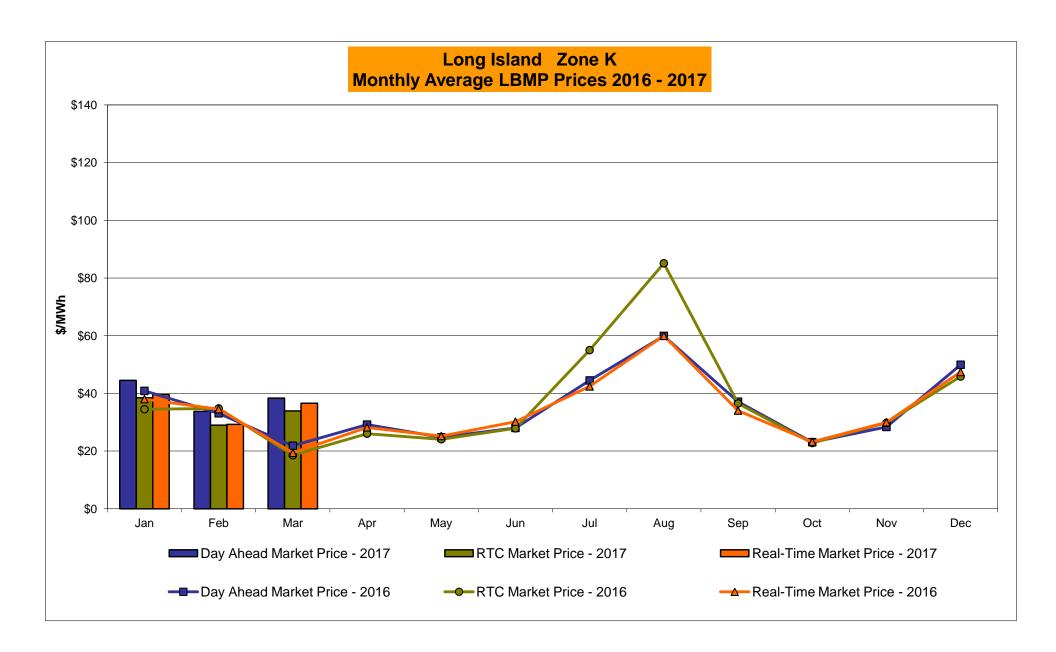


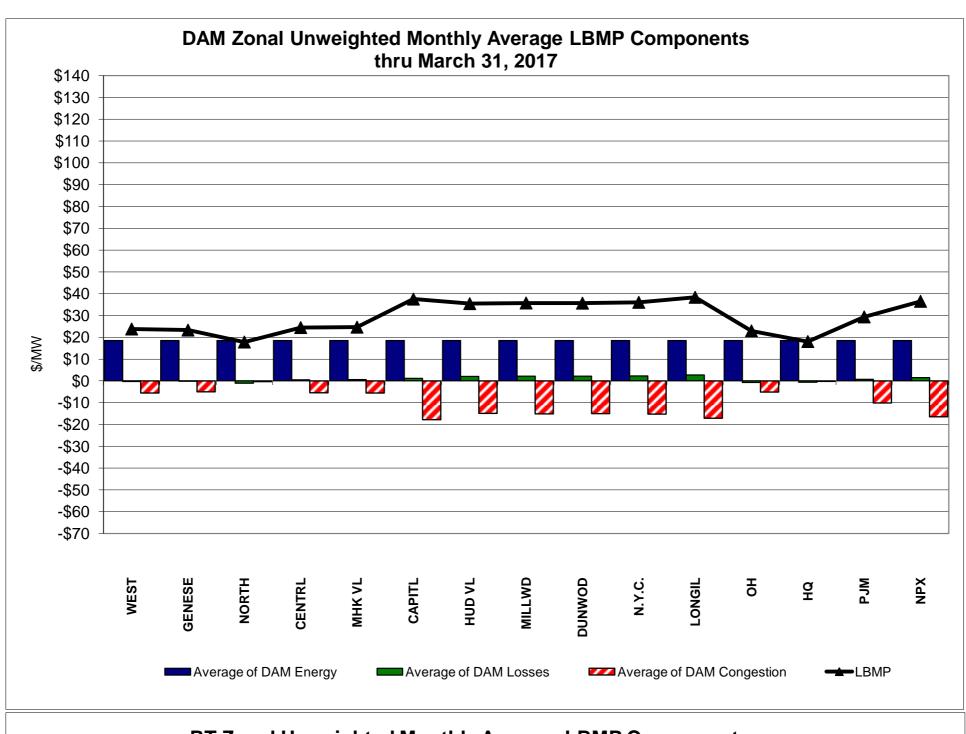


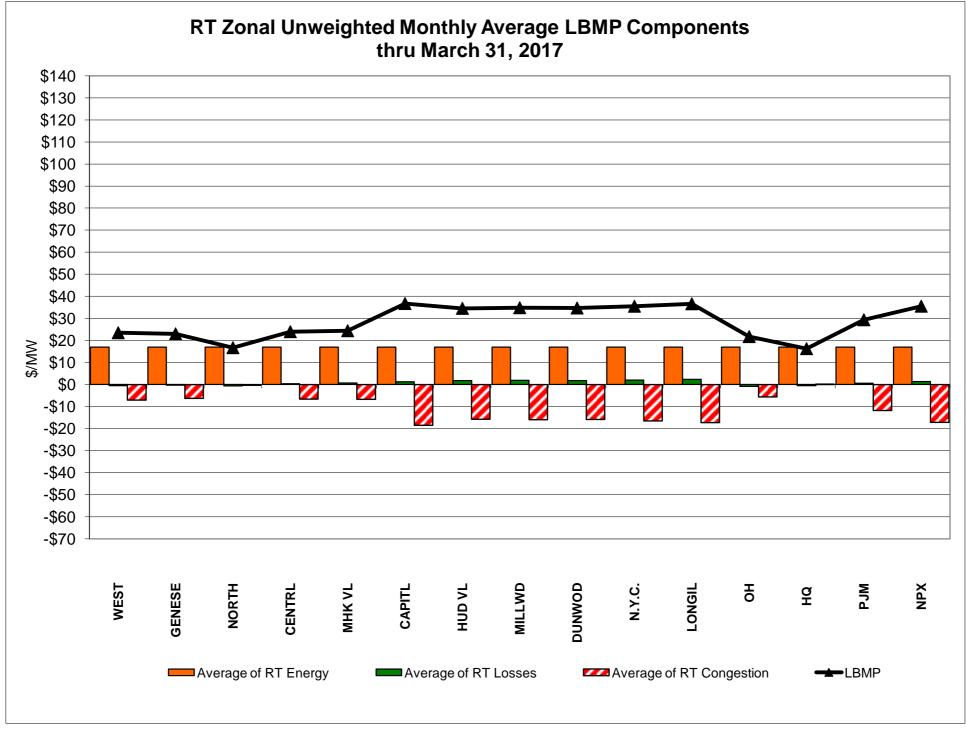




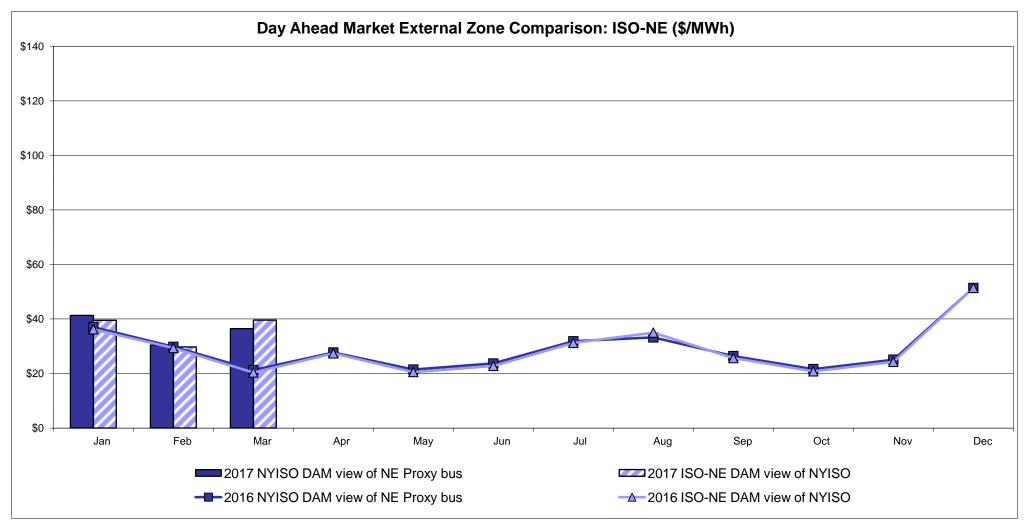


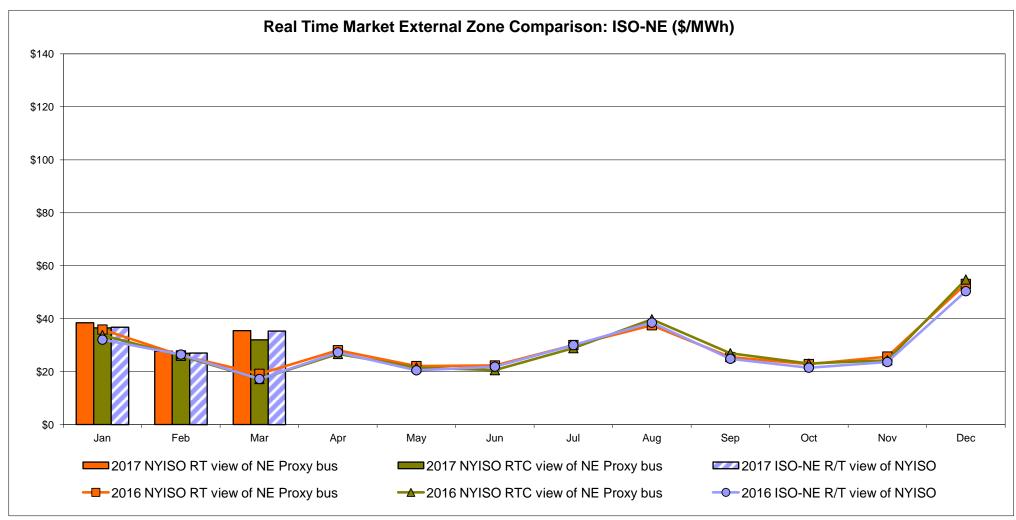




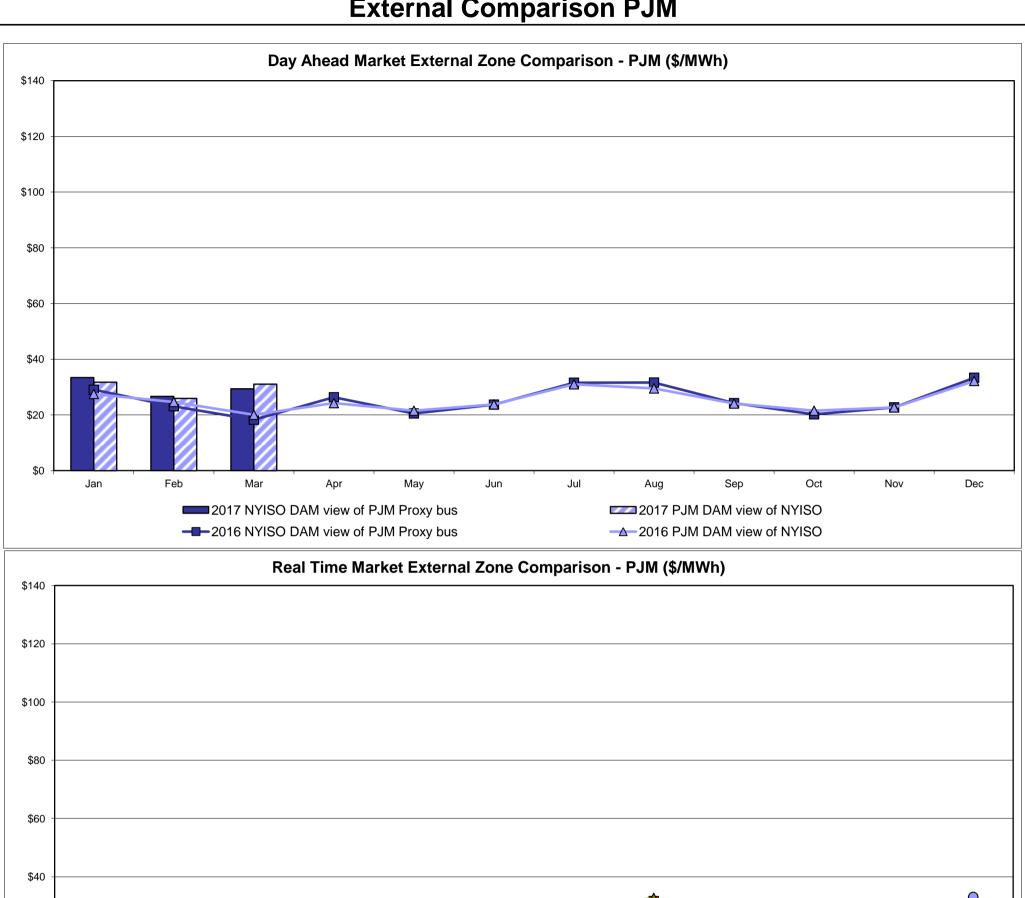


External Comparison ISO-New England





External Comparison PJM



■2017 NYISO RT view of PJM Proxy bus

----2016 NYISO RT view of PJM Proxy bus

\$20

\$0

2017 NYISO RTC view of PJM Proxy bus

→ 2016 NYISO RTC view of PJM Proxy bus

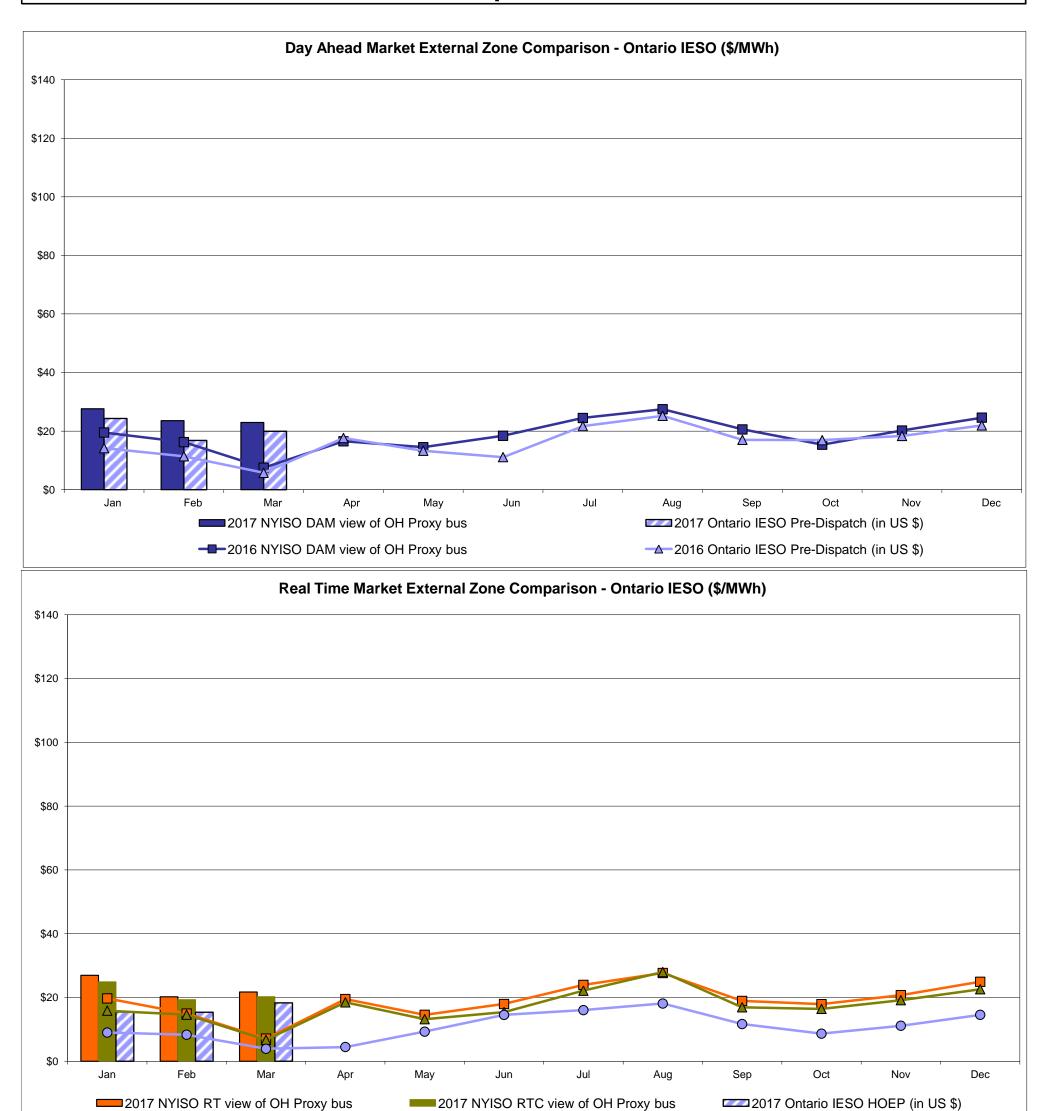
Sep

2017 PJM R/T view of NYISO

-0-2016 PJM R/T view of NYISO

May

External Comparison Ontario IESO



Notes: Exchange factor used for March 2017 was 0.746993352 to US

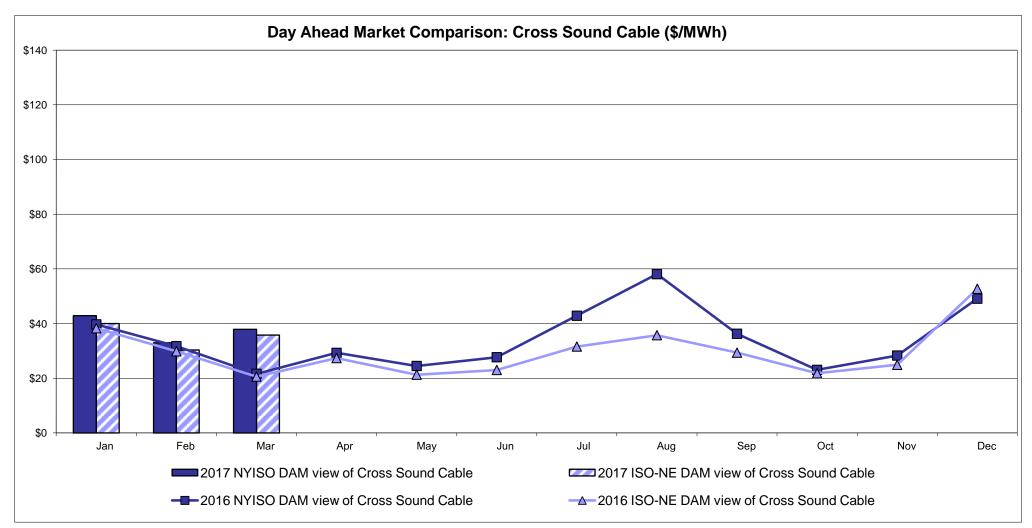
HOEP: Hourly Ontario Energy Price Pre-Dispatch: Projected Energy Price

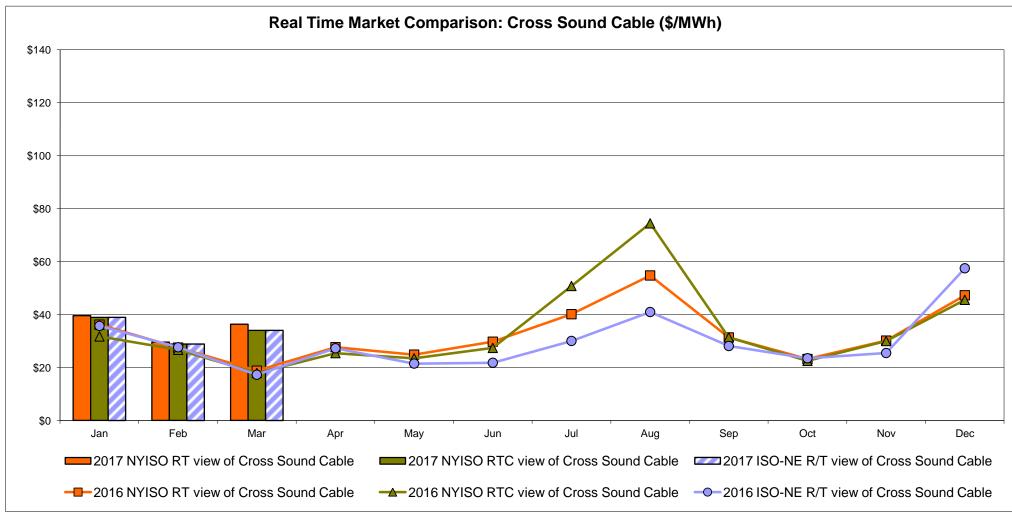
—2016 NYISO RT view of OH Proxy bus

→ 2016 NYISO RTC view of OH Proxy bus

-O-2016 Ontario IESO HOEP (in US \$)

External Controllable Line: Cross Sound Cable (New England)





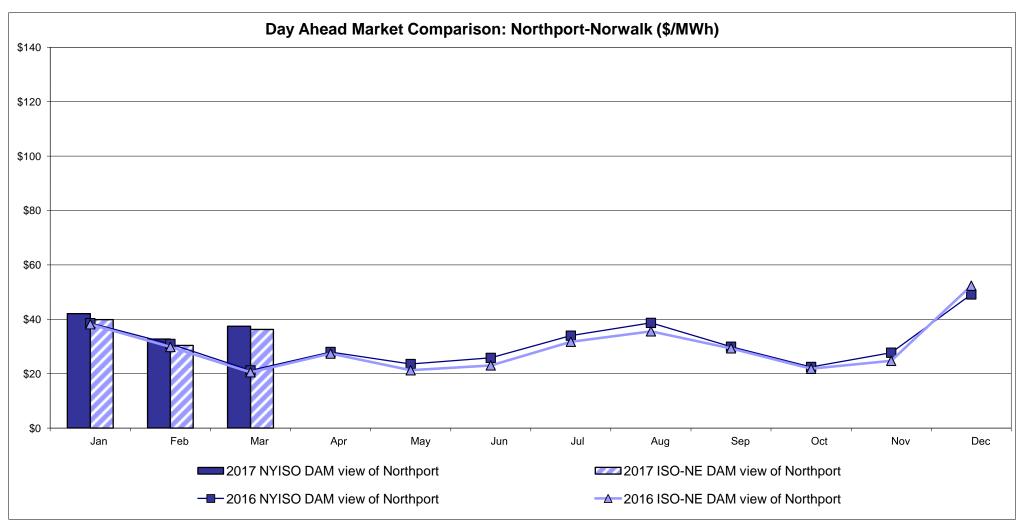
Note:

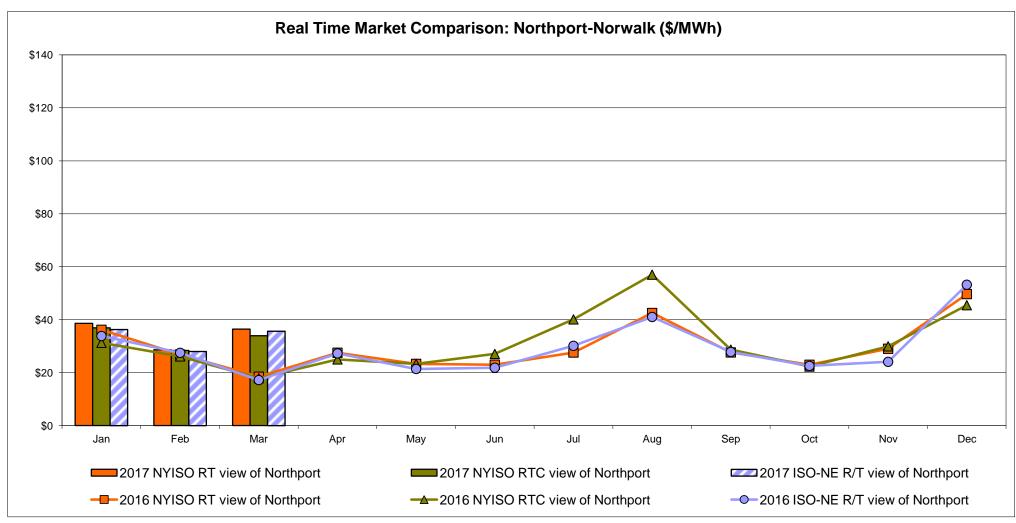
ISO-NE Forecast is an advisory posting @ 18:00 day before.

The DAM and R/T prices at the Shorham 13899 interface are used for ISO-NE.

The DAM and R/T prices at the CSC interface are used for NYISO.

External Controllable Line: Northport - Norwalk (New England)





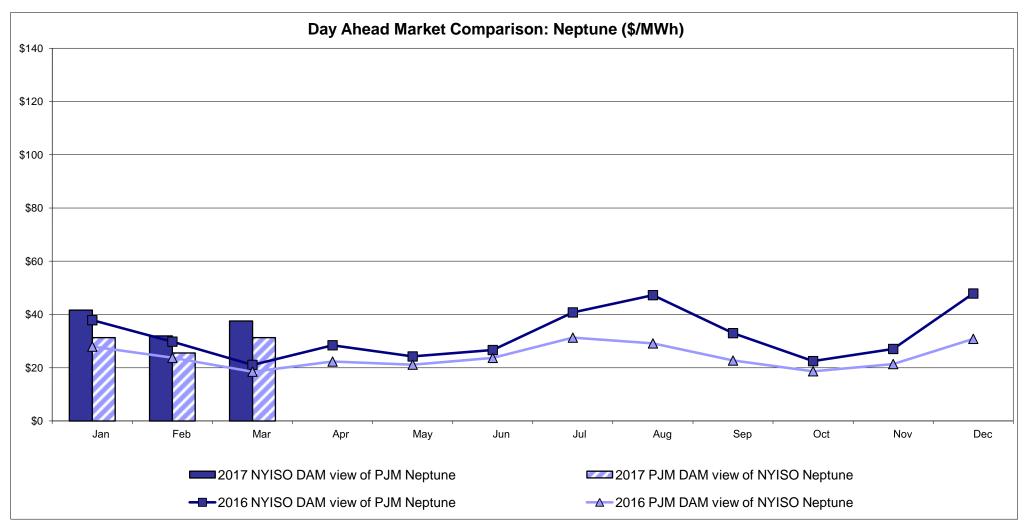
Note:

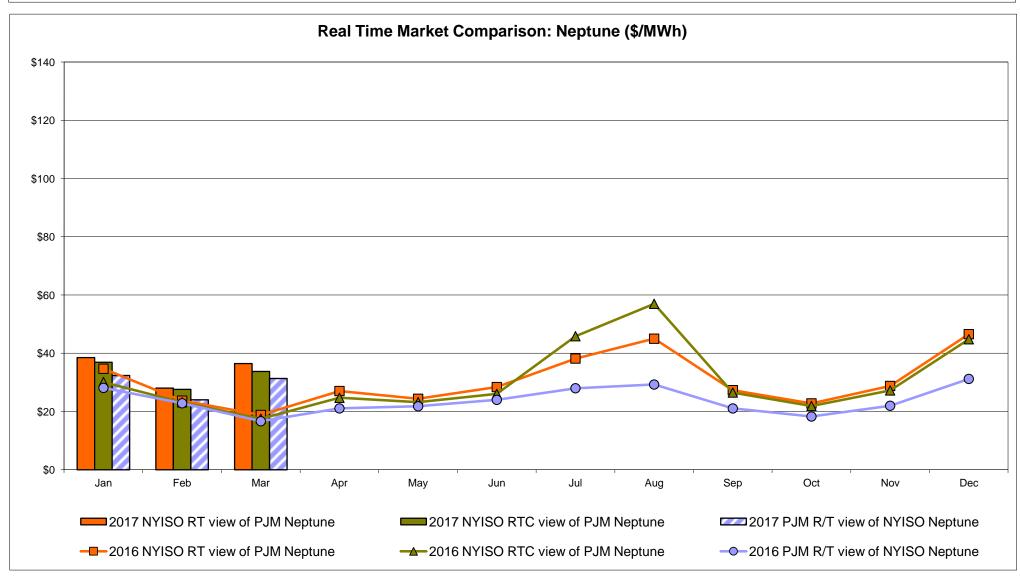
ISO-NE Forecast is an advisory posting @ 18:00 day before.

The DAM and R/T prices at the Northport 138 interface are used for ISO-NE.

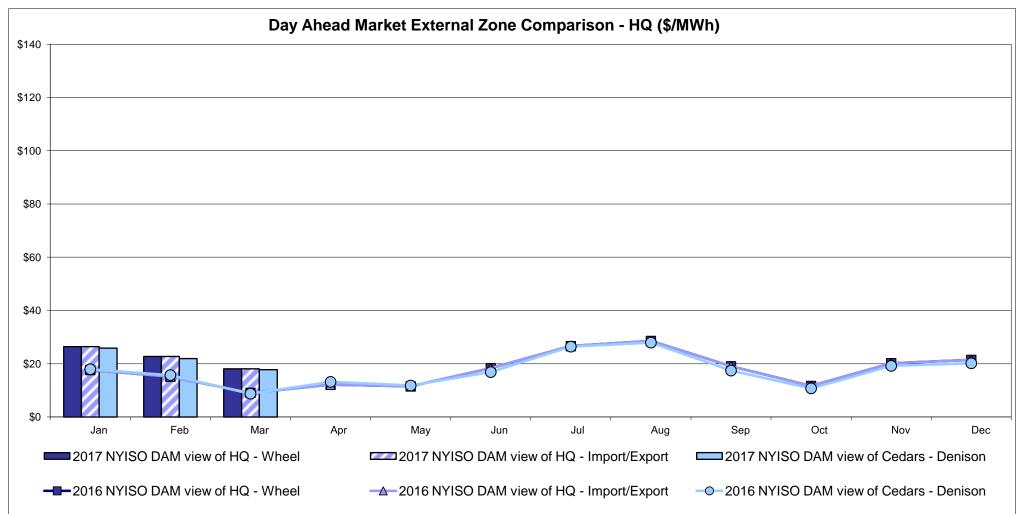
The DAM and R/T prices at the 1385 interface are used for NYISO.

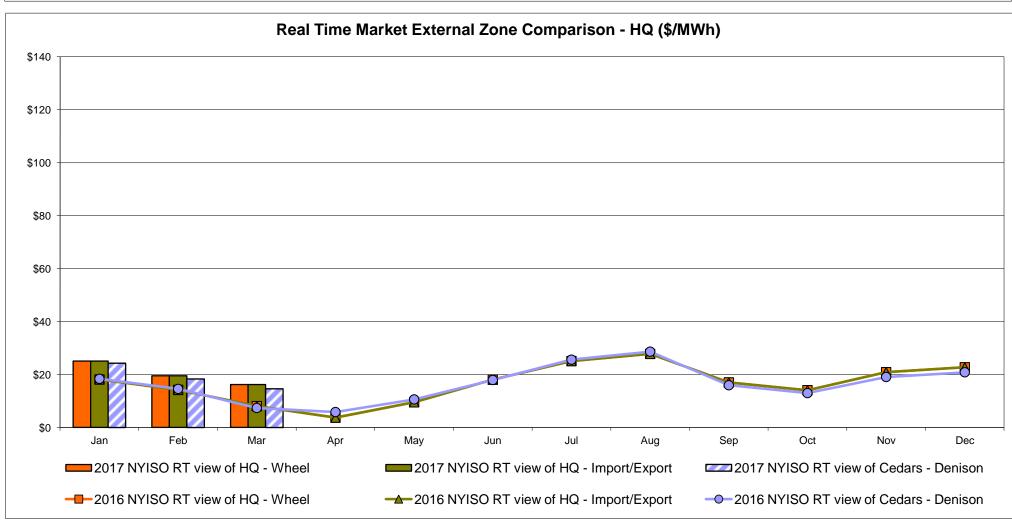
External Controllable Line: Neptune (PJM)





External Comparison Hydro-Quebec

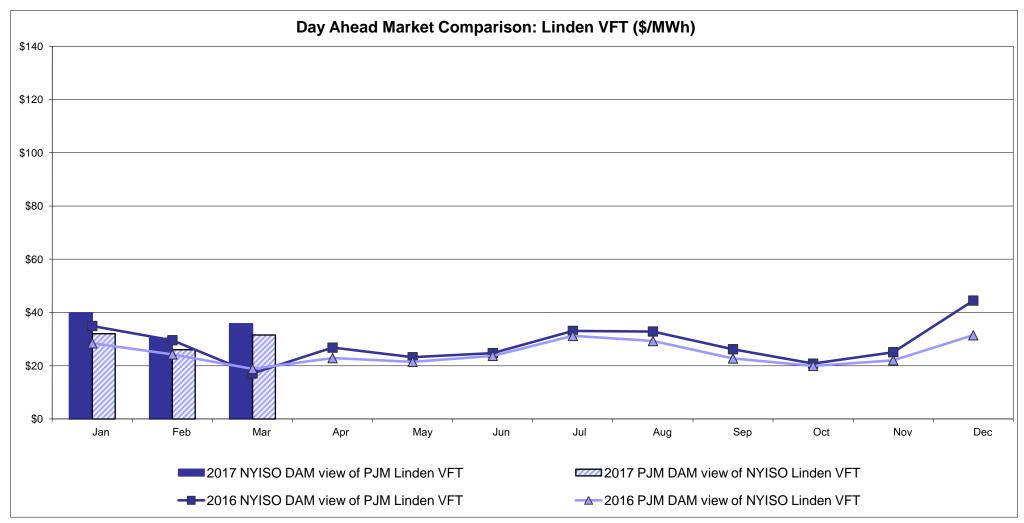


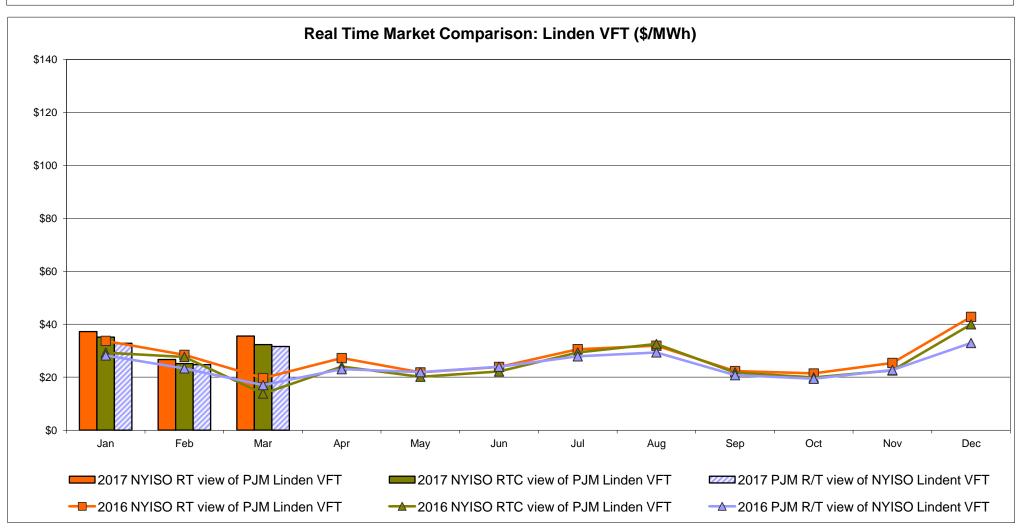


Note:

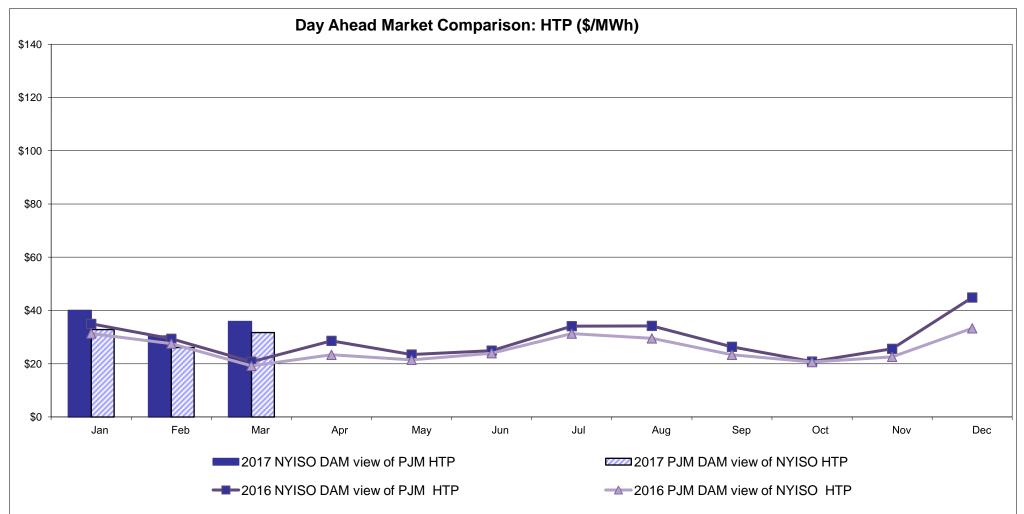
Hydro-Quebec Prices are unavailable.

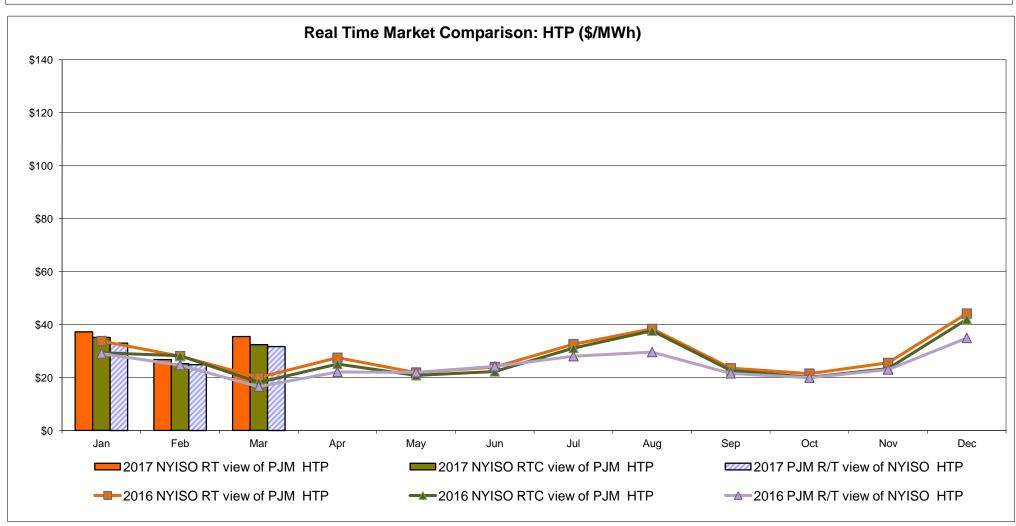
External Controllable Line: Linden VFT (PJM)





External Controllable Line: Hudson (PJM)



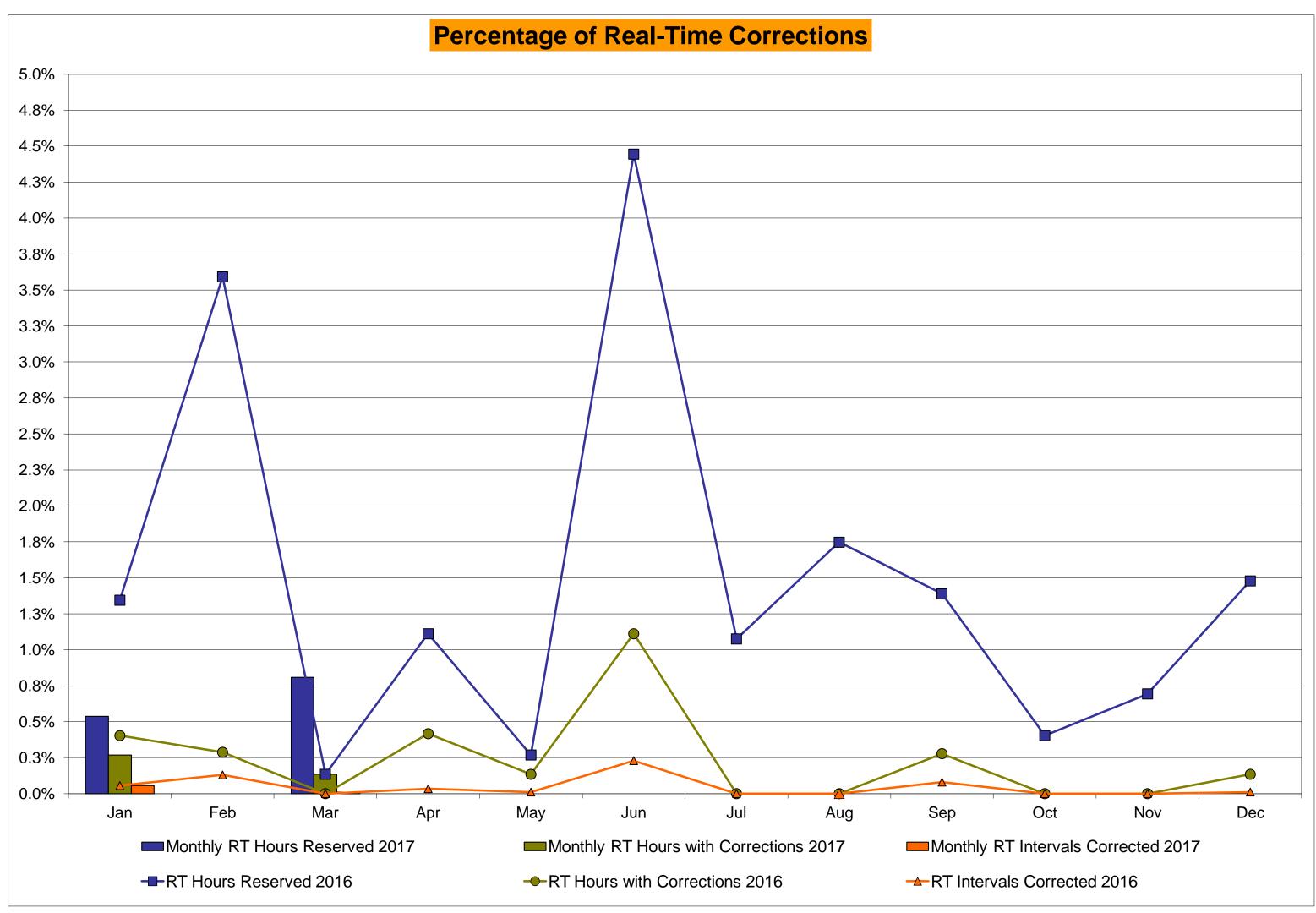


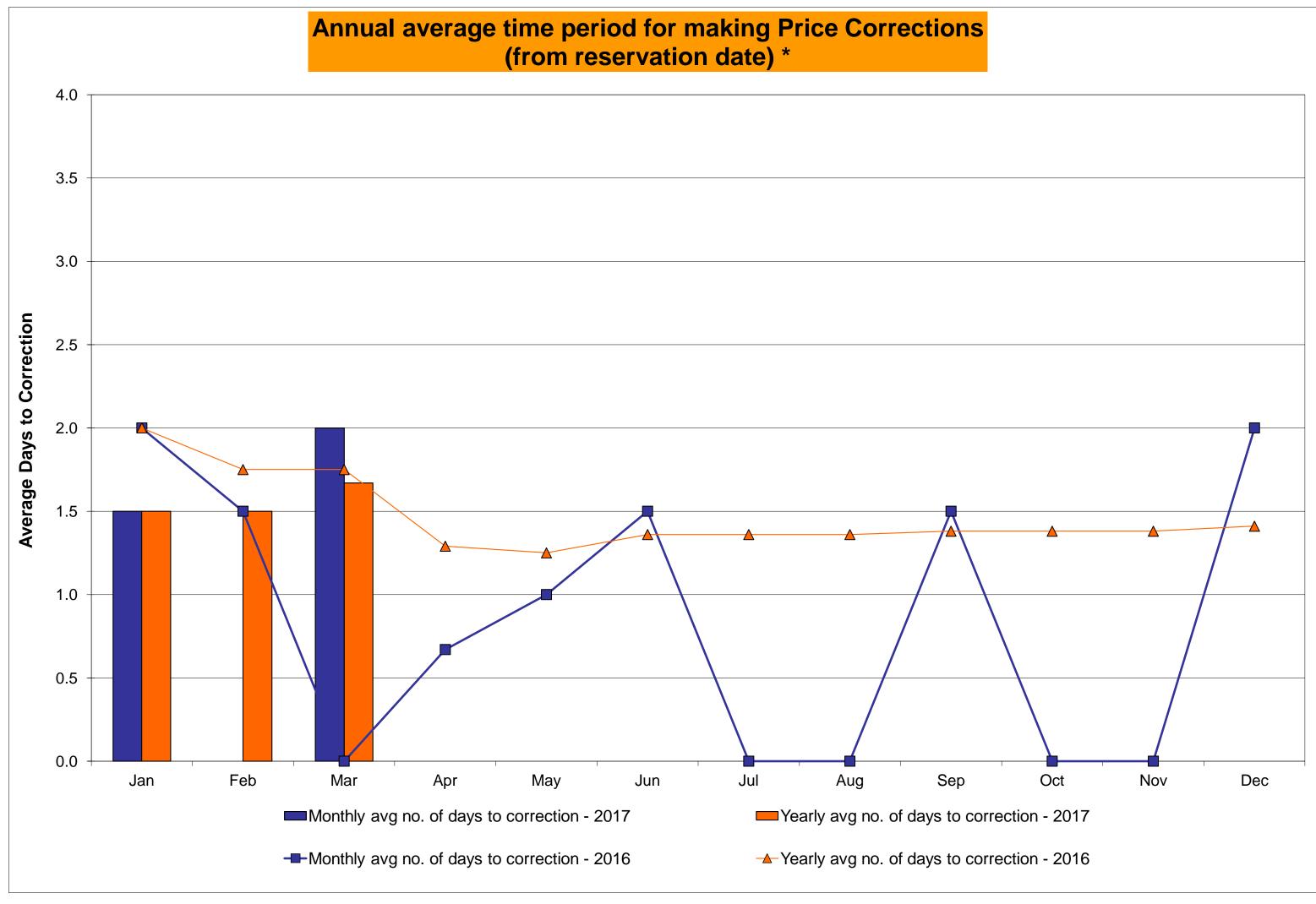
NYISO Real Time Price Correction Statistics

				11110			Correcti	<u> </u>					
<u>2017</u>		<u>January</u>	<u>February</u>	<u>March</u>	<u>April</u>	<u>May</u>	<u>June</u>	<u>July</u>	<u>August</u>	<u>September</u>	<u>October</u>	November	<u>December</u>
Hour Corrections													
Number of hours with corrections	in the month	2	0	1									
Number of hours	in the month	744	672	743									
% of hours with corrections	in the month	0.27%	0.00%	0.13%									
% of hours with corrections	year-to-date	0.27%	0.14%	0.14%									
Interval Corrections	-												
Number of intervals corrected	in the month	5	0	1									
Number of intervals	in the month	8,983	8,101	9,026									
% of intervals corrected	in the month	0.06%	0.00%	0.01%									
% of intervals corrected	year-to-date	0.06%	0.03%	0.02%									
Hours Reserved	•												
Number of hours reserved	in the month	4	0	6									
Number of hours	in the month	744	672	743									
% of hours reserved	in the month	0.54%	0.00%	0.81%									
O/ of bours recorded													
% of hours reserved Days to Correction *	year-to-date	0.54%	0.28%	0.46%									
	: 41 41-	4.50	0.00	0.00									
Avg. number of days to correction	in the month	1.50	0.00	2.00									
Avg. number of days to correction	year-to-date	1.50	1.50	1.67									
Days Without Corrections	2. 0	00	00	00									
Days without corrections	in the month	29	28	30									
Days without corrections	year-to-date	29	57	87									
<u>2016</u>		<u>January</u>	<u>February</u>	<u>March</u>	<u>April</u>	<u>May</u>	<u>June</u>	<u>July</u>	August	September	October	November	<u>December</u>
2016 Hour Corrections		<u>January</u>	February	<u>March</u>	<u>April</u>	<u>May</u>	<u>June</u>	<u>July</u>	August	September	<u>October</u>	November	December
	in the month	<u>January</u> 3	February 2	March 0	April 3	<u>May</u> 1	<u>June</u> 8	<u>July</u> 0	August 0	September 2	October 0	November 0	<u>December</u>
Hour Corrections	in the month in the month					<u>May</u> 1 744							December 1 744
Hour Corrections Number of hours with corrections		3	2	0	3	1	8	0	0	2	0	0	1
Hour Corrections Number of hours with corrections Number of hours % of hours with corrections	in the month in the month	3 744 0.40%	2 696 0.29%	0 743 0.00%	3 720 0.42%	1 744 0.13%	8 720 1.11%	0 744 0.00%	0 744 0.00%	2 720 0.28%	0 744 0.00%	0 721 0.00%	1 744 0.13%
Hour Corrections Number of hours with corrections Number of hours % of hours with corrections % of hours with corrections	in the month	3 744	2 696	0 743	3 720	1 744	8 720	0 744	0 744	2 720	0 744	0 721	 1 744
Hour Corrections Number of hours with corrections Number of hours % of hours with corrections % of hours with corrections Interval Corrections	in the month in the month year-to-date	3 744 0.40% 0.40%	2 696 0.29% 0.35%	0 743 0.00% 0.23%	3 720 0.42% 0.28%	1 744 0.13%	8 720 1.11% 0.39%	0 744 0.00% 0.33%	0 744 0.00% 0.29%	2 720 0.28% 0.29%	0 744 0.00% 0.26%	0 721 0.00% 0.24%	1 744 0.13%
Hour Corrections Number of hours with corrections Number of hours % of hours with corrections % of hours with corrections Interval Corrections Number of intervals corrected	in the month in the month year-to-date in the month	3 744 0.40% 0.40%	2 696 0.29% 0.35%	0 743 0.00% 0.23%	3 720 0.42% 0.28%	1 744 0.13% 0.25%	8 720 1.11% 0.39%	0 744 0.00% 0.33%	0 744 0.00% 0.29%	2 720 0.28% 0.29%	0 744 0.00% 0.26%	0 721 0.00% 0.24%	1 744 0.13% 0.23%
Hour Corrections Number of hours with corrections Number of hours % of hours with corrections % of hours with corrections Interval Corrections	in the month in the month year-to-date	3 744 0.40% 0.40% 5 9,000	2 696 0.29% 0.35% 11 8,440	0 743 0.00% 0.23% 0 8,995	3 720 0.42% 0.28% 3 8,724	1 744 0.13% 0.25% 1 8,987	8 720 1.11% 0.39% 20 8,725	0 744 0.00% 0.33% 0 9,038	0 744 0.00% 0.29% 0 9,048	2 720 0.28% 0.29% 7 8,713	0 744 0.00% 0.26% 0 8,960	0 721 0.00% 0.24% 0 8,724	1 744 0.13% 0.23% 1 9,034
Hour Corrections Number of hours with corrections Number of hours % of hours with corrections % of hours with corrections Interval Corrections Number of intervals corrected Number of intervals % of intervals corrected	in the month in the month year-to-date in the month in the month in the month	3 744 0.40% 0.40% 5 9,000 0.06%	2 696 0.29% 0.35% 11 8,440 0.13%	0 743 0.00% 0.23% 0 8,995 0.00%	3 720 0.42% 0.28% 3 8,724 0.03%	1 744 0.13% 0.25% 1 8,987 0.01%	8 720 1.11% 0.39% 20 8,725 0.23%	0 744 0.00% 0.33% 0 9,038 0.00%	0 744 0.00% 0.29% 0 9,048 0.00%	2 720 0.28% 0.29% 7 8,713 0.08%	0 744 0.00% 0.26% 0 8,960 0.00%	0 721 0.00% 0.24% 0 8,724 0.00%	1 744 0.13% 0.23% 1 9,034 0.01%
Hour Corrections Number of hours with corrections Number of hours % of hours with corrections % of hours with corrections Interval Corrections Number of intervals corrected Number of intervals % of intervals corrected % of intervals corrected	in the month in the month year-to-date in the month in the month	3 744 0.40% 0.40% 5 9,000	2 696 0.29% 0.35% 11 8,440	0 743 0.00% 0.23% 0 8,995	3 720 0.42% 0.28% 3 8,724	1 744 0.13% 0.25% 1 8,987	8 720 1.11% 0.39% 20 8,725	0 744 0.00% 0.33% 0 9,038	0 744 0.00% 0.29% 0 9,048	2 720 0.28% 0.29% 7 8,713	0 744 0.00% 0.26% 0 8,960	0 721 0.00% 0.24% 0 8,724	1 744 0.13% 0.23% 1 9,034
Hour Corrections Number of hours with corrections Number of hours % of hours with corrections % of hours with corrections Interval Corrections Number of intervals corrected Number of intervals % of intervals corrected % of intervals corrected Hours Reserved	in the month in the month year-to-date in the month in the month in the month year-to-date	3 744 0.40% 0.40% 5 9,000 0.06% 0.06%	2 696 0.29% 0.35% 11 8,440 0.13% 0.09%	0 743 0.00% 0.23% 0 8,995 0.00%	3 720 0.42% 0.28% 3 8,724 0.03% 0.05%	1 744 0.13% 0.25% 1 8,987 0.01% 0.05%	8 720 1.11% 0.39% 20 8,725 0.23% 0.08%	0 744 0.00% 0.33% 0 9,038 0.00% 0.06%	0 744 0.00% 0.29% 0 9,048 0.00% 0.06%	2 720 0.28% 0.29% 7 8,713 0.08% 0.06%	0 744 0.00% 0.26% 0 8,960 0.00% 0.05%	0 721 0.00% 0.24% 0 8,724 0.00% 0.05%	1 744 0.13% 0.23% 1 9,034 0.01% 0.05%
Hour Corrections Number of hours with corrections Number of hours % of hours with corrections % of hours with corrections Interval Corrections Number of intervals corrected Number of intervals % of intervals corrected % of intervals corrected Hours Reserved Number of hours reserved	in the month in the month year-to-date in the month in the month in the month year-to-date in the month	3 744 0.40% 0.40% 5 9,000 0.06% 0.06%	2 696 0.29% 0.35% 11 8,440 0.13% 0.09%	0 743 0.00% 0.23% 0 8,995 0.00% 0.06%	3 720 0.42% 0.28% 3 8,724 0.03% 0.05%	1 744 0.13% 0.25% 1 8,987 0.01% 0.05%	8 720 1.11% 0.39% 20 8,725 0.23% 0.08%	0 744 0.00% 0.33% 0 9,038 0.00% 0.06%	0 744 0.00% 0.29% 0 9,048 0.00% 0.06%	2 720 0.28% 0.29% 7 8,713 0.08% 0.06%	0 744 0.00% 0.26% 0 8,960 0.00% 0.05%	0 721 0.00% 0.24% 0 8,724 0.00% 0.05%	1 744 0.13% 0.23% 1 9,034 0.01% 0.05%
Hour Corrections Number of hours with corrections Number of hours % of hours with corrections % of hours with corrections Interval Corrections Number of intervals corrected Number of intervals % of intervals corrected % of intervals corrected Hours Reserved Number of hours reserved Number of hours	in the month in the month year-to-date in the month in the month in the month year-to-date in the month year-to-date	3 744 0.40% 0.40% 5 9,000 0.06% 0.06%	2 696 0.29% 0.35% 11 8,440 0.13% 0.09%	0 743 0.00% 0.23% 0 8,995 0.00% 0.06%	3 720 0.42% 0.28% 3 8,724 0.03% 0.05%	1 744 0.13% 0.25% 1 8,987 0.01% 0.05%	8 720 1.11% 0.39% 20 8,725 0.23% 0.08%	0 744 0.00% 0.33% 0 9,038 0.00% 0.06%	0 744 0.00% 0.29% 0 9,048 0.00% 0.06%	2 720 0.28% 0.29% 7 8,713 0.08% 0.06%	0 744 0.00% 0.26% 0 8,960 0.00% 0.05%	0 721 0.00% 0.24% 0 8,724 0.00% 0.05%	1 744 0.13% 0.23% 1 9,034 0.01% 0.05%
Hour Corrections Number of hours with corrections Number of hours % of hours with corrections % of hours with corrections Interval Corrections Number of intervals corrected Number of intervals % of intervals corrected % of intervals corrected Hours Reserved Number of hours reserved	in the month in the month year-to-date in the month in the month in the month year-to-date in the month	3 744 0.40% 0.40% 5 9,000 0.06% 0.06%	2 696 0.29% 0.35% 11 8,440 0.13% 0.09%	0 743 0.00% 0.23% 0 8,995 0.00% 0.06%	3 720 0.42% 0.28% 3 8,724 0.03% 0.05%	1 744 0.13% 0.25% 1 8,987 0.01% 0.05%	8 720 1.11% 0.39% 20 8,725 0.23% 0.08%	0 744 0.00% 0.33% 0 9,038 0.00% 0.06%	0 744 0.00% 0.29% 0 9,048 0.00% 0.06%	2 720 0.28% 0.29% 7 8,713 0.08% 0.06%	0 744 0.00% 0.26% 0 8,960 0.00% 0.05%	0 721 0.00% 0.24% 0 8,724 0.00% 0.05%	1 744 0.13% 0.23% 1 9,034 0.01% 0.05%
Hour Corrections Number of hours with corrections Number of hours % of hours with corrections % of hours with corrections Interval Corrections Number of intervals corrected Number of intervals % of intervals corrected % of intervals corrected Hours Reserved Number of hours reserved Number of hours % of hours reserved % of hours reserved	in the month in the month year-to-date in the month in the month in the month year-to-date in the month year-to-date	3 744 0.40% 0.40% 5 9,000 0.06% 0.06%	2 696 0.29% 0.35% 11 8,440 0.13% 0.09%	0 743 0.00% 0.23% 0 8,995 0.00% 0.06%	3 720 0.42% 0.28% 3 8,724 0.03% 0.05%	1 744 0.13% 0.25% 1 8,987 0.01% 0.05%	8 720 1.11% 0.39% 20 8,725 0.23% 0.08%	0 744 0.00% 0.33% 0 9,038 0.00% 0.06%	0 744 0.00% 0.29% 0 9,048 0.00% 0.06%	2 720 0.28% 0.29% 7 8,713 0.08% 0.06%	0 744 0.00% 0.26% 0 8,960 0.00% 0.05%	0 721 0.00% 0.24% 0 8,724 0.00% 0.05%	1 744 0.13% 0.23% 1 9,034 0.01% 0.05%
Hour Corrections Number of hours with corrections Number of hours % of hours with corrections % of hours with corrections Interval Corrections Number of intervals corrected Number of intervals % of intervals corrected % of intervals corrected Hours Reserved Number of hours reserved Number of hours % of hours reserved	in the month in the month year-to-date in the month in the month in the month year-to-date in the month year-to-date	3 744 0.40% 0.40% 5 9,000 0.06% 0.06% 10 744 1.34% 1.34%	2 696 0.29% 0.35% 11 8,440 0.13% 0.09% 25 696 3.59% 2.43%	0 743 0.00% 0.23% 0 8,995 0.00% 0.06% 1 743 0.13% 1.65%	3 720 0.42% 0.28% 3 8,724 0.03% 0.05% 8 720 1.11% 1.52%	1 744 0.13% 0.25% 1 8,987 0.01% 0.05% 2 744 0.27%	8 720 1.11% 0.39% 20 8,725 0.23% 0.08% 32 720 4.44% 1.79%	0 744 0.00% 0.33% 0 9,038 0.00% 0.06% 8 744 1.08% 1.68%	0 744 0.00% 0.29% 0 9,048 0.00% 0.06% 13 744 1.75% 1.69%	2 720 0.28% 0.29% 7 8,713 0.08% 0.06% 10 720 1.39% 1.66%	0 744 0.00% 0.26% 0 8,960 0.00% 0.05% 3 744 0.40% 1.53%	0 721 0.00% 0.24% 0 8,724 0.00% 0.05% 5 721 0.69% 1.46%	1 744 0.13% 0.23% 1 9,034 0.01% 0.05% 11 744 1.48% 1.46%
Hour Corrections Number of hours with corrections Number of hours % of hours with corrections % of hours with corrections Interval Corrections Number of intervals corrected Number of intervals % of intervals corrected % of intervals corrected Hours Reserved Number of hours reserved Number of hours % of hours reserved % of hours reserved % of hours reserved Days to Correction * Avg. number of days to correction	in the month in the month year-to-date in the month in the month in the month year-to-date in the month	3 744 0.40% 0.40% 5 9,000 0.06% 0.06% 10 744 1.34% 1.34%	2 696 0.29% 0.35% 11 8,440 0.13% 0.09% 25 696 3.59% 2.43%	0 743 0.00% 0.23% 0 8,995 0.00% 0.06% 1 743 0.13% 1.65%	3 720 0.42% 0.28% 3 8,724 0.03% 0.05% 8 720 1.11% 1.52%	1 744 0.13% 0.25% 1 8,987 0.01% 0.05% 2 744 0.27% 1.26%	8 720 1.11% 0.39% 20 8,725 0.23% 0.08% 32 720 4.44% 1.79%	0 744 0.00% 0.33% 0 9,038 0.00% 0.06% 8 744 1.08% 1.68%	0 744 0.00% 0.29% 0 9,048 0.00% 0.06% 13 744 1.75% 1.69%	2 720 0.28% 0.29% 7 8,713 0.08% 0.06% 10 720 1.39% 1.66%	0 744 0.00% 0.26% 0 8,960 0.00% 0.05% 3 744 0.40% 1.53%	0 721 0.00% 0.24% 0 8,724 0.00% 0.05% 5 721 0.69% 1.46%	1 744 0.13% 0.23% 1 9,034 0.01% 0.05% 11 744 1.48% 1.46%
Hour Corrections Number of hours with corrections Number of hours % of hours with corrections % of hours with corrections Interval Corrections Number of intervals corrected Number of intervals % of intervals corrected % of intervals corrected Hours Reserved Number of hours reserved Number of hours % of hours reserved % of hours reserved % of hours reserved Days to Correction Avg. number of days to correction Avg. number of days to correction	in the month in the month year-to-date in the month in the month in the month year-to-date in the month year-to-date	3 744 0.40% 0.40% 5 9,000 0.06% 0.06% 10 744 1.34% 1.34%	2 696 0.29% 0.35% 11 8,440 0.13% 0.09% 25 696 3.59% 2.43%	0 743 0.00% 0.23% 0 8,995 0.00% 0.06% 1 743 0.13% 1.65%	3 720 0.42% 0.28% 3 8,724 0.03% 0.05% 8 720 1.11% 1.52%	1 744 0.13% 0.25% 1 8,987 0.01% 0.05% 2 744 0.27% 1.26%	8 720 1.11% 0.39% 20 8,725 0.23% 0.08% 32 720 4.44% 1.79%	0 744 0.00% 0.33% 0 9,038 0.00% 0.06% 8 744 1.08% 1.68%	0 744 0.00% 0.29% 0 9,048 0.00% 0.06% 13 744 1.75% 1.69%	2 720 0.28% 0.29% 7 8,713 0.08% 0.06% 10 720 1.39% 1.66%	0 744 0.00% 0.26% 0 8,960 0.00% 0.05% 3 744 0.40% 1.53%	0 721 0.00% 0.24% 0 8,724 0.00% 0.05% 5 721 0.69% 1.46%	1 744 0.13% 0.23% 1 9,034 0.01% 0.05% 11 744 1.48% 1.46%
Hour Corrections Number of hours with corrections Number of hours % of hours with corrections % of hours with corrections Interval Corrections Number of intervals corrected Number of intervals % of intervals corrected % of intervals corrected Hours Reserved Number of hours reserved Number of hours % of hours reserved % of hours reserved % of hours reserved Days to Correction * Avg. number of days to correction	in the month in the month year-to-date in the month in the month in the month year-to-date in the month year-to-date in the month	3 744 0.40% 0.40% 5 9,000 0.06% 0.06% 10 744 1.34% 1.34%	2 696 0.29% 0.35% 11 8,440 0.13% 0.09% 25 696 3.59% 2.43%	0 743 0.00% 0.23% 0 8,995 0.00% 0.06% 1 743 0.13% 1.65%	3 720 0.42% 0.28% 3 8,724 0.03% 0.05% 8 720 1.11% 1.52%	1 744 0.13% 0.25% 1 8,987 0.01% 0.05% 2 744 0.27% 1.26%	8 720 1.11% 0.39% 20 8,725 0.23% 0.08% 32 720 4.44% 1.79%	0 744 0.00% 0.33% 0 9,038 0.00% 0.06% 8 744 1.08% 1.68%	0 744 0.00% 0.29% 0 9,048 0.00% 0.06% 13 744 1.75% 1.69%	2 720 0.28% 0.29% 7 8,713 0.08% 0.06% 10 720 1.39% 1.66%	0 744 0.00% 0.26% 0 8,960 0.00% 0.05% 3 744 0.40% 1.53%	0 721 0.00% 0.24% 0 8,724 0.00% 0.05% 5 721 0.69% 1.46%	1 744 0.13% 0.23% 1 9,034 0.01% 0.05% 11 744 1.48% 1.46%
Hour Corrections Number of hours with corrections Number of hours % of hours with corrections % of hours with corrections Interval Corrections Number of intervals corrected Number of intervals % of intervals corrected % of intervals corrected Hours Reserved Number of hours reserved Number of hours % of hours reserved % of hours reserved % of hours reserved Days to Correction Avg. number of days to correction Avg. number of days to correction	in the month in the month year-to-date in the month in the month in the month year-to-date in the month year-to-date in the month	3 744 0.40% 0.40% 5 9,000 0.06% 0.06% 10 744 1.34% 1.34%	2 696 0.29% 0.35% 11 8,440 0.13% 0.09% 25 696 3.59% 2.43%	0 743 0.00% 0.23% 0 8,995 0.00% 0.06% 1 743 0.13% 1.65%	3 720 0.42% 0.28% 3 8,724 0.03% 0.05% 8 720 1.11% 1.52%	1 744 0.13% 0.25% 1 8,987 0.01% 0.05% 2 744 0.27% 1.26%	8 720 1.11% 0.39% 20 8,725 0.23% 0.08% 32 720 4.44% 1.79%	0 744 0.00% 0.33% 0 9,038 0.00% 0.06% 8 744 1.08% 1.68%	0 744 0.00% 0.29% 0 9,048 0.00% 0.06% 13 744 1.75% 1.69%	2 720 0.28% 0.29% 7 8,713 0.08% 0.06% 10 720 1.39% 1.66%	0 744 0.00% 0.26% 0 8,960 0.00% 0.05% 3 744 0.40% 1.53%	0 721 0.00% 0.24% 0 8,724 0.00% 0.05% 5 721 0.69% 1.46%	1 744 0.13% 0.23% 1 9,034 0.01% 0.05% 11 744 1.48% 1.46%

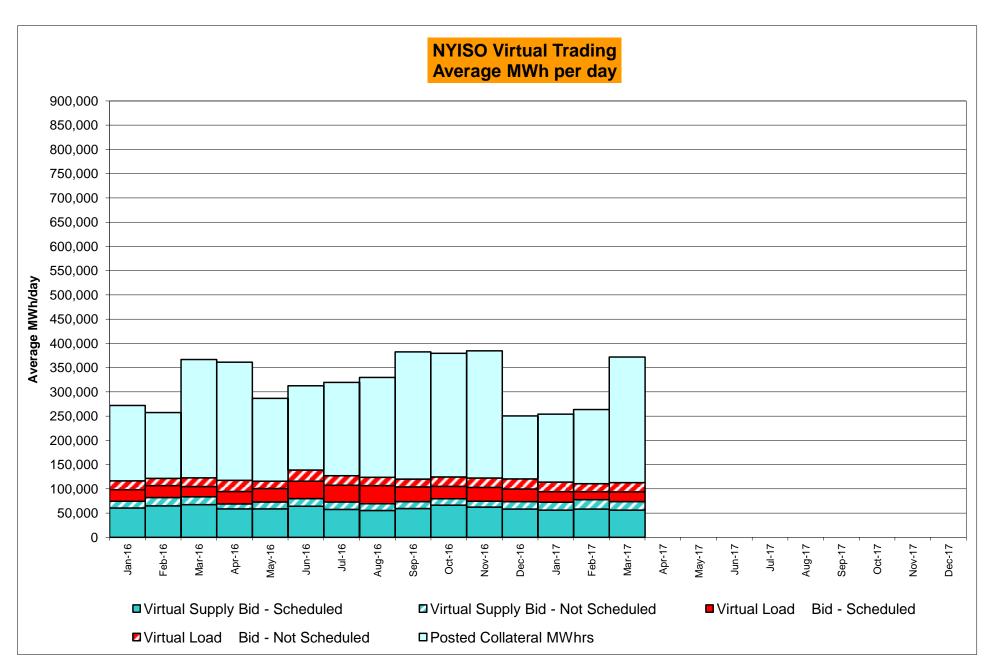
^{*} Calendar days from reservation date.

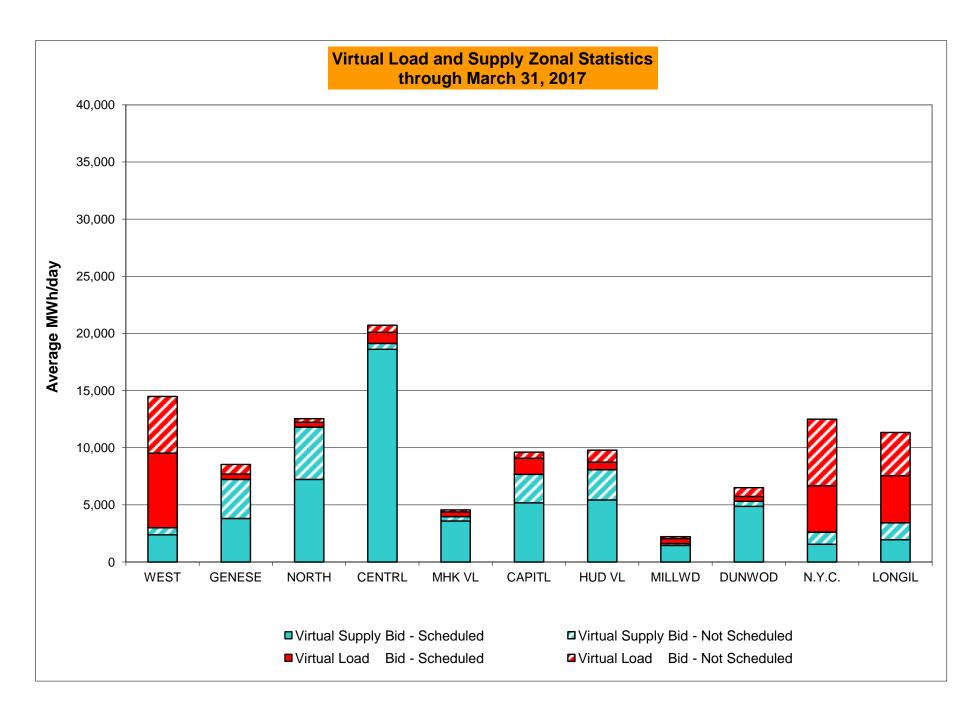
Market Mitigation and Analysis Prepared: 4/7/2017 10:27 AM





^{*} Calendar days from reservation date.



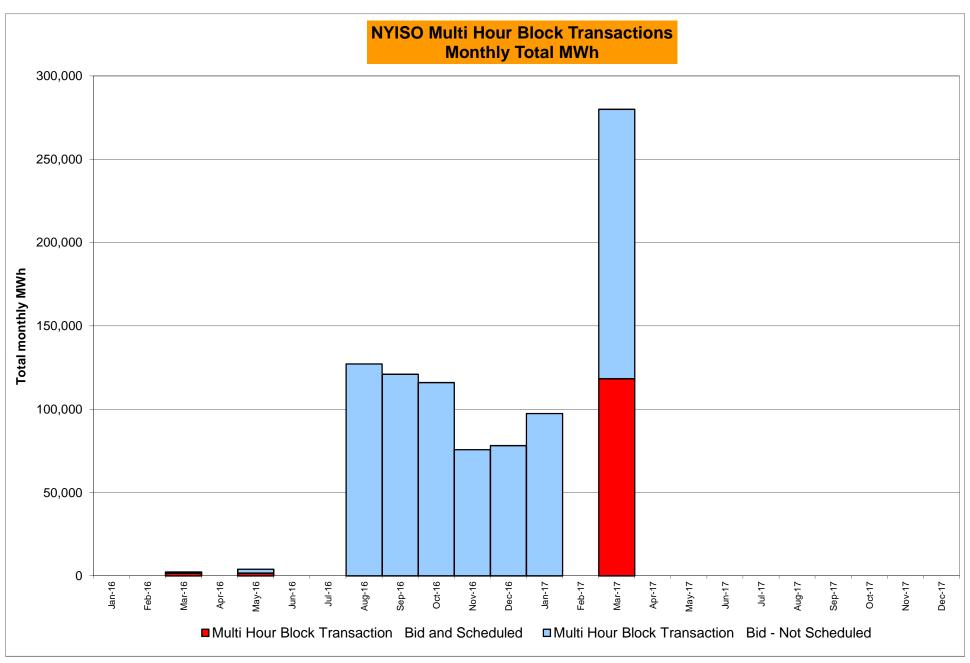


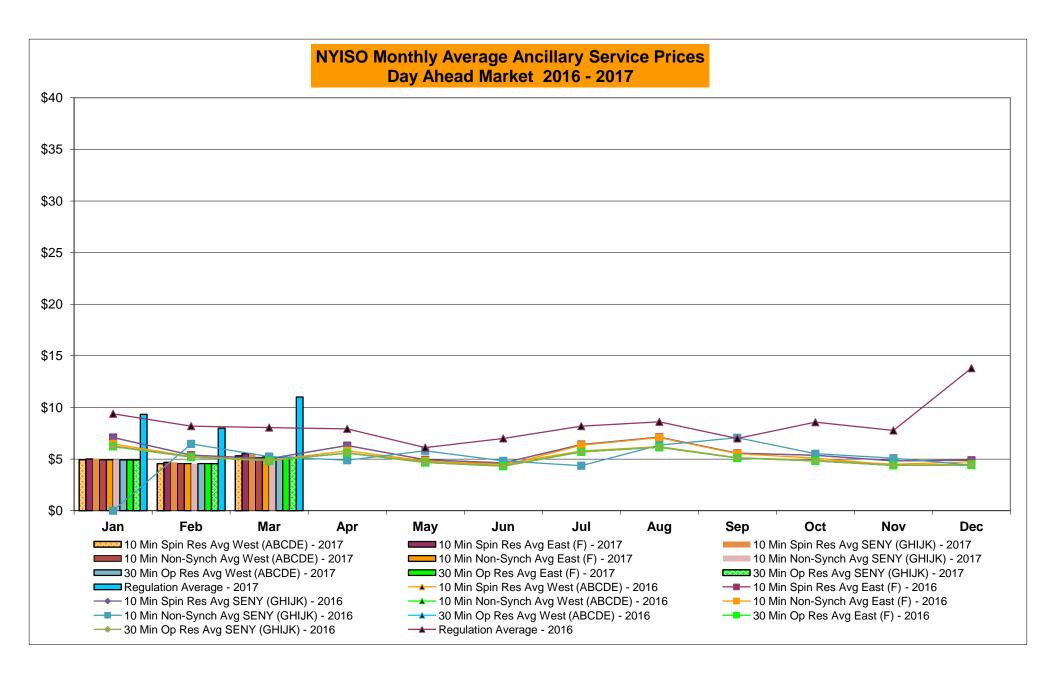
Virtual Load and Supply Zonal Statistics (Average MWh/day) - 2017 **Virtual Load Bid Virtual Supply Bid Virtual Load Bid Virtual Supply Bid Virtual Load Bid Virtual Supply Bid** Not Not Not Not Not Not Date Zone Scheduled Scheduled Scheduled Scheduled Zone Date Scheduled Scheduled Scheduled Scheduled Date Scheduled Scheduled Scheduled Scheduled Zone DUNWOD WEST MHK VL 6,094 337 Jan-17 2,022 Jan-17 304 832 5,708 Jan-17 5,795 2,019 566 202 131 389 Feb-17 3,771 4,772 3,346 567 Feb-17 422 100 2,459 293 Feb-17 193 585 5,966 424 6.522 2,386 407 378 763 4.871 439 Mar-17 4.960 616 Mar-17 186 3,594 Mar-17 436 Apr-17 Apr-17 Apr-17 May-17 May-17 May-17 Jun-17 Jun-17 Jun-17 Jul-17 Jul-17 Jul-17 Aug-17 Aug-17 Aug-17 Sep-17 Sep-17 Sep-17 Oct-17 Oct-17 Oct-17 Nov-17 Nov-17 Nov-17 Dec-17 Dec-17 Dec-17 GENESE 654 1,282 3,652 2,482 CAPITL N.Y.C. Jan-17 5,474 Jan-17 Jan-17 1,291 666 3,990 3,861 5,761 1,543 1,008 Feb-17 276 3.782 3,206 Feb-17 409 Feb-17 600 1.115 3,432 3,798 4,622 5,309 1,712 1.219 Mar-17 480 838 3,806 3,419 Mar-17 1,409 528 5,186 2,484 Mar-17 4,052 5,826 1,058 1,561 Apr-17 Apr-17 Apr-17 May-17 May-17 May-17 Jun-17 Jun-17 Jun-17 Jul-17 Jul-17 Jul-17 Aug-17 Aug-17 Aug-17 Sep-17 Sep-17 Sep-17 Oct-17 Oct-17 Oct-17 Nov-17 Nov-17 Nov-17 Dec-17 Dec-17 Dec-17 NORTH 655 HUD VL Jan-17 817 3,064 LONGIL 3,788 Jan-17 316 6,415 3,473 5,317 Jan-17 3,559 1,354 1,367 911 Feb-17 465 338 7,504 4,006 Feb-17 1,292 915 Feb-17 3,341 3,127 1,653 1,667 6,266 3,873 Mar-17 426 311 7,227 4,576 Mar-17 659 1,048 5,427 2,652 Mar-17 4,133 3,779 1,958 1,463 Apr-17 Apr-17 Apr-17 May-17 May-17 May-17 Jun-17 Jun-17 Jun-17 Jul-17 Jul-17 Jul-17 Aug-17 Aug-17 Aug-17 Sep-17 Sep-17 Sep-17 Oct-17 Oct-17 Oct-17 Nov-17 Nov-17 Nov-17 Dec-17 Dec-17 Dec-17 CENTRL Jan-17 1,482 455 22,561 196 MILLWD Jan-17 435 91 1,422 128 NYISO Jan-17 21,713 19,719 56,001 16,436 Feb-17 707 177 20,639 320 Feb-17 202 74 1,555 164 Feb-17 16,405 16,406 58,312 19,537 979 Mar-17 605 18,610 518 Mar-17 454 157 1,452 158 Mar-17 19.956 19,002 56,078 17,759 Apr-17 Apr-17 Apr-17 May-17 May-17 May-17 Jun-17 Jun-17 Jun-17 Jul-17 Jul-17 Jul-17 Aug-17 Aug-17 Aug-17 Sep-17 Sep-17 Sep-17 Oct-17 Oct-17 Oct-17 Nov-17 Nov-17 Nov-17

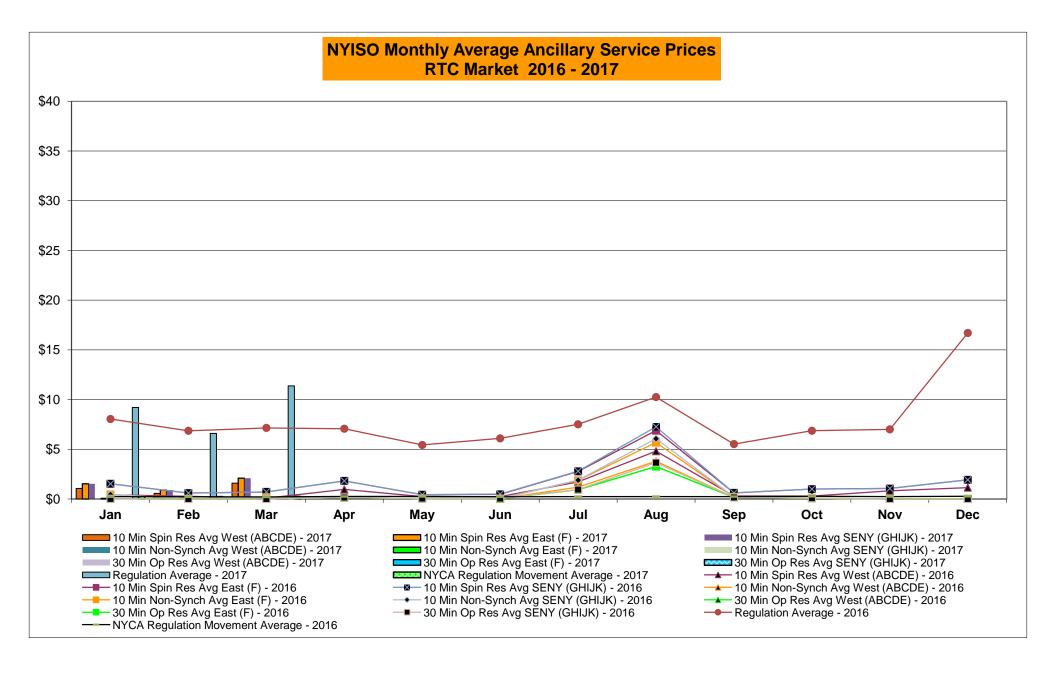
Dec-17

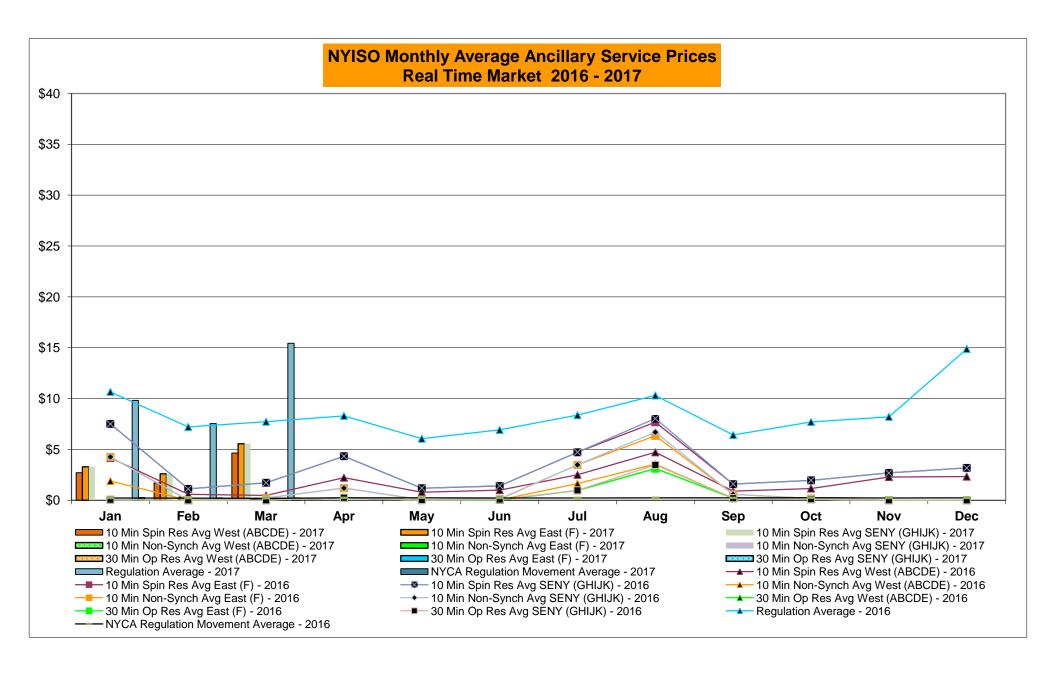
Dec-17

Dec-17



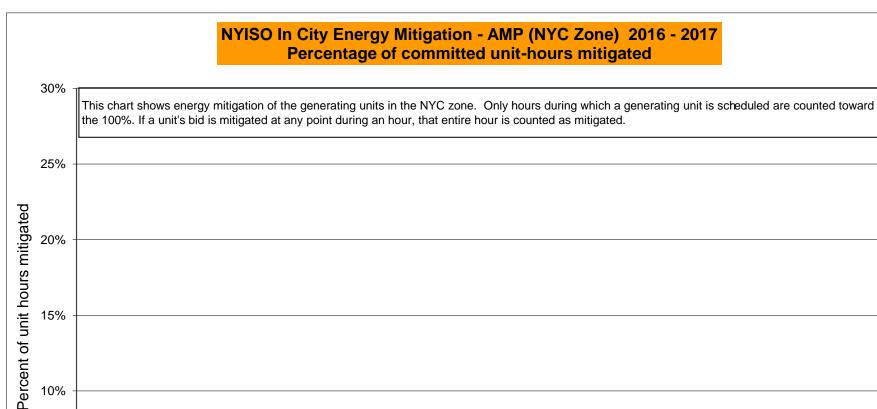






NYISO Markets Ancillary Services Statistics - Unweighted Price (\$/MWH)

	111100 11	idi Noto A	iloillai y C	CI VICCS (<u>Julious</u>	Onwe	igiitea i	1100 (ψ	141 4 4 1 1/			
<u>2017</u>	<u>January</u>	<u>February</u>	<u>March</u>	<u>April</u>	<u>May</u>	<u>June</u>	<u>July</u>	<u>August</u>	<u>September</u>	October	November	<u>December</u>
Day Ahead Market												
10 Min Spin SENY (GHIJK)	5.01	4.68	5.53									
10 Min Spin East (F)	5.01	4.68	5.53									
10 Min Spin West (ABCDE) 10 Min Non Synch SENY (GHIJK)	4.94 4.94	4.56 4.57	5.31 5.20									
10 Min Non Synch East (F)	4.94	4.57	5.20									
10 Min Non Synch West (ABCDE)	4.92	4.56	5.17									
30 Min SENY (GHIJK)	4.92	4.56	5.17									
30 Min East (F)	4.92	4.56	5.17									
30 Min West (ABCDE)	4.92	4.56	5.17									
Regulation	9.34	7.99	11.01									
RTC Market												
10 Min Spin SENY (GHIJK)	1.53	0.89	2.08									
10 Min Spin East (F)	1.53	0.89	2.08									
10 Min Spin West (ABCDE)	1.06	0.55	1.58									
10 Min Non Synch SENY (GHIJK)	0.06	0.06	0.10									
10 Min Non Synch East (F)	0.06	0.06	0.10									
10 Min Non Synch West (ABCDE) 30 Min SENY (GHIJK)	0.00 0.00	0.00 0.00	0.10 0.10									
30 Min East (F)	0.00	0.00	0.10									
30 Min West (ABCDE)	0.00	0.00	0.10									
Regulation	9.21	6.59	11.37									
NYCA Regulation Movement	0.27	0.24	0.25									
Real Time Market												
10 Min Spin SENY (GHIJK)	3.29	2.61	5.56									
10 Min Spin East (F)	3.29	2.61	5.56									
10 Min Spin West (ABCDE)	2.71	1.71	4.65									
10 Min Non Synch SENY (GHIJK)	0.00	0.31	0.17									
10 Min Non Synch East (F)	0.00	0.31	0.17									
10 Min Non Synch West (ABCDE)	0.00	0.00	0.13									
30 Min SENY (GHIJK)	0.00	0.00	0.12									
30 Min East (F)	0.00	0.00	0.12									
30 Min West (ABCDE) Regulation	0.00 9.83	0.00 7.54	0.12 15.44									
NYCA Regulation Movement	0.27	0.24	0.25									
····galation more men	0.2.	0.2 .	0.20									
<u>2016</u>	<u>January</u>	<u>February</u>	<u>March</u>	<u>April</u>	<u>May</u>	<u>June</u>	<u>July</u>	<u>August</u>	<u>September</u>	<u>October</u>	November	<u>December</u>
Day Ahead Market												
<u>Day Ahead Market</u> 10 Min Spin SENY (GHIJK)	7.09	5.38	5.04	6.31	4.93	4.62	6.41	7.12	5.57	5.37	4.83	4.89
Day Ahead Market 10 Min Spin SENY (GHIJK) 10 Min Spin East (F)	7.09 7.09	5.38 5.38	5.04 5.04	6.31 6.31	4.93 4.93	4.62 4.62	6.41 6.41	7.12 7.12	5.57 5.57	5.37 5.37	4.83 4.83	4.89 4.89
Day Ahead Market 10 Min Spin SENY (GHIJK) 10 Min Spin East (F) 10 Min Spin West (ABCDE)	7.09 7.09 6.28	5.38 5.38 5.25	5.04 5.04 4.84	6.31 6.31 5.60	4.93 4.93 4.77	4.62 4.62 4.52	6.41 6.41 5.78	7.12 7.12 6.20	5.57 5.57 5.14	5.37 5.37 4.89	4.83 4.83 4.50	4.89 4.89 4.73
Day Ahead Market 10 Min Spin SENY (GHIJK) 10 Min Spin East (F) 10 Min Spin West (ABCDE) 10 Min Non Synch SENY (GHIJK)	7.09 7.09 6.28 6.47	5.38 5.38 5.25 5.25	5.04 5.04 4.84 4.88	6.31 6.31 5.60 5.80	4.93 4.93 4.77 4.83	4.62 4.62 4.52 4.36	6.41 6.41 5.78 6.34	7.12 7.12 6.20 7.07	5.57 5.57 5.14 5.52	5.37 5.37 4.89 5.09	4.83 4.83 4.50 4.43	4.89 4.89 4.73 4.49
Day Ahead Market 10 Min Spin SENY (GHIJK) 10 Min Spin East (F) 10 Min Spin West (ABCDE) 10 Min Non Synch SENY (GHIJK) 10 Min Non Synch East (F)	7.09 7.09 6.28 6.47 6.47	5.38 5.38 5.25 5.25 5.25	5.04 5.04 4.84 4.88 4.88	6.31 6.31 5.60 5.80 5.80	4.93 4.93 4.77 4.83 4.83	4.62 4.62 4.52 4.36 4.36	6.41 6.41 5.78 6.34 6.34	7.12 7.12 6.20 7.07 7.07	5.57 5.57 5.14 5.52 5.52	5.37 5.37 4.89 5.09 5.09	4.83 4.83 4.50 4.43 4.43	4.89 4.89 4.73 4.49 4.49
Day Ahead Market 10 Min Spin SENY (GHIJK) 10 Min Spin East (F) 10 Min Spin West (ABCDE) 10 Min Non Synch SENY (GHIJK)	7.09 7.09 6.28 6.47 6.47 6.23	5.38 5.38 5.25 5.25 5.25 5.25	5.04 5.04 4.84 4.88	6.31 6.31 5.60 5.80 5.80 5.58	4.93 4.93 4.77 4.83	4.62 4.62 4.52 4.36 4.36 4.32	6.41 6.41 5.78 6.34	7.12 7.12 6.20 7.07	5.57 5.57 5.14 5.52	5.37 5.37 4.89 5.09 5.09 4.82	4.83 4.83 4.50 4.43 4.43	4.89 4.89 4.73 4.49 4.49
Day Ahead Market 10 Min Spin SENY (GHIJK) 10 Min Spin East (F) 10 Min Spin West (ABCDE) 10 Min Non Synch SENY (GHIJK) 10 Min Non Synch East (F) 10 Min Non Synch West (ABCDE)	7.09 7.09 6.28 6.47 6.47	5.38 5.38 5.25 5.25 5.25	5.04 5.04 4.84 4.88 4.88 4.84	6.31 6.31 5.60 5.80 5.80	4.93 4.93 4.77 4.83 4.83 4.68	4.62 4.62 4.52 4.36 4.36	6.41 6.41 5.78 6.34 6.34 5.72	7.12 7.12 6.20 7.07 7.07 6.15	5.57 5.57 5.14 5.52 5.52 5.10	5.37 5.37 4.89 5.09 5.09	4.83 4.83 4.50 4.43 4.43	4.89 4.89 4.73 4.49 4.49
Day Ahead Market 10 Min Spin SENY (GHIJK) 10 Min Spin East (F) 10 Min Spin West (ABCDE) 10 Min Non Synch SENY (GHIJK) 10 Min Non Synch East (F) 10 Min Non Synch West (ABCDE) 30 Min SENY (GHIJK) 30 Min East (F) 30 Min West (ABCDE)	7.09 7.09 6.28 6.47 6.47 6.23 6.23 6.23 6.23	5.38 5.38 5.25 5.25 5.25 5.20 5.20 5.20 5.20	5.04 5.04 4.84 4.88 4.88 4.84	6.31 6.31 5.60 5.80 5.80 5.58 5.58 5.58	4.93 4.93 4.77 4.83 4.83 4.68 4.67 4.67	4.62 4.62 4.52 4.36 4.36 4.32 4.32 4.32	6.41 6.41 5.78 6.34 6.34 5.72 5.70 5.70	7.12 7.12 6.20 7.07 7.07 6.15 6.15 6.15	5.57 5.57 5.14 5.52 5.52 5.10 5.10 5.10	5.37 5.37 4.89 5.09 5.09 4.82 4.82 4.82 4.82	4.83 4.83 4.50 4.43 4.43 4.39 4.39 4.39	4.89 4.89 4.73 4.49 4.43 4.43 4.43
Day Ahead Market 10 Min Spin SENY (GHIJK) 10 Min Spin East (F) 10 Min Spin West (ABCDE) 10 Min Non Synch SENY (GHIJK) 10 Min Non Synch East (F) 10 Min Non Synch West (ABCDE) 30 Min SENY (GHIJK) 30 Min East (F)	7.09 7.09 6.28 6.47 6.47 6.23 6.23 6.23	5.38 5.38 5.25 5.25 5.25 5.20 5.20 5.20	5.04 5.04 4.84 4.88 4.88 4.84 4.84	6.31 6.31 5.60 5.80 5.58 5.58 5.58	4.93 4.93 4.77 4.83 4.83 4.68 4.67	4.62 4.62 4.52 4.36 4.36 4.32 4.32	6.41 6.41 5.78 6.34 6.34 5.72 5.70	7.12 7.12 6.20 7.07 7.07 6.15 6.15	5.57 5.57 5.14 5.52 5.52 5.10 5.10	5.37 5.37 4.89 5.09 5.09 4.82 4.82 4.82	4.83 4.83 4.50 4.43 4.43 4.39 4.39	4.89 4.89 4.73 4.49 4.43 4.43
Day Ahead Market 10 Min Spin SENY (GHIJK) 10 Min Spin East (F) 10 Min Spin West (ABCDE) 10 Min Non Synch SENY (GHIJK) 10 Min Non Synch East (F) 10 Min Non Synch West (ABCDE) 30 Min SENY (GHIJK) 30 Min East (F) 30 Min West (ABCDE) Regulation RTC Market	7.09 7.09 6.28 6.47 6.47 6.23 6.23 6.23 6.23 9.39	5.38 5.38 5.25 5.25 5.25 5.20 5.20 5.20 5.20 8.19	5.04 5.04 4.84 4.88 4.88 4.84 4.84 4.84 8.05	6.31 5.60 5.80 5.80 5.58 5.58 5.58 7.93	4.93 4.93 4.77 4.83 4.83 4.68 4.67 4.67 4.67	4.62 4.62 4.52 4.36 4.36 4.32 4.32 4.32 4.32 7.00	6.41 6.41 5.78 6.34 6.34 5.72 5.70 5.70 8.19	7.12 7.12 6.20 7.07 7.07 6.15 6.15 6.15 8.61	5.57 5.57 5.14 5.52 5.52 5.10 5.10 5.10 7.00	5.37 5.37 4.89 5.09 5.09 4.82 4.82 4.82 4.82 8.57	4.83 4.83 4.50 4.43 4.43 4.39 4.39 4.39 7.77	4.89 4.89 4.73 4.49 4.43 4.43 4.43 4.43 13.80
Day Ahead Market 10 Min Spin SENY (GHIJK) 10 Min Spin East (F) 10 Min Spin West (ABCDE) 10 Min Non Synch SENY (GHIJK) 10 Min Non Synch East (F) 10 Min Non Synch West (ABCDE) 30 Min SENY (GHIJK) 30 Min East (F) 30 Min West (ABCDE) Regulation RTC Market 10 Min Spin SENY (GHIJK)	7.09 7.09 6.28 6.47 6.47 6.23 6.23 6.23 6.23 9.39	5.38 5.38 5.25 5.25 5.25 5.20 5.20 5.20 5.20 8.19	5.04 5.04 4.84 4.88 4.88 4.84 4.84 4.84 8.05	6.31 6.31 5.60 5.80 5.58 5.58 5.58 5.58 7.93	4.93 4.93 4.77 4.83 4.83 4.68 4.67 4.67 4.67 6.11	4.62 4.62 4.52 4.36 4.36 4.32 4.32 4.32 7.00	6.41 6.41 5.78 6.34 6.34 5.72 5.70 5.70 5.70 8.19	7.12 7.12 6.20 7.07 7.07 6.15 6.15 6.15 8.61	5.57 5.57 5.14 5.52 5.52 5.10 5.10 5.10 7.00	5.37 5.37 4.89 5.09 5.09 4.82 4.82 4.82 4.82 8.57	4.83 4.83 4.50 4.43 4.43 4.39 4.39 4.39 7.77	4.89 4.89 4.73 4.49 4.43 4.43 4.43 13.80
Day Ahead Market 10 Min Spin SENY (GHIJK) 10 Min Spin East (F) 10 Min Spin West (ABCDE) 10 Min Non Synch SENY (GHIJK) 10 Min Non Synch East (F) 10 Min Non Synch West (ABCDE) 30 Min SENY (GHIJK) 30 Min East (F) 30 Min West (ABCDE) Regulation RTC Market 10 Min Spin SENY (GHIJK) 10 Min Spin East (F)	7.09 7.09 6.28 6.47 6.47 6.23 6.23 6.23 6.23 9.39	5.38 5.38 5.25 5.25 5.25 5.20 5.20 5.20 5.20 8.19	5.04 5.04 4.84 4.88 4.88 4.84 4.84 4.84 8.05	6.31 5.60 5.80 5.80 5.58 5.58 5.58 7.93	4.93 4.93 4.77 4.83 4.83 4.68 4.67 4.67 4.67 6.11	4.62 4.62 4.52 4.36 4.36 4.32 4.32 4.32 7.00	6.41 6.41 5.78 6.34 6.34 5.72 5.70 5.70 5.70 8.19	7.12 7.12 6.20 7.07 7.07 6.15 6.15 6.15 8.61 7.26 6.88	5.57 5.57 5.14 5.52 5.52 5.10 5.10 5.10 7.00	5.37 5.37 4.89 5.09 5.09 4.82 4.82 4.82 4.82 0.99	4.83 4.83 4.50 4.43 4.43 4.39 4.39 4.39 7.77	4.89 4.89 4.73 4.49 4.43 4.43 4.43 13.80
Day Ahead Market 10 Min Spin SENY (GHIJK) 10 Min Spin East (F) 10 Min Spin West (ABCDE) 10 Min Non Synch SENY (GHIJK) 10 Min Non Synch East (F) 10 Min Non Synch West (ABCDE) 30 Min SENY (GHIJK) 30 Min East (F) 30 Min West (ABCDE) Regulation RTC Market 10 Min Spin SENY (GHIJK) 10 Min Spin East (F) 10 Min Spin West (ABCDE)	7.09 7.09 6.28 6.47 6.47 6.23 6.23 6.23 6.23 9.39	5.38 5.38 5.25 5.25 5.25 5.20 5.20 5.20 5.20 8.19 0.59 0.59 0.26	5.04 5.04 4.84 4.88 4.88 4.84 4.84 4.84 6.05	6.31 5.60 5.80 5.58 5.58 5.58 5.58 7.93	4.93 4.93 4.77 4.83 4.83 4.68 4.67 4.67 4.67 6.11	4.62 4.62 4.52 4.36 4.36 4.32 4.32 4.32 4.32 7.00	6.41 6.41 5.78 6.34 6.34 5.72 5.70 5.70 5.70 8.19	7.12 7.12 6.20 7.07 7.07 6.15 6.15 6.15 8.61 7.26 6.88 4.80	5.57 5.57 5.14 5.52 5.52 5.10 5.10 5.10 7.00	5.37 5.37 4.89 5.09 5.09 4.82 4.82 4.82 4.82 9.57	4.83 4.83 4.50 4.43 4.43 4.39 4.39 4.39 7.77	4.89 4.89 4.73 4.49 4.43 4.43 4.43 13.80 1.92 1.92 1.14
Day Ahead Market 10 Min Spin SENY (GHIJK) 10 Min Spin East (F) 10 Min Spin West (ABCDE) 10 Min Non Synch SENY (GHIJK) 10 Min Non Synch East (F) 10 Min Non Synch West (ABCDE) 30 Min SENY (GHIJK) 30 Min East (F) 30 Min West (ABCDE) Regulation RTC Market 10 Min Spin SENY (GHIJK) 10 Min Spin West (ABCDE) 10 Min Spin West (ABCDE)	7.09 7.09 6.28 6.47 6.47 6.23 6.23 6.23 9.39 1.53 1.53 0.42 0.45	5.38 5.38 5.25 5.25 5.25 5.20 5.20 5.20 5.20 8.19 0.59 0.59 0.26 0.00	5.04 5.04 4.84 4.88 4.88 4.84 4.84 4.84 9.05 0.71 0.71 0.08 0.17	6.31 6.31 5.60 5.80 5.58 5.58 5.58 5.58 7.93 1.81 1.81 0.95 0.14	4.93 4.93 4.77 4.83 4.83 4.68 4.67 4.67 4.67 6.11 0.43 0.43 0.23 0.05	4.62 4.62 4.52 4.36 4.36 4.32 4.32 4.32 4.32 7.00 0.49 0.46 0.24 0.05	6.41 6.41 5.78 6.34 6.34 5.72 5.70 5.70 8.19 2.79 2.77 1.72 1.89	7.12 7.12 6.20 7.07 7.07 6.15 6.15 6.15 8.61 7.26 6.88 4.80 6.06	5.57 5.57 5.14 5.52 5.52 5.10 5.10 5.10 7.00	5.37 5.37 4.89 5.09 5.09 4.82 4.82 4.82 4.82 9.57	4.83 4.83 4.50 4.43 4.43 4.39 4.39 4.39 7.77	4.89 4.89 4.73 4.49 4.43 4.43 4.43 13.80 1.92 1.92 1.14 0.00
Day Ahead Market 10 Min Spin SENY (GHIJK) 10 Min Spin East (F) 10 Min Spin West (ABCDE) 10 Min Non Synch SENY (GHIJK) 10 Min Non Synch East (F) 10 Min Non Synch West (ABCDE) 30 Min SENY (GHIJK) 30 Min East (F) 30 Min West (ABCDE) Regulation RTC Market 10 Min Spin SENY (GHIJK) 10 Min Spin West (ABCDE) 10 Min Spin West (ABCDE) 10 Min Non Synch SENY (GHIJK) 10 Min Non Synch SENY (GHIJK)	7.09 7.09 6.28 6.47 6.47 6.23 6.23 6.23 9.39 1.53 1.53 0.42 0.45	5.38 5.38 5.25 5.25 5.25 5.20 5.20 5.20 5.20 8.19 0.59 0.59 0.26 0.00 0.00	5.04 5.04 4.84 4.88 4.88 4.84 4.84 4.84 8.05 0.71 0.71 0.08 0.17 0.17	6.31 6.31 5.60 5.80 5.58 5.58 5.58 5.58 7.93 1.81 1.81 0.95 0.14 0.14	4.93 4.93 4.77 4.83 4.83 4.68 4.67 4.67 4.67 6.11 0.43 0.43 0.23 0.05 0.05	4.62 4.62 4.52 4.36 4.36 4.32 4.32 4.32 7.00 0.49 0.46 0.24 0.05 0.02	6.41 6.41 5.78 6.34 6.34 5.72 5.70 5.70 5.70 8.19 2.79 2.77 1.72 1.89 1.87	7.12 7.12 6.20 7.07 7.07 6.15 6.15 6.15 8.61 7.26 6.88 4.80 6.06 5.67	5.57 5.57 5.14 5.52 5.52 5.10 5.10 5.10 7.00 0.61 0.61 0.30 0.21 0.21	5.37 5.37 4.89 5.09 5.09 4.82 4.82 4.82 4.82 8.57 0.99 0.99 0.29 0.09	4.83 4.83 4.50 4.43 4.43 4.39 4.39 4.39 7.77 1.05 1.05 0.82 0.00 0.00	4.89 4.89 4.73 4.49 4.43 4.43 4.43 13.80 1.92 1.92 1.14 0.00 0.00
Day Ahead Market 10 Min Spin SENY (GHIJK) 10 Min Spin East (F) 10 Min Spin West (ABCDE) 10 Min Non Synch SENY (GHIJK) 10 Min Non Synch East (F) 10 Min Non Synch West (ABCDE) 30 Min SENY (GHIJK) 30 Min East (F) 30 Min West (ABCDE) Regulation RTC Market 10 Min Spin SENY (GHIJK) 10 Min Spin West (ABCDE) 10 Min Spin West (ABCDE) 10 Min Non Synch SENY (GHIJK) 10 Min Non Synch SENY (GHIJK)	7.09 7.09 6.28 6.47 6.47 6.23 6.23 6.23 6.23 9.39 1.53 1.53 0.42 0.45 0.45	5.38 5.38 5.25 5.25 5.25 5.20 5.20 5.20 5.20 8.19 0.59 0.59 0.26 0.00 0.00	5.04 5.04 4.84 4.88 4.88 4.84 4.84 4.84 8.05 0.71 0.71 0.08 0.17 0.17 0.00	6.31 6.31 5.60 5.80 5.58 5.58 5.58 5.58 7.93 1.81 1.81 0.95 0.14 0.14 0.14	4.93 4.93 4.77 4.83 4.83 4.68 4.67 4.67 4.67 6.11 0.43 0.43 0.23 0.05 0.05 0.04	4.62 4.62 4.52 4.36 4.36 4.32 4.32 4.32 7.00 0.49 0.46 0.24 0.05 0.02 0.02	6.41 6.41 5.78 6.34 6.34 5.72 5.70 5.70 5.70 8.19 2.79 2.77 1.72 1.89 1.87 1.18	7.12 7.12 6.20 7.07 7.07 6.15 6.15 6.15 8.61 7.26 6.88 4.80 6.06 5.67 3.80	5.57 5.57 5.14 5.52 5.52 5.10 5.10 5.10 7.00 0.61 0.61 0.30 0.21 0.21 0.16	5.37 5.37 4.89 5.09 5.09 4.82 4.82 4.82 4.82 8.57 0.99 0.99 0.29 0.09 0.09	4.83 4.83 4.50 4.43 4.43 4.39 4.39 4.39 7.77 1.05 1.05 0.82 0.00 0.00	4.89 4.89 4.73 4.49 4.43 4.43 4.43 13.80 1.92 1.92 1.14 0.00 0.00 0.00
Day Ahead Market 10 Min Spin SENY (GHIJK) 10 Min Spin East (F) 10 Min Spin West (ABCDE) 10 Min Non Synch SENY (GHIJK) 10 Min Non Synch East (F) 10 Min Non Synch West (ABCDE) 30 Min SENY (GHIJK) 30 Min East (F) 30 Min West (ABCDE) Regulation RTC Market 10 Min Spin SENY (GHIJK) 10 Min Spin West (ABCDE) 10 Min Spin West (ABCDE) 10 Min Non Synch SENY (GHIJK) 10 Min Non Synch SENY (GHIJK)	7.09 7.09 6.28 6.47 6.47 6.23 6.23 6.23 9.39 1.53 1.53 0.42 0.45	5.38 5.38 5.25 5.25 5.25 5.20 5.20 5.20 5.20 8.19 0.59 0.59 0.26 0.00 0.00	5.04 5.04 4.84 4.88 4.88 4.84 4.84 4.84 8.05 0.71 0.71 0.08 0.17 0.17	6.31 6.31 5.60 5.80 5.58 5.58 5.58 5.58 7.93 1.81 1.81 0.95 0.14 0.14	4.93 4.93 4.77 4.83 4.83 4.68 4.67 4.67 4.67 6.11 0.43 0.43 0.23 0.05 0.05	4.62 4.62 4.52 4.36 4.36 4.32 4.32 4.32 7.00 0.49 0.46 0.24 0.05 0.02	6.41 6.41 5.78 6.34 6.34 5.72 5.70 5.70 5.70 8.19 2.79 2.77 1.72 1.89 1.87	7.12 7.12 6.20 7.07 7.07 6.15 6.15 6.15 8.61 7.26 6.88 4.80 6.06 5.67	5.57 5.57 5.14 5.52 5.52 5.10 5.10 5.10 7.00 0.61 0.61 0.30 0.21 0.21	5.37 5.37 4.89 5.09 5.09 4.82 4.82 4.82 4.82 8.57 0.99 0.99 0.29 0.09	4.83 4.83 4.50 4.43 4.43 4.39 4.39 4.39 7.77 1.05 1.05 0.82 0.00 0.00	4.89 4.89 4.73 4.49 4.43 4.43 4.43 13.80 1.92 1.92 1.14 0.00 0.00
Day Ahead Market 10 Min Spin SENY (GHIJK) 10 Min Spin East (F) 10 Min Spin West (ABCDE) 10 Min Non Synch SENY (GHIJK) 10 Min Non Synch East (F) 10 Min Non Synch West (ABCDE) 30 Min SENY (GHIJK) 30 Min East (F) 30 Min West (ABCDE) Regulation RTC Market 10 Min Spin SENY (GHIJK) 10 Min Spin East (F) 10 Min Spin West (ABCDE) 10 Min Non Synch SENY (GHIJK) 10 Min Non Synch East (F) 10 Min Non Synch West (ABCDE) 30 Min Non Synch West (ABCDE)	7.09 7.09 6.28 6.47 6.47 6.23 6.23 6.23 6.23 9.39 1.53 1.53 0.42 0.45 0.45 0.04 0.01	5.38 5.38 5.25 5.25 5.25 5.20 5.20 5.20 5.20 8.19 0.59 0.59 0.26 0.00 0.00 0.00	5.04 5.04 4.84 4.88 4.88 4.84 4.84 4.84 8.05 0.71 0.71 0.08 0.17 0.17 0.00 0.00	6.31 5.60 5.80 5.58 5.58 5.58 5.58 7.93 1.81 1.81 0.95 0.14 0.14 0.14	4.93 4.93 4.77 4.83 4.83 4.68 4.67 4.67 4.67 6.11 0.43 0.43 0.23 0.05 0.05 0.04 0.04	4.62 4.62 4.52 4.36 4.36 4.32 4.32 4.32 7.00 0.49 0.46 0.24 0.05 0.02 0.02 0.02	6.41 6.41 5.78 6.34 6.34 5.72 5.70 5.70 5.70 8.19 2.79 2.77 1.72 1.89 1.87 1.18 0.94	7.12 7.12 6.20 7.07 7.07 6.15 6.15 6.15 8.61 7.26 6.88 4.80 6.06 5.67 3.80 3.65	5.57 5.57 5.14 5.52 5.52 5.10 5.10 5.10 7.00 0.61 0.61 0.30 0.21 0.21 0.16 0.15	5.37 5.37 4.89 5.09 5.09 4.82 4.82 4.82 4.82 9.57 0.99 0.99 0.29 0.09 0.09 0.08	4.83 4.83 4.50 4.43 4.43 4.39 4.39 4.39 7.77 1.05 1.05 0.82 0.00 0.00 0.00	4.89 4.89 4.73 4.49 4.43 4.43 4.43 13.80 1.92 1.92 1.14 0.00 0.00 0.00 0.00 0.00
Day Ahead Market 10 Min Spin SENY (GHIJK) 10 Min Spin East (F) 10 Min Spin West (ABCDE) 10 Min Non Synch SENY (GHIJK) 10 Min Non Synch East (F) 10 Min Non Synch West (ABCDE) 30 Min SENY (GHIJK) 30 Min East (F) 30 Min West (ABCDE) Regulation RTC Market 10 Min Spin SENY (GHIJK) 10 Min Spin East (F) 10 Min Spin West (ABCDE) 10 Min Non Synch SENY (GHIJK) 10 Min Non Synch SENY (GHIJK) 10 Min Non Synch West (ABCDE) 30 Min Non Synch West (ABCDE) 30 Min SENY (GHIJK) 30 Min East (F) 30 Min SENY (GHIJK) 30 Min East (F)	7.09 7.09 6.28 6.47 6.47 6.23 6.23 6.23 6.23 9.39 1.53 1.53 0.42 0.45 0.45 0.45 0.04 0.01 0.01 0.01 8.04	5.38 5.25 5.25 5.25 5.20 5.20 5.20 5.20 5.20	5.04 5.04 4.84 4.88 4.88 4.84 4.84 4.84 8.05 0.71 0.71 0.08 0.17 0.17 0.00 0.00 0.00 0.00 7.15	6.31 6.31 5.60 5.80 5.58 5.58 5.58 5.58 7.93 1.81 1.81 0.95 0.14 0.14 0.14 0.14 0.14 0.14 0.14 0.14 0.14	4.93 4.93 4.77 4.83 4.83 4.68 4.67 4.67 4.67 6.11 0.43 0.43 0.23 0.05 0.05 0.05 0.04 0.04 0.04 0.04 5.43	4.62 4.62 4.52 4.36 4.36 4.32 4.32 4.32 7.00 0.49 0.46 0.24 0.05 0.02 0.02 0.02 0.02 0.02 0.02 6.09	6.41 6.41 5.78 6.34 6.34 5.72 5.70 5.70 5.70 8.19 2.79 2.77 1.72 1.89 1.87 1.18 0.94 0.93 0.93 7.51	7.12 7.12 6.20 7.07 7.07 6.15 6.15 6.15 8.61 7.26 6.88 4.80 6.06 5.67 3.80 3.65 3.27 3.27 10.25	5.57 5.57 5.14 5.52 5.52 5.10 5.10 5.10 7.00 0.61 0.61 0.30 0.21 0.21 0.15 0.15 0.15 5.52	5.37 5.37 4.89 5.09 5.09 4.82 4.82 4.82 4.82 8.57 0.99 0.99 0.29 0.09 0.09 0.08 0.08 0.08 0.08 6.86	4.83 4.83 4.50 4.43 4.43 4.39 4.39 4.39 7.77 1.05 1.05 0.82 0.00 0.00 0.00 0.00 0.00 0.00 7.00	4.89 4.89 4.73 4.49 4.43 4.43 4.43 13.80 1.92 1.92 1.14 0.00 0.00 0.00 0.00 0.00 0.00 0.00
Day Ahead Market 10 Min Spin SENY (GHIJK) 10 Min Spin East (F) 10 Min Spin West (ABCDE) 10 Min Non Synch SENY (GHIJK) 10 Min Non Synch East (F) 10 Min Non Synch West (ABCDE) 30 Min SENY (GHIJK) 30 Min East (F) 30 Min West (ABCDE) Regulation RTC Market 10 Min Spin SENY (GHIJK) 10 Min Spin East (F) 10 Min Spin West (ABCDE) 10 Min Non Synch SENY (GHIJK) 10 Min Non Synch SENY (GHIJK) 10 Min Non Synch West (ABCDE) 30 Min Non Synch West (ABCDE) 30 Min SENY (GHIJK) 30 Min SENY (GHIJK)	7.09 7.09 6.28 6.47 6.47 6.23 6.23 6.23 6.23 9.39 1.53 1.53 0.42 0.45 0.45 0.04 0.01 0.01	5.38 5.38 5.25 5.25 5.25 5.20 5.20 5.20 5.20 8.19 0.59 0.59 0.26 0.00 0.00 0.00 0.00	5.04 5.04 4.84 4.88 4.88 4.84 4.84 4.84 8.05 0.71 0.71 0.08 0.17 0.17 0.00 0.00 0.00	6.31 5.60 5.80 5.80 5.58 5.58 5.58 5.58 7.93 1.81 1.81 0.95 0.14 0.14 0.14 0.14 0.14 0.14	4.93 4.93 4.77 4.83 4.83 4.68 4.67 4.67 4.67 6.11 0.43 0.43 0.23 0.05 0.05 0.04 0.04 0.04	4.62 4.62 4.52 4.36 4.36 4.32 4.32 4.32 7.00 0.49 0.46 0.24 0.05 0.02 0.02 0.04 0.02 0.02	6.41 6.41 5.78 6.34 6.34 5.72 5.70 5.70 5.70 8.19 2.77 1.72 1.89 1.87 1.18 0.94 0.93 0.93	7.12 7.12 6.20 7.07 7.07 6.15 6.15 6.15 8.61 7.26 6.88 4.80 6.06 5.67 3.80 3.65 3.27 3.27	5.57 5.57 5.14 5.52 5.52 5.10 5.10 5.10 7.00 0.61 0.30 0.21 0.21 0.16 0.15 0.15	5.37 5.37 4.89 5.09 5.09 4.82 4.82 4.82 4.82 9.57 0.99 0.99 0.29 0.09 0.09 0.08 0.08	4.83 4.83 4.50 4.43 4.43 4.39 4.39 4.39 7.77 1.05 1.05 0.82 0.00 0.00 0.00 0.00 0.00	4.89 4.89 4.73 4.49 4.43 4.43 4.43 13.80 1.92 1.92 1.14 0.00 0.00 0.00 0.00 0.00 0.00 0.00
Day Ahead Market 10 Min Spin SENY (GHIJK) 10 Min Spin East (F) 10 Min Spin West (ABCDE) 10 Min Non Synch SENY (GHIJK) 10 Min Non Synch East (F) 10 Min Non Synch West (ABCDE) 30 Min SENY (GHIJK) 30 Min East (F) 30 Min West (ABCDE) Regulation RTC Market 10 Min Spin SENY (GHIJK) 10 Min Spin East (F) 10 Min Spin West (ABCDE) 10 Min Non Synch SENY (GHIJK) 10 Min Non Synch SENY (GHIJK) 10 Min Non Synch West (ABCDE) 30 Min Non Synch West (ABCDE) 30 Min SENY (GHIJK) 30 Min SENY (GHIJK) 30 Min SENY (GHIJK) Regulation NYCA Regulation Movement Real Time Market	7.09 7.09 6.28 6.47 6.47 6.23 6.23 6.23 6.23 9.39 1.53 1.53 0.42 0.45 0.45 0.04 0.01 0.01 0.01 8.04 0.23	5.38 5.38 5.25 5.25 5.25 5.20 5.20 5.20 5.20 8.19 0.59 0.26 0.00 0.00 0.00 0.00 0.00 0.00 0.00	5.04 5.04 4.84 4.88 4.88 4.84 4.84 4.84 8.05 0.71 0.71 0.08 0.17 0.17 0.00 0.00 0.00 0.00 7.15 0.20	6.31 5.60 5.80 5.58 5.58 5.58 5.58 7.93 1.81 1.81 0.95 0.14 0.14 0.14 0.14 0.14 0.14 0.14 0.14 0.14 0.14	4.93 4.93 4.77 4.83 4.83 4.68 4.67 4.67 4.67 6.11 0.43 0.43 0.23 0.05 0.05 0.04 0.04 0.04 0.04 5.43 0.25	4.62 4.62 4.52 4.36 4.36 4.32 4.32 4.32 4.32 7.00 0.49 0.46 0.24 0.05 0.02 0.02 0.02 0.02 0.02 0.02 0.02	6.41 6.41 5.78 6.34 6.34 5.72 5.70 5.70 5.70 8.19 2.77 1.72 1.89 1.87 1.18 0.94 0.93 0.93 7.51 0.23	7.12 7.12 6.20 7.07 7.07 6.15 6.15 6.15 6.15 8.61 7.26 6.88 4.80 6.06 5.67 3.80 3.65 3.27 3.27 10.25 0.24	5.57 5.57 5.14 5.52 5.52 5.10 5.10 5.10 7.00 0.61 0.30 0.21 0.21 0.16 0.15 0.15 5.52 0.24	5.37 5.37 4.89 5.09 5.09 4.82 4.82 4.82 4.82 9.57 0.99 0.99 0.29 0.09 0.09 0.08 0.08 0.08 0.08 6.86 0.26	4.83 4.83 4.50 4.43 4.43 4.39 4.39 4.39 7.77 1.05 1.05 0.82 0.00 0.00 0.00 0.00 0.00 0.00 7.00 0.24	4.89 4.89 4.73 4.49 4.43 4.43 4.43 4.43 13.80 1.92 1.92 1.14 0.00 0.00 0.00 0.00 0.00 0.00 0.00
Day Ahead Market 10 Min Spin SENY (GHIJK) 10 Min Spin East (F) 10 Min Spin West (ABCDE) 10 Min Non Synch SENY (GHIJK) 10 Min Non Synch East (F) 10 Min Non Synch West (ABCDE) 30 Min SENY (GHIJK) 30 Min East (F) 30 Min West (ABCDE) Regulation RTC Market 10 Min Spin SENY (GHIJK) 10 Min Spin West (ABCDE) 10 Min Spin West (ABCDE) 10 Min Non Synch SENY (GHIJK) 10 Min Non Synch East (F) 10 Min Non Synch West (ABCDE) 30 Min SENY (GHIJK) 30 Min East (F) 30 Min SENY (GHIJK) 30 Min East (F) 30 Min West (ABCDE) Regulation NYCA Regulation Movement Real Time Market 10 Min Spin SENY (GHIJK)	7.09 7.09 6.28 6.47 6.47 6.23 6.23 6.23 6.23 9.39 1.53 1.53 0.42 0.45 0.45 0.45 0.04 0.01 0.01 0.01 0.01 8.04 0.23	5.38 5.25 5.25 5.25 5.20 5.20 5.20 5.20 5.20	5.04 5.04 4.84 4.88 4.84 4.84 4.84 4.84 8.05 0.71 0.71 0.08 0.17 0.17 0.00 0.00 0.00 0.00 7.15 0.20	6.31 5.60 5.80 5.58 5.58 5.58 5.58 7.93 1.81 1.81 0.95 0.14 0.14 0.14 0.14 0.14 0.14 0.14 0.14	4.93 4.93 4.77 4.83 4.83 4.68 4.67 4.67 4.67 6.11 0.43 0.43 0.23 0.05 0.05 0.04 0.04 0.04 0.04 5.43 0.25	4.62 4.62 4.52 4.36 4.36 4.32 4.32 4.32 7.00 0.49 0.46 0.24 0.05 0.02 0.02 0.02 0.02 0.02 0.02 1.02	6.41 6.41 5.78 6.34 6.34 5.72 5.70 5.70 5.70 8.19 2.79 2.77 1.72 1.89 1.87 1.18 0.94 0.93 0.93 7.51 0.23	7.12 7.12 6.20 7.07 7.07 6.15 6.15 6.15 8.61 7.26 6.88 4.80 6.06 5.67 3.80 3.65 3.27 3.27 10.25 0.24	5.57 5.57 5.14 5.52 5.52 5.10 5.10 5.10 7.00 0.61 0.61 0.30 0.21 0.21 0.16 0.15 0.15 5.52 0.24	5.37 5.37 4.89 5.09 5.09 4.82 4.82 4.82 4.82 8.57 0.99 0.99 0.29 0.09 0.09 0.08 0.08 0.08 0.08 0.08 6.86 0.26	4.83 4.83 4.50 4.43 4.43 4.39 4.39 4.39 7.77 1.05 1.05 0.82 0.00 0.00 0.00 0.00 0.00 0.00 0.00	4.89 4.89 4.73 4.49 4.43 4.43 4.43 4.43 13.80 1.92 1.92 1.14 0.00 0.00 0.00 0.00 0.00 0.00 0.00
Day Ahead Market 10 Min Spin SENY (GHIJK) 10 Min Spin East (F) 10 Min Spin West (ABCDE) 10 Min Non Synch SENY (GHIJK) 10 Min Non Synch East (F) 10 Min Non Synch West (ABCDE) 30 Min SENY (GHIJK) 30 Min East (F) 30 Min West (ABCDE) Regulation RTC Market 10 Min Spin SENY (GHIJK) 10 Min Spin West (ABCDE) 10 Min Spin West (ABCDE) 10 Min Non Synch SENY (GHIJK) 10 Min Non Synch East (F) 10 Min Non Synch West (ABCDE) 30 Min SENY (GHIJK) 30 Min SENY (GHIJK) 30 Min SENY (GHIJK) 30 Min West (ABCDE) Regulation NYCA Regulation Movement Real Time Market 10 Min Spin SENY (GHIJK) 10 Min Spin SENY (GHIJK)	7.09 7.09 6.28 6.47 6.47 6.23 6.23 6.23 6.23 9.39 1.53 1.53 0.42 0.45 0.45 0.45 0.04 0.01 0.01 0.01 0.01 8.04 0.23 7.51 7.51	5.38 5.38 5.25 5.25 5.25 5.20 5.20 5.20 5.20 8.19 0.59 0.59 0.26 0.00 0.00 0.00 0.00 0.00 0.00 0.00	5.04 5.04 4.84 4.88 4.88 4.84 4.84 4.84 4.84 8.05 0.71 0.71 0.08 0.17 0.17 0.00 0.00 0.00 0.00 0.00 7.15 0.20	6.31 5.60 5.80 5.58 5.58 5.58 5.58 7.93 1.81 1.81 0.95 0.14 0.15 0.16	4.93 4.93 4.77 4.83 4.83 4.68 4.67 4.67 4.67 6.11 0.43 0.43 0.23 0.05 0.05 0.04 0.04 0.04 0.04 0.04 5.43 0.25	4.62 4.62 4.52 4.36 4.36 4.32 4.32 4.32 4.32 7.00 0.49 0.46 0.24 0.05 0.02 0.02 0.02 0.02 0.02 6.09 0.23	6.41 6.41 5.78 6.34 6.34 5.72 5.70 5.70 5.70 8.19 2.79 2.77 1.72 1.89 1.87 1.18 0.94 0.93 0.93 7.51 0.23	7.12 7.12 6.20 7.07 7.07 6.15 6.15 6.15 8.61 7.26 6.88 4.80 6.06 5.67 3.80 3.65 3.27 3.27 10.25 0.24 8.04 7.68	5.57 5.57 5.14 5.52 5.52 5.10 5.10 5.10 5.10 7.00 0.61 0.61 0.30 0.21 0.15 0.15 0.15 5.52 0.24	5.37 5.37 4.89 5.09 5.09 4.82 4.82 4.82 4.82 8.57 0.99 0.99 0.09 0.09 0.09 0.08 0.08 0.08 0.08 0.08 1.96 1.96	4.83 4.83 4.50 4.43 4.43 4.39 4.39 4.39 7.77 1.05 1.05 0.82 0.00 0.00 0.00 0.00 0.00 0.00 0.00	4.89 4.89 4.73 4.49 4.43 4.43 4.43 4.43 13.80 1.92 1.92 1.14 0.00 0.00 0.00 0.00 0.00 0.00 0.00
Day Ahead Market 10 Min Spin SENY (GHIJK) 10 Min Spin East (F) 10 Min Spin West (ABCDE) 10 Min Non Synch SENY (GHIJK) 10 Min Non Synch East (F) 10 Min Non Synch West (ABCDE) 30 Min SENY (GHIJK) 30 Min East (F) 30 Min West (ABCDE) Regulation RTC Market 10 Min Spin SENY (GHIJK) 10 Min Spin West (ABCDE) 10 Min Spin West (ABCDE) 10 Min Non Synch SENY (GHIJK) 10 Min Non Synch East (F) 10 Min Non Synch West (ABCDE) 30 Min SENY (GHIJK) 30 Min SENY (GHIJK) 30 Min East (F) 30 Min West (ABCDE) Regulation NYCA Regulation Movement Real Time Market 10 Min Spin SENY (GHIJK) 10 Min Spin SENY (GHIJK)	7.09 7.09 6.28 6.47 6.47 6.23 6.23 6.23 6.23 9.39 1.53 1.53 0.42 0.45 0.45 0.04 0.01 0.01 0.01 0.01 8.04 0.23 7.51 7.51 4.17	5.38 5.38 5.25 5.25 5.25 5.20 5.20 5.20 5.20 5.20	5.04 5.04 4.84 4.88 4.88 4.84 4.84 4.84 4.84 8.05 0.71 0.71 0.08 0.17 0.17 0.00 0.00 0.00 0.00 0.00 7.15 0.20 1.73 1.73 0.48	6.31 6.31 5.60 5.80 5.58 5.58 5.58 5.58 7.93 1.81 1.81 0.95 0.14 0.15 0.25	4.93 4.93 4.77 4.83 4.83 4.68 4.67 4.67 4.67 6.11 0.43 0.43 0.23 0.05 0.05 0.04 0.04 0.04 0.04 0.04 5.43 0.25	4.62 4.62 4.52 4.36 4.36 4.32 4.32 4.32 4.32 7.00 0.49 0.46 0.24 0.05 0.02 0.02 0.02 0.02 0.02 6.09 0.23	6.41 6.41 5.78 6.34 6.34 5.72 5.70 5.70 5.70 8.19 2.79 2.77 1.72 1.89 1.87 1.18 0.94 0.93 0.93 7.51 0.23	7.12 7.12 6.20 7.07 7.07 6.15 6.15 6.15 8.61 7.26 6.88 4.80 6.06 5.67 3.80 3.65 3.27 3.27 10.25 0.24	5.57 5.57 5.14 5.52 5.52 5.10 5.10 5.10 5.10 7.00 0.61 0.61 0.30 0.21 0.21 0.15 0.15 0.15 5.52 0.24	5.37 5.37 4.89 5.09 5.09 4.82 4.82 4.82 4.82 8.57 0.99 0.99 0.29 0.09 0.08 0.08 0.08 0.08 0.08 0.08 1.96 1.96 1.16	4.83 4.83 4.50 4.43 4.43 4.39 4.39 4.39 7.77 1.05 1.05 0.82 0.00 0.00 0.00 0.00 0.00 0.00 0.00	4.89 4.89 4.73 4.49 4.43 4.43 4.43 4.43 13.80 1.92 1.92 1.14 0.00 0.00 0.00 0.00 0.00 0.00 0.00
Day Ahead Market 10 Min Spin SENY (GHIJK) 10 Min Spin East (F) 10 Min Spin West (ABCDE) 10 Min Non Synch SENY (GHIJK) 10 Min Non Synch East (F) 10 Min Non Synch West (ABCDE) 30 Min SENY (GHIJK) 30 Min East (F) 30 Min West (ABCDE) Regulation RTC Market 10 Min Spin SENY (GHIJK) 10 Min Spin East (F) 10 Min Spin West (ABCDE) 10 Min Non Synch SENY (GHIJK) 10 Min Non Synch East (F) 10 Min Non Synch West (ABCDE) 30 Min SENY (GHIJK) 30 Min SENY (GHIJK) 30 Min East (F) 30 Min West (ABCDE) Regulation NYCA Regulation Movement Real Time Market 10 Min Spin SENY (GHIJK) 10 Min Spin East (F) 10 Min Spin SENY (GHIJK)	7.09 7.09 6.28 6.47 6.47 6.23 6.23 6.23 6.23 9.39 1.53 1.53 0.42 0.45 0.45 0.04 0.01 0.01 0.01 0.01 8.04 0.23 7.51 7.51 4.17 4.26	5.38 5.25 5.25 5.25 5.20 5.20 5.20 5.20 5.20	5.04 5.04 4.84 4.88 4.88 4.84 4.84 4.84 4.84 8.05 0.71 0.71 0.08 0.17 0.17 0.00 0.00 0.00 0.00 0.00 7.15 0.20 1.73 1.73 0.48 0.22	6.31 5.60 5.80 5.58 5.58 5.58 5.58 7.93 1.81 1.81 0.95 0.14 0.15 0.25 1.87	4.93 4.93 4.77 4.83 4.83 4.68 4.67 4.67 4.67 6.11 0.43 0.23 0.05 0.05 0.04 0.04 0.04 0.04 5.43 0.25	4.62 4.62 4.52 4.36 4.36 4.32 4.32 4.32 4.32 7.00 0.49 0.46 0.24 0.05 0.02 0.02 0.02 0.02 0.02 0.02 0.02	6.41 6.41 5.78 6.34 6.34 5.72 5.70 5.70 5.70 8.19 2.77 1.72 1.89 1.87 1.18 0.94 0.93 0.93 7.51 0.23 4.73 4.72 2.51 3.49	7.12 7.12 6.20 7.07 7.07 6.15 6.15 6.15 6.15 8.61 7.26 6.88 4.80 6.06 5.67 3.80 3.65 3.27 3.27 10.25 0.24 8.04 7.68 4.72 6.70	5.57 5.57 5.14 5.52 5.52 5.10 5.10 5.10 5.10 7.00 0.61 0.61 0.30 0.21 0.15 0.15 0.15 5.52 0.24 1.59 1.59 0.90 0.59	5.37 5.37 4.89 5.09 5.09 4.82 4.82 4.82 4.82 4.82 8.57 0.99 0.99 0.29 0.09 0.09 0.08 0.08 0.08 0.08 0.08 6.86 0.26	4.83 4.83 4.50 4.43 4.43 4.39 4.39 4.39 7.77 1.05 1.05 0.82 0.00 0.00 0.00 0.00 0.00 0.00 0.00	4.89 4.89 4.73 4.49 4.43 4.43 4.43 4.43 13.80 1.92 1.92 1.14 0.00 0.00 0.00 0.00 0.00 0.00 0.00
Day Ahead Market 10 Min Spin SENY (GHIJK) 10 Min Spin East (F) 10 Min Spin West (ABCDE) 10 Min Non Synch SENY (GHIJK) 10 Min Non Synch East (F) 10 Min Non Synch West (ABCDE) 30 Min SENY (GHIJK) 30 Min East (F) 30 Min West (ABCDE) Regulation RTC Market 10 Min Spin SENY (GHIJK) 10 Min Spin West (ABCDE) 10 Min Spin West (ABCDE) 10 Min Non Synch SENY (GHIJK) 10 Min Non Synch SENY (GHIJK) 10 Min Non Synch West (ABCDE) 30 Min Non Synch West (ABCDE) 30 Min SENY (GHIJK) 30 Min East (F) 30 Min West (ABCDE) Regulation NYCA Regulation Movement Real Time Market 10 Min Spin SENY (GHIJK) 10 Min Spin West (ABCDE) 10 Min Spin West (ABCDE) 10 Min Spin West (ABCDE)	7.09 7.09 6.28 6.47 6.47 6.23 6.23 6.23 6.23 9.39 1.53 1.53 0.42 0.45 0.45 0.45 0.04 0.01 0.01 0.01 0.01 8.04 0.23 7.51 7.51 4.17 4.26 4.26	5.38 5.38 5.25 5.25 5.25 5.20 5.20 5.20 5.20 8.19 0.59 0.59 0.26 0.00 0.00 0.00 0.00 0.00 0.00 0.00	5.04 5.04 4.84 4.88 4.88 4.84 4.84 4.84 4.84 8.05 0.71 0.71 0.08 0.17 0.17 0.00 0.00 0.00 0.00 7.15 0.20 1.73 1.73 0.48 0.22 0.22	6.31 6.31 5.60 5.80 5.58 5.58 5.58 5.58 7.93 1.81 1.81 0.95 0.14 0.15 0.16 0.16 0.17 0.17 0.25	4.93 4.93 4.77 4.83 4.83 4.68 4.67 4.67 4.67 6.11 0.43 0.43 0.23 0.05 0.05 0.04 0.04 0.04 0.04 0.04 5.43 0.25	4.62 4.62 4.52 4.36 4.36 4.32 4.32 4.32 4.32 7.00 0.49 0.46 0.24 0.05 0.02 0.02 0.02 0.02 0.02 0.02 0.02	6.41 6.41 5.78 6.34 6.34 5.72 5.70 5.70 5.70 8.19 2.77 1.72 1.89 1.87 1.18 0.94 0.93 0.93 7.51 0.23 4.73 4.72 2.51 3.49 3.48	7.12 7.12 6.20 7.07 7.07 6.15 6.15 6.15 6.15 8.61 7.26 6.88 4.80 6.06 5.67 3.80 3.65 3.27 3.27 10.25 0.24 8.04 7.68 4.72 6.70 6.34	5.57 5.57 5.14 5.52 5.52 5.10 5.10 5.10 7.00 0.61 0.30 0.21 0.21 0.15 0.15 0.15 5.52 0.24 1.59 1.59 0.90 0.59	5.37 5.37 4.89 5.09 5.09 4.82 4.82 4.82 4.82 4.82 4.82 8.57 0.99 0.99 0.09 0.09 0.09 0.08 0.08 0.08 0.08 6.86 0.26 1.96 1.16 0.18 0.18	4.83 4.83 4.50 4.43 4.43 4.39 4.39 4.39 7.77 1.05 1.05 0.82 0.00 0.00 0.00 0.00 0.00 0.00 0.00	4.89 4.89 4.73 4.49 4.43 4.43 4.43 4.43 13.80 1.92 1.92 1.14 0.00 0.00 0.00 0.00 0.00 0.00 0.00
Day Ahead Market 10 Min Spin SENY (GHIJK) 10 Min Spin West (ABCDE) 10 Min Non Synch SENY (GHIJK) 10 Min Non Synch SENY (GHIJK) 10 Min Non Synch West (ABCDE) 30 Min Non Synch West (ABCDE) 30 Min SENY (GHIJK) 30 Min East (F) 30 Min West (ABCDE) Regulation RTC Market 10 Min Spin SENY (GHIJK) 10 Min Spin West (ABCDE) 10 Min Non Synch SENY (GHIJK) 10 Min Non Synch SENY (GHIJK) 10 Min Non Synch West (ABCDE) 30 Min Non Synch West (ABCDE) 30 Min SENY (GHIJK) 30 Min East (F) 30 Min West (ABCDE) Regulation NYCA Regulation Movement Real Time Market 10 Min Spin SENY (GHIJK) 10 Min Spin SENY (GHIJK) 10 Min Spin SENY (GHIJK) 10 Min Spin West (ABCDE) 10 Min Non Synch SENY (GHIJK) 10 Min Spin West (ABCDE) 10 Min Non Synch SENY (GHIJK) 10 Min Non Synch SENY (GHIJK) 10 Min Non Synch SENY (GHIJK)	7.09 7.09 6.28 6.47 6.47 6.23 6.23 6.23 6.23 9.39 1.53 1.53 0.42 0.45 0.45 0.45 0.04 0.01 0.01 0.01 0.01 8.04 0.23 7.51 7.51 4.17 4.26 4.26 1.89	5.38 5.38 5.25 5.25 5.25 5.20 5.20 5.20 5.20 5.20 8.19 0.59 0.26 0.00 0.00 0.00 0.00 0.00 0.00 0.00 1.12 1.12 1.12 0.58 0.00 0.00 0.00 0.00	5.04 5.04 4.84 4.88 4.84 4.84 4.84 4.84 8.05 0.71 0.71 0.08 0.17 0.17 0.00 0.00 0.00 0.00 7.15 0.20 1.73 1.73 0.48 0.22 0.22 0.00	6.31 5.60 5.80 5.58 5.58 5.58 5.58 7.93 1.81 1.81 0.95 0.14 0.15 0.15 0.16 0.16 0.17 0.17 0.25	4.93 4.93 4.77 4.83 4.83 4.68 4.67 4.67 4.67 6.11 0.43 0.43 0.23 0.05 0.05 0.04 0.04 0.04 0.04 0.04 5.43 0.25 1.19 1.19 0.79 0.06 0.06 0.06 0.03	4.62 4.62 4.52 4.36 4.36 4.32 4.32 4.32 4.32 7.00 0.49 0.46 0.24 0.05 0.02 0.02 0.02 0.02 0.02 0.02 6.09 0.23	6.41 6.41 5.78 6.34 6.34 5.72 5.70 5.70 5.70 8.19 2.79 2.77 1.72 1.89 1.87 1.18 0.94 0.93 0.93 7.51 0.23 4.73 4.72 2.51 3.49 3.48 1.65	7.12 7.12 6.20 7.07 7.07 6.15 6.15 6.15 6.15 8.61 7.26 6.88 4.80 6.06 5.67 3.80 3.65 3.27 3.27 10.25 0.24 8.04 7.68 4.72 6.70 6.34 3.56	5.57 5.57 5.14 5.52 5.52 5.10 5.10 5.10 5.10 7.00 0.61 0.61 0.30 0.21 0.21 0.16 0.15 0.15 5.52 0.24 1.59 0.90 0.59 0.59 0.21	5.37 5.37 4.89 5.09 5.09 4.82 4.82 4.82 4.82 8.57 0.99 0.99 0.09 0.09 0.08 0.08 0.08 0.08	4.83 4.83 4.50 4.43 4.43 4.39 4.39 4.39 7.77 1.05 1.05 0.82 0.00 0.00 0.00 0.00 0.00 0.00 0.00	4.89 4.89 4.73 4.49 4.43 4.43 4.43 4.43 13.80 1.92 1.92 1.14 0.00 0.00 0.00 0.00 0.00 0.00 0.00
Day Ahead Market 10 Min Spin SENY (GHIJK) 10 Min Spin East (F) 10 Min Spin West (ABCDE) 10 Min Non Synch SENY (GHIJK) 10 Min Non Synch East (F) 10 Min Non Synch West (ABCDE) 30 Min SENY (GHIJK) 30 Min East (F) 30 Min West (ABCDE) Regulation RTC Market 10 Min Spin SENY (GHIJK) 10 Min Spin West (ABCDE) 10 Min Spin West (ABCDE) 10 Min Non Synch SENY (GHIJK) 10 Min Non Synch SENY (GHIJK) 10 Min Non Synch West (ABCDE) 30 Min Non Synch West (ABCDE) 30 Min SENY (GHIJK) 30 Min East (F) 30 Min West (ABCDE) Regulation NYCA Regulation Movement Real Time Market 10 Min Spin SENY (GHIJK) 10 Min Spin West (ABCDE) 10 Min Spin West (ABCDE) 10 Min Spin West (ABCDE)	7.09 7.09 6.28 6.47 6.47 6.23 6.23 6.23 6.23 9.39 1.53 1.53 0.42 0.45 0.45 0.45 0.04 0.01 0.01 0.01 0.01 8.04 0.23 7.51 7.51 4.17 4.26 4.26	5.38 5.38 5.25 5.25 5.25 5.20 5.20 5.20 5.20 8.19 0.59 0.59 0.26 0.00 0.00 0.00 0.00 0.00 0.00 0.00	5.04 5.04 4.84 4.88 4.88 4.84 4.84 4.84 4.84 8.05 0.71 0.71 0.08 0.17 0.17 0.00 0.00 0.00 0.00 7.15 0.20 1.73 1.73 0.48 0.22 0.22	6.31 6.31 5.60 5.80 5.58 5.58 5.58 5.58 7.93 1.81 1.81 0.95 0.14 0.15 0.16 0.16 0.17 0.17 0.25	4.93 4.93 4.77 4.83 4.83 4.68 4.67 4.67 4.67 6.11 0.43 0.43 0.23 0.05 0.05 0.04 0.04 0.04 0.04 0.04 5.43 0.25	4.62 4.62 4.52 4.36 4.36 4.32 4.32 4.32 4.32 7.00 0.49 0.46 0.24 0.05 0.02 0.02 0.02 0.02 0.02 0.02 0.02	6.41 6.41 5.78 6.34 6.34 5.72 5.70 5.70 5.70 8.19 2.77 1.72 1.89 1.87 1.18 0.94 0.93 0.93 7.51 0.23 4.73 4.72 2.51 3.49 3.48	7.12 7.12 6.20 7.07 7.07 6.15 6.15 6.15 6.15 8.61 7.26 6.88 4.80 6.06 5.67 3.80 3.65 3.27 3.27 10.25 0.24 8.04 7.68 4.72 6.70 6.34	5.57 5.57 5.14 5.52 5.52 5.10 5.10 5.10 7.00 0.61 0.30 0.21 0.21 0.15 0.15 0.15 5.52 0.24 1.59 1.59 0.90 0.59	5.37 5.37 4.89 5.09 5.09 4.82 4.82 4.82 4.82 4.82 4.82 8.57 0.99 0.99 0.09 0.09 0.09 0.08 0.08 0.08 0.08 6.86 0.26 1.96 1.16 0.18 0.18	4.83 4.83 4.50 4.43 4.43 4.39 4.39 4.39 7.77 1.05 1.05 0.82 0.00 0.00 0.00 0.00 0.00 0.00 0.00	4.89 4.89 4.73 4.49 4.43 4.43 4.43 4.43 13.80 1.92 1.92 1.14 0.00 0.00 0.00 0.00 0.00 0.00 0.00
Day Ahead Market 10 Min Spin SENY (GHIJK) 10 Min Spin West (ABCDE) 10 Min Non Synch SENY (GHIJK) 10 Min Non Synch SENY (GHIJK) 10 Min Non Synch East (F) 10 Min Non Synch West (ABCDE) 30 Min SENY (GHIJK) 30 Min East (F) 30 Min West (ABCDE) Regulation RTC Market 10 Min Spin SENY (GHIJK) 10 Min Spin West (ABCDE) 10 Min Non Synch SENY (GHIJK) 10 Min Non Synch SENY (GHIJK) 10 Min Non Synch West (ABCDE) 30 Min SENY (GHIJK) 30 Min East (F) 30 Min SENY (GHIJK) 30 Min East (F) 30 Min West (ABCDE) Regulation NYCA Regulation Movement Real Time Market 10 Min Spin SENY (GHIJK) 10 Min Spin SENY (GHIJK) 10 Min Spin SENY (GHIJK) 10 Min Spin West (ABCDE) 10 Min Non Synch SENY (GHIJK) 10 Min Non Synch SENY (GHIJK) 10 Min Non Synch SENY (GHIJK) 10 Min Non Synch West (ABCDE) 30 Min SENY (GHIJK)	7.09 7.09 6.28 6.47 6.47 6.23 6.23 6.23 6.23 6.23 9.39 1.53 1.53 0.42 0.45 0.45 0.04 0.01 0.01 0.01 0.01 8.04 0.23 7.51 7.51 4.17 4.26 4.26 1.89 0.06	5.38 5.38 5.25 5.25 5.25 5.20 5.20 5.20 5.20 5.20	5.04 5.04 4.84 4.88 4.88 4.84 4.84 4.84 4.84 8.05 0.71 0.71 0.08 0.17 0.17 0.00 0.00 0.00 0.00 0.00 7.15 0.20 1.73 1.73 0.48 0.22 0.02 0.00 0.00	6.31 6.31 5.60 5.80 5.58 5.58 5.58 5.58 7.93 1.81 1.81 0.95 0.14 0.15 0.25	4.93 4.93 4.77 4.83 4.83 4.68 4.67 4.67 4.67 6.11 0.43 0.43 0.23 0.05 0.05 0.04 0.04 0.04 0.04 0.04 5.43 0.25 1.19 1.19 0.79 0.06 0.03 0.03	4.62 4.62 4.52 4.36 4.36 4.32 4.32 4.32 4.32 7.00 0.49 0.46 0.24 0.05 0.02 0.02 0.02 0.02 0.02 6.09 0.23 1.43 1.40 1.00 0.15 0.11 0.04 0.07	6.41 6.41 5.78 6.34 6.34 5.72 5.70 5.70 5.70 8.19 2.79 2.77 1.72 1.89 1.87 1.18 0.94 0.93 0.93 7.51 0.23 4.73 4.72 2.51 3.49 3.48 1.65 0.98	7.12 7.12 6.20 7.07 7.07 6.15 6.15 6.15 6.15 8.61 7.26 6.88 4.80 6.06 5.67 3.80 3.65 3.27 3.27 10.25 0.24 8.04 7.68 4.72 6.70 6.34 3.56 3.48	5.57 5.57 5.14 5.52 5.52 5.10 5.10 5.10 5.10 7.00 0.61 0.61 0.30 0.21 0.15 0.15 0.15 0.15 5.52 0.24 1.59 1.59 0.90 0.59 0.21 0.21	5.37 5.37 4.89 5.09 5.09 4.82 4.82 4.82 4.82 4.82 8.57 0.99 0.99 0.09 0.09 0.09 0.08 0.08 0.08 0.08 0.08 0.08 1.96 1.16 0.18 0.11 0.11	4.83 4.83 4.50 4.43 4.43 4.39 4.39 4.39 7.77 1.05 1.05 0.82 0.00 0.00 0.00 0.00 0.00 0.00 0.00	4.89 4.89 4.73 4.49 4.43 4.43 4.43 4.43 13.80 1.92 1.92 1.14 0.00 0.00 0.00 0.00 0.00 0.00 0.00
Day Ahead Market 10 Min Spin SENY (GHIJK) 10 Min Spin East (F) 10 Min Spin West (ABCDE) 10 Min Non Synch SENY (GHIJK) 10 Min Non Synch East (F) 10 Min Non Synch West (ABCDE) 30 Min SENY (GHIJK) 30 Min East (F) 30 Min West (ABCDE) Regulation RTC Market 10 Min Spin SENY (GHIJK) 10 Min Spin SENY (GHIJK) 10 Min Spin West (ABCDE) 10 Min Non Synch SENY (GHIJK) 10 Min Non Synch SENY (GHIJK) 10 Min Non Synch West (ABCDE) 30 Min SENY (GHIJK) 30 Min East (F) 30 Min West (ABCDE) Regulation NYCA Regulation Movement Real Time Market 10 Min Spin SENY (GHIJK) 10 Min Spin East (F) 10 Min Spin West (ABCDE) 10 Min Spin West (ABCDE) 10 Min Spin West (ABCDE) 10 Min Non Synch SENY (GHIJK) 10 Min Spin West (ABCDE) 10 Min Non Synch SENY (GHIJK) 10 Min Non Synch SENY (GHIJK) 10 Min Non Synch West (ABCDE) 30 Min SENY (GHIJK) 30 Min SENY (GHIJK) 30 Min SENY (GHIJK) 30 Min SENY (GHIJK)	7.09 7.09 6.28 6.47 6.47 6.23 6.23 6.23 6.23 9.39 1.53 1.53 0.42 0.45 0.45 0.04 0.01 0.01 0.01 0.01 0.01 8.04 0.23 7.51 7.51 4.17 4.26 4.26 1.89 0.06 0.06 0.06 10.66	5.38 5.38 5.25 5.25 5.25 5.20 5.20 5.20 5.20 5.20	5.04 5.04 4.84 4.88 4.84 4.84 4.84 4.84 8.05 0.71 0.71 0.08 0.17 0.17 0.00 0.00 0.00 0.00 7.15 0.20 1.73 1.73 0.48 0.22 0.22 0.00 0.00 0.00 0.00 0.00 7.15	6.31 6.31 5.60 5.80 5.58 5.58 5.58 5.58 7.93 1.81 1.81 0.95 0.14 0.14 0.14 0.14 0.14 0.14 0.14 0.14 0.14 0.14 0.14 0.15 0.16 0.16 0.17 0.25 4.34 4.35 6.02	4.93 4.93 4.77 4.83 4.83 4.68 4.67 4.67 4.67 6.11 0.43 0.43 0.23 0.05 0.05 0.04 0.04 0.04 0.04 0.04 5.43 0.25 1.19 1.19 0.79 0.06 0.06 0.03 0.03 0.03 0.03 0.03 0.03	4.62 4.62 4.52 4.36 4.36 4.32 4.32 4.32 4.32 7.00 0.49 0.46 0.24 0.05 0.02 0.02 0.02 0.02 0.02 0.02 6.09 0.23 1.43 1.40 1.00 0.15 0.11 0.04 0.07 0.04 0.04 0.04 0.04 0.04	6.41 6.41 5.78 6.34 6.34 5.72 5.70 5.70 5.70 8.19 2.79 2.77 1.72 1.89 1.87 1.18 0.94 0.93 0.93 7.51 0.23 4.73 4.72 2.51 3.49 3.48 1.65 0.98 0.97 0.97 8.37	7.12 7.12 6.20 7.07 7.07 6.15 6.15 6.15 6.15 6.15 8.61 7.26 6.88 4.80 6.06 5.67 3.80 3.65 3.27 3.27 10.25 0.24 8.04 7.68 4.72 6.70 6.34 3.56 3.48 3.12 3.12 10.31	5.57 5.57 5.14 5.52 5.52 5.10 5.10 5.10 5.10 7.00 0.61 0.61 0.30 0.21 0.15 0.15 0.15 5.52 0.24 1.59 1.59 0.59 0.59 0.21 0.21 0.21 0.21 0.21 0.21 0.21 0.21	5.37 5.37 4.89 5.09 5.09 4.82 4.82 4.82 4.82 8.57 0.99 0.99 0.09 0.09 0.08 0.08 0.08 0.08	4.83 4.83 4.50 4.43 4.43 4.43 4.39 4.39 4.39 7.77 1.05 1.05 0.82 0.00 0.00 0.00 0.00 0.00 0.00 0.00	4.89 4.89 4.73 4.49 4.43 4.43 4.43 4.43 13.80 1.92 1.92 1.14 0.00 0.00 0.00 0.00 0.00 0.00 0.00
Day Ahead Market 10 Min Spin SENY (GHIJK) 10 Min Spin East (F) 10 Min Spin West (ABCDE) 10 Min Non Synch SENY (GHIJK) 10 Min Non Synch East (F) 10 Min Non Synch West (ABCDE) 30 Min SENY (GHIJK) 30 Min East (F) 30 Min West (ABCDE) Regulation RTC Market 10 Min Spin SENY (GHIJK) 10 Min Spin SENY (GHIJK) 10 Min Spin West (ABCDE) 10 Min Non Synch SENY (GHIJK) 10 Min Non Synch SENY (GHIJK) 10 Min Non Synch West (ABCDE) 30 Min SENY (GHIJK) 30 Min East (F) 30 Min West (ABCDE) Regulation NYCA Regulation Movement Real Time Market 10 Min Spin SENY (GHIJK) 10 Min Spin East (F) 10 Min Spin East (F) 10 Min Spin West (ABCDE) 10 Min Non Synch SENY (GHIJK) 10 Min Spin East (F) 10 Min Non Synch SENY (GHIJK) 10 Min Non Synch SENY (GHIJK) 10 Min Non Synch West (ABCDE) 30 Min SENY (GHIJK) 30 Min East (F) 30 Min SENY (GHIJK) 30 Min East (F) 30 Min SENY (GHIJK)	7.09 7.09 6.28 6.47 6.47 6.23 6.23 6.23 6.23 9.39 1.53 1.53 0.42 0.45 0.04 0.01 0.01 0.01 0.01 0.01 8.04 0.23 7.51 7.51 4.17 4.26 4.26 1.89 0.06 0.06 0.06	5.38 5.38 5.25 5.25 5.25 5.20 5.20 5.20 5.20 5.20	5.04 5.04 4.84 4.88 4.88 4.84 4.84 4.84 4.84 8.05 0.71 0.71 0.08 0.17 0.17 0.00 0.00 0.00 0.00 7.15 0.20 1.73 1.73 0.48 0.22 0.22 0.00 0.00 0.00 0.00 0.00	6.31 6.31 5.60 5.80 5.58 5.58 5.58 5.58 7.93 1.81 1.81 0.95 0.14 0.14 0.14 0.14 0.14 0.14 0.14 0.14 0.14 0.14 0.14 0.14 0.15 0.16 0.16 0.17 0.25 4.34 4.35 6.25	4.93 4.93 4.77 4.83 4.83 4.68 4.67 4.67 4.67 6.11 0.43 0.43 0.23 0.05 0.05 0.04 0.04 0.04 0.04 5.43 0.25 1.19 1.19 0.79 0.06 0.06 0.03 0.03 0.03 0.03	4.62 4.62 4.52 4.36 4.36 4.32 4.32 4.32 4.32 7.00 0.49 0.46 0.24 0.05 0.02 0.02 0.02 0.02 0.02 0.02 1.43 1.40 1.00 0.15 0.11 0.04 0.07 0.04 0.04	6.41 6.41 5.78 6.34 6.34 5.72 5.70 5.70 5.70 8.19 2.77 1.72 1.89 1.87 1.18 0.94 0.93 0.93 7.51 0.23 4.73 4.72 2.51 3.49 3.48 1.65 0.98 0.97 0.97	7.12 7.12 6.20 7.07 7.07 6.15 6.15 6.15 6.15 8.61 7.26 6.88 4.80 6.06 5.67 3.80 3.65 3.27 3.27 10.25 0.24 8.04 7.68 4.72 6.70 6.34 3.56 3.48 3.12 3.12	5.57 5.57 5.14 5.52 5.52 5.10 5.10 5.10 5.10 7.00 0.61 0.30 0.21 0.15 0.15 0.15 5.52 0.24 1.59 1.59 0.90 0.59 0.21 0.21 0.21 0.21 0.21 0.21	5.37 5.37 4.89 5.09 5.09 4.82 4.82 4.82 4.82 4.82 8.57 0.99 0.99 0.09 0.09 0.08 0.08 0.08 0.08 0.08 1.96 1.96 1.16 0.18 0.11 0.11 0.11	4.83 4.83 4.50 4.43 4.43 4.43 4.39 4.39 4.39 7.77 1.05 1.05 0.82 0.00 0.00 0.00 0.00 0.00 0.00 0.00	4.89 4.89 4.73 4.49 4.43 4.43 4.43 4.43 13.80 1.92 1.92 1.14 0.00 0.00 0.00 0.00 0.00 0.00 0.00



Jan

Feb

Mar

15%

10%

5%

0%

Jun

Aug

Jul

Sep

Real Time % of unit hours mitigated - 2017

-- Real Time % of unit hours mitigated - 2016

Oct

Nov

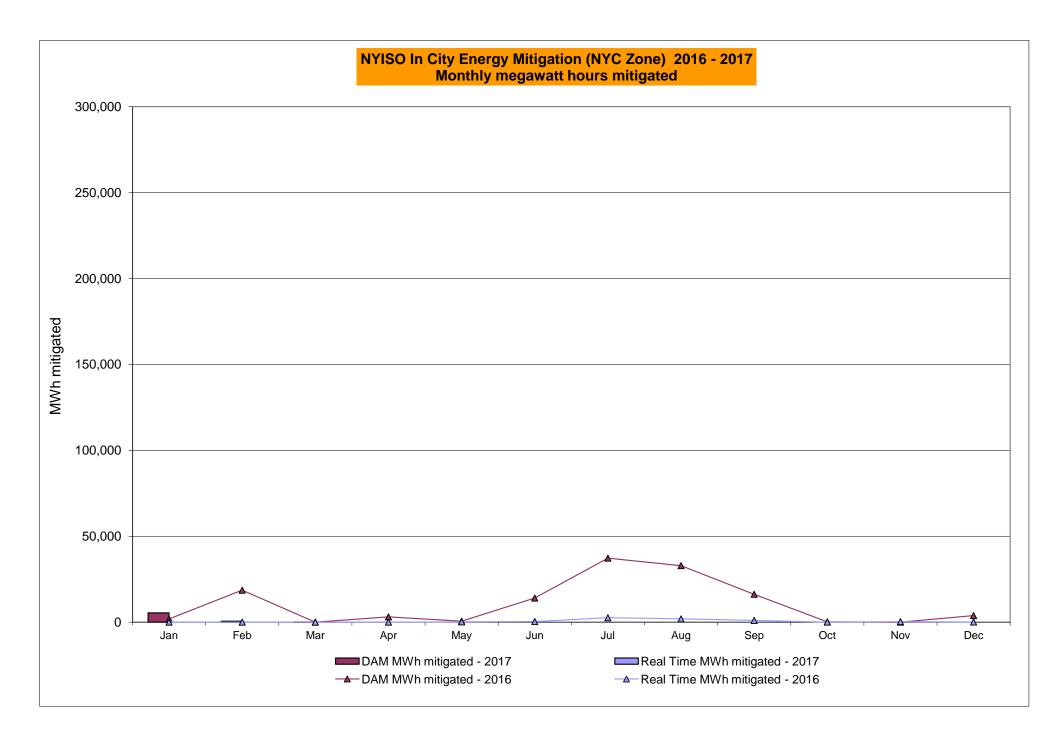
Dec

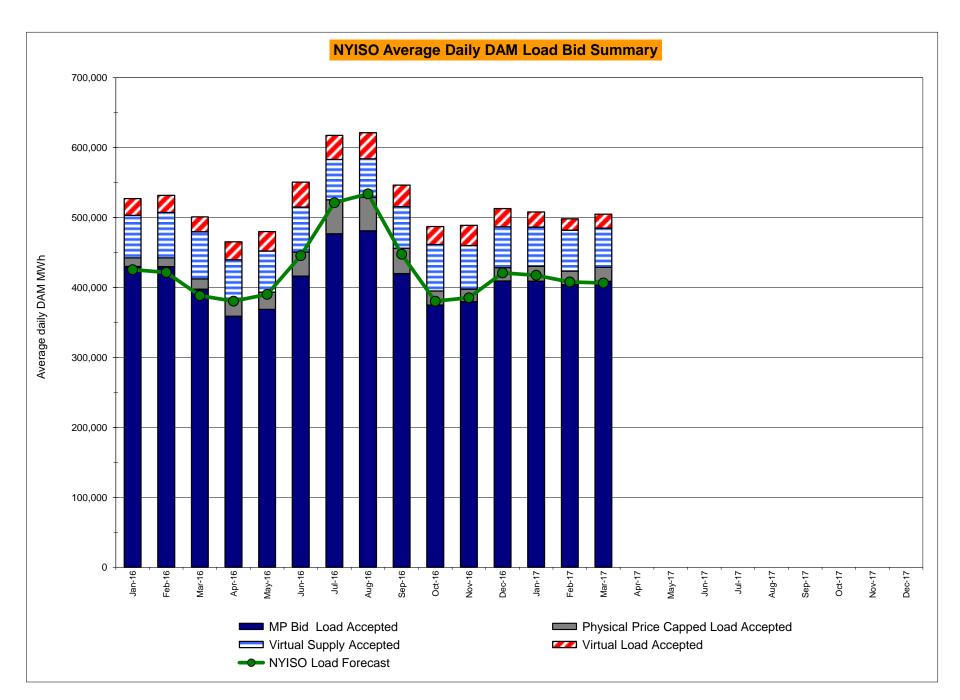
May

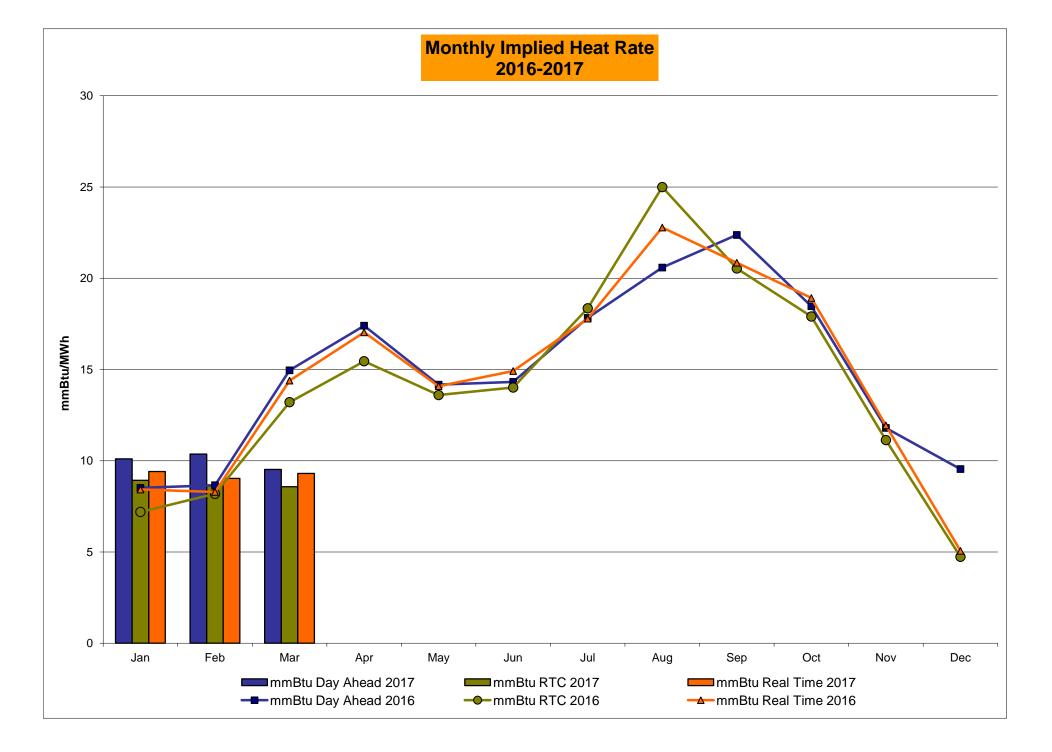
Apr

DAM % of unit hours mitigated - 2017

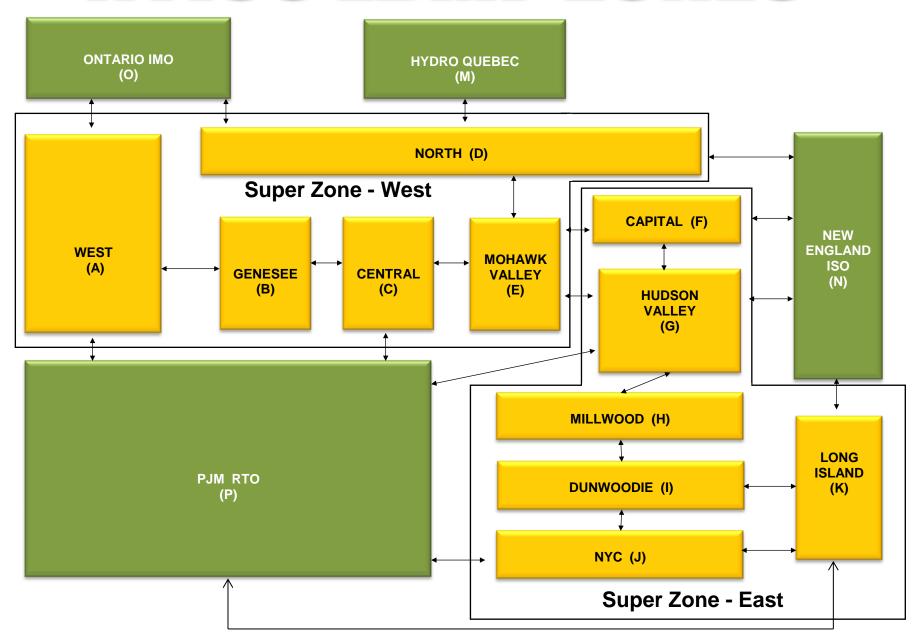
→ DAM % of unit hours mitigated - 2016







NYISO LBMP ZONES



Billing Codes for Chart C

Chart - C Category Name	Billing Code	Billing Category Name
Bid Production Cost Guarantee Balancing	81203	Balancing NYISO Bid Production Cost Guarantee - Internal Units
Bid Production Cost Guarantee Balancing	81204	Balancing NYISO Bid Production Cost Guarantee - External Units
Bid Production Cost Guarantee Balancing	81205	Balancing NYISO Bid Production Cost Guarantee Expenditure due to Curtailed Imports
Bid Production Cost Guarantee Balancing	81208	Balancing NYISO Bid Production Cost Guarantee - Internal Units
Bid Production Cost Guarantee Balancing	81209	Balancing NYISO Bid Production Cost Guarantee - External Units
Bid Production Cost Guarantee Balancing	81213	Balancing NYISO Bid Production Cost Guarantee Expenditure due to Curtailed Imports
Bid Production Cost Guarantee DAM	81201	DAM NYISO Bid Production Cost Guarantee - Internal Units
Bid Production Cost Guarantee DAM	84001	EDRP/SCR Demand Response - Local
Bid Production Cost Guarantee DAM	84101	EDRP/SCR Demand Response - NYISO Wide
Bid Production Cost Guarantee DAM	81401	DAM Price Responsive Load Program
Bid Production Cost Guarantee DAM	81202	DAM NYISO Bid Production Cost Guarantee - External Units
Bid Production Cost Guarantee DAM	81206	DAM NYISO Bid Production Cost Guarantee - Internal Units
Bid Production Cost Guarantee DAM	81207	DAM NYISO Bid Production Cost Guarantee - External Units
Bid Production Cost Guarantee DAM Virtual	81501	DAM Virtual Bid Production Cost Guarantee
DAM Contract Balancing	81315	DAM Contract Balancing
DAM Contract Balancing	81317	DAM Contract Balancing
Local Reliability Balancing	81002	Balancing Local Reliability Bid Production Cost Guarantee
Local Reliability Balancing	83901	Margin Restoration (MOB) Revenue
Local Reliability DAM	81001	DAM Local Reliability Bid Production Cost Guarantee
NYISO Cost of Operations	80901	NYISO Cost Of Operations
NYISO Cost of Operations	80902	NYISO Cost Of Operations
NYISO Cost of Operations	83501	NYISO Cost Of Operations
NYISO Cost of Operations	83502	NYISO Cost Of Operations
Residuals Balancing	81302	Balancing Market Energy Residual
Residuals Balancing	81304	Balancing Market Loss Residual
Residuals Balancing	81305	Balancing Market Congestion Balancing
Residuals Balancing	81306	Emergency Energy Purchases
Residuals Balancing	81307	Emergency Energy Sales
Residuals Balancing	81309	Balancing Market Energy Residual
Residuals Balancing	81311	Balancing Market Loss Residual
Residuals Balancing	81312	Balancing Market Congestion Balancing
Residuals Balancing	81313	Emergency Energy Purchases
Residuals Balancing	81314	Emergency Energy Sales
Residuals DAM	81301	Day Ahead Market Energy Residual
Residuals DAM	81303	Day Ahead Market Loss Residual
Residuals DAM	81308	Day Ahead Market Energy Residual
Residuals DAM	81310	Day Ahead Market Loss Residual

The Mission of the New York Independent System Operator, in collaboration with its stakeholders, is to serve the public interest and provide benefits to consumers by:

- Maintaining and enhancing regional reliability
- Operating open, fair and competitive wholesale electricity markets
- Planning the power system for the future
- Providing factual information to policy makers, stakeholders and investors in the power system



www.nyiso.com

